COVID-19: summary of persons monitored, persons tested, and cases

Data through Sep 21, 2020 verified as of Sep 22, 2020 at 09:25 AM

Data in this report are provisional and subject to change.

Monitored persons: people the Florida Department of Health was notified of for possible monitoring because they are a contact of a case, traveled from China, or were identified by the Centers for Disease Control and Prevention (CDC) as a part of a airline/ship contact investigation

Total reports	250,254
Total persons of high, medium, or unknown risk	246,601
High/medium/unknown risk still being monitored	19,381

Persons tested: includes PCR and antigen test results received by the Department of Health from the state public health laboratory (BPHL), as well as commercial and hospital laboratories

	Florida residents	Non-Florida residents
Total tested	5,118,720	20,752
Positive	679,776	8,133
Negative	4,431,855	12,578
Inconclusive	7,089	41

Cases: people with positive PCR or antigen test re	sult			
Total coops	607.000			
Total cases Florida residents	687,909			
	679,776			
Non-Florida residents	8,133			
Type of testing	070 770			
Florida residents	679,776			
Positive by BPHL/CDC	24,236			
Positive by commercial/hospital lab	655,540			
PCR positive	665,194			
Antigen positive	14,582			
Non-Florida residents	8,133			
Positive by BPHL/CDC	250			
Positive by commercial/hospital lab	7,883			
PCR positive	7,738			
Antigen positive	395			
Characteristics				
Florida residents hospitalized	42,771			
Florida resident deaths	13,416			
Non-Florida resident deaths	163			
Hospitalized counts include anyone who was hospitalized during their illness. It does not reflect the number of peop hospitalized.				
More information on deaths identified through death certificate data is available on the National Center for Health Statistics website at www.cdc.gov/nchs/nvss/vsrr/COVID19/index.htm.				
Risk factors for Florida residents				
Traveled	5,495			
Contact with a known case	243,548			
Traveled and contact with a known case	5,774			
Neither	424,959			

Risk factors for Florida residents	
Traveled	5,495
Contact with a known case	243,548
Traveled and contact with a known case	5,774
Neither	424,959
No travel and no contact	84,388
Travel is unknown	245,344
Contact is unknown	170,589
Contact is pending	151,850

Travel can be unknown and contact can be unknown or pending for the same case, these numbers will sum to more than the "neither" total.

COVID-19: cases and laboratory testing over time

Data through Sep 21, 2020 verified as of Sep 22, 2020 at 09:25 AM

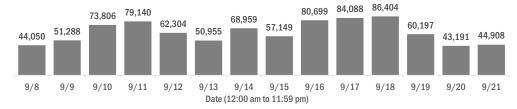
Data in this report are provisional and subject to change.



Laboratory testing for Florida residents over the past 2 weeks

Number of Florida residents tested per day

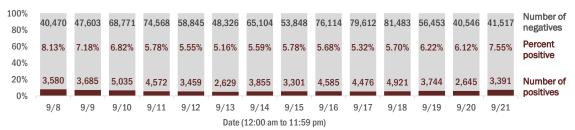
These counts include the number of people for whom the Department received PCR or antigen laboratory results by day. People tested on multiple days will be included for each day a new result was received. A person is only counted once for each day they are tested, regardless of whether multiple specimens are tested or multiple results are received.



Number and percent of Florida residents with positive test results

The percent of positive results ranged from 5.16% to 8.13% over the past 2 weeks and was 7.55% yesterday.

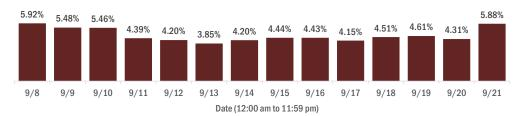
These counts include the number of people for whom the Department received PCR or antigen laboratory results by day. People tested on multiple days will be included for each day a new result was received. A person is only counted once for each day they are tested, regardless of whether multiple specimens are tested or multiple results are received. If a person has a positive specimen and a negative specimen in the same day, only the positive result is counted.



Percent positivity for new cases in Florida residents

The percent of positive results ranged from 3.85% to 5.92% over the past 2 weeks and was 5.88% yesterday.

This percent is the number of people who test PCR- or antigen-positive for the first time divided by all the people tested that day, excluding people who have previously tested positive.



Data through Sep 21, 2020 verified as of Sep 22, 2020 at 09:25 AM

Data in this report are provisional and subject to change.

Age group	Cases		Hospitaliza	tions	Deat	hs
0-4 years	11,628	2%	272	1%	0	0%
5-14 years	28,603	4%	247	1%	4	0%
15-24 years	107,155	16%	1,100	3%	31	0%
25-34 years	125,285	18%	2,395	6%	88	1%
35-44 years	109,427	16%	3,631	8%	235	2%
45-54 years	107,462	16%	5,404	13%	545	4%
55-64 years	88,413	13%	7,516	18%	1,455	11%
65-74 years	52,029	8%	8,442	20%	2,829	21%
75-84 years	30,205	4%	7,936	19%	3,887	29%
85+ years	17,729	3%	5,817	14%	4,342	32%
Unknown	1,840	0%	11	0%	0	0%
Total	679,776		42,771		13,416	

Gender	Cases	
Female	349,447	51%
Male	326,272	48%
Unknown	4,057	1%
Total	679,776	

Ethnicity	Cases		Hospitaliza	tions	Deaths	;
Hispanic	197,365	29%	12,559	29%	3,390	25%
Non-Hispanic	275,712	41%	27,556	64%	8,713	65%
Unknown	206,699	30%	2,656	6%	1,313	10%
Total	679,776		42,771		13,416	

Race and ethnicity	Cases		Hospitalizat	tions	Deaths	
White	302,728	45%	25,719	60%	9,028	67%
Hispanic	129,577	19%	8,808	21%	2,626	20%
Non-Hispanic	150,434	22%	15,966	37%	5,875	44%
Unknown	22,717	3%	945	2%	527	4%
Black	105,963	16%	10,196	24%	2,562	19%
Hispanic	4,916	1%	440	1%	94	1%
Non-Hispanic	91,438	13%	9,439	22%	2,354	18%
Unknown	9,609	1%	317	1%	114	1%
Other race	91,206	13%	5,258	12%	1,102	8%
Hispanic	46,344	7%	2,958	7%	541	4%
Non-Hispanic	28,859	4%	2,013	5%	439	3%
Unknown	16,003	2%	287	1%	122	1%
Unknown race	179,879	26%	1,598	4%	724	5%
Hispanic	16,528	2%	353	1%	129	1%
Non-Hispanic	4,981	1%	138	0%	45	0%
Unknown	158,370	23%	1,107	3%	550	4%
Total	679,776		42,771		13,416	

Hospitalization counts include anyone who was hospitalized at some point during their illness. It does not reflect the number of people currently hospitalized. Other race includes any person with a race of American Indian/Alaskan native, Asian, native Hawaiian/Pacific Islander, or other.

COVID-19: deaths in Florida residents and staff of long-term care facilities

Data through Sep 21, 2020 verified as of Sep 22, 2020 at 09:25 AM

Data in this report are provisional and subject to change.

For current cases in residents or staff of long-term care facilities, please visit: https://floridahealthcovid19.gov/

		5	omicioo, prodoc mo.	acepo., ,oaa	a
County	Deaths		County	Deaths	
Dade	778	14%	Jackson	60	1%
Palm Beach	558	10%	Indian River	57	1%
Pinellas	509	9%	Hernando	54	1%
Broward	390	7%	Clay	51	1%
Hillsborough	288	5%	Okaloosa	51	1%
Polk	274	5%	Suwannee	47	1%
Lee	245	4%	Osceola	44	1%
Brevard	169	3%	Citrus	31	1%
Duval	154	3%	St. Johns	31	1%
Sarasota	145	3%	Highlands	28	1%
St. Lucie	139	3%	Bay	26	0%
Seminole	132	2%	Sumter	22	0%
Manatee	126	2%	Leon	21	0%
Marion	122	2%	Hendry	19	0%
Volusia	117	2%	Nassau	19	0%
Orange	115	2%	Alachua	18	0%
Escambia	102	2%	Columbia	16	0%
Pasco	97	2%	Santa Rosa	16	0%
Collier	92	2%	Walton	13	0%
Lake	84	2%	Putnam	12	0%
Martin	80	1%	Washington	12	0%
Charlotte	62	1%	Okeechobee	11	0%

gov/		
County	Deaths	
Madison	10	0%
Gadsden	8	0%
Gilchrist	8	0%
Lafayette	7	0%
Calhoun	6	0%
Jefferson	5	0%
Baker	3	0%
Flagler	3	0%
Taylor	3	0%
Bradford	2	0%
Hardee	2	0%
Holmes	2	0%
Levy	2	0%
Monroe	2	0%
Desoto	1	0%
Dixie	1	0%
Gulf	1	0%
Total	5,503	

Note: cases are summarized by the county of usual residence. Residents and staff may be cases associated with facilities that are n ot in their county of usual residence, resulting in cases being included below for counties that do not have facilities with known cases.

COVID-19: cases in Florida residents who have died

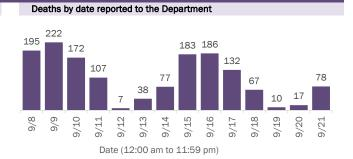
Data through Sep 21, 2020 verified as of Sep 22, 2020 at 09:25 AM

Data in this report are provisional and subject to change.

Demographics for all identified COVID-19 deaths: 13,416

Median age: 70 years

Deaths by date of death 48 35 48 34 28 19 23 35 24 23 19 15 7 11 12 8 6 6 6 6 Date (12:00 am to 11:59 pm)

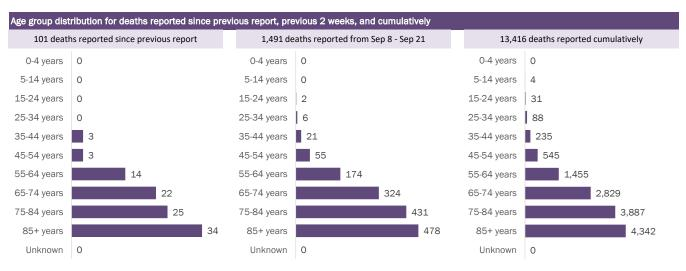


Median age: 79	years			
Age group	Deaths	Cases	Case fatality rate	Mortality rate per 100,000 population
0-4 years	0	11,628	0.0%	0.0
5-14 years	4	28,603	0.0%	0.2
15-24 years	31	107,155	0.0%	1.2
25-34 years	88	125,285	0.1%	3.1
35-44 years	235	109,427	0.2%	9.0
45-54 years	545	107,462	0.5%	19.6
55-64 years	1,455	88,413	1.6%	50.3
65-74 years	2,829	52,029	5.4%	116.6
75-84 years	3,887	30,205	12.9%	276.8
85+ years	4,342	17,729	24.5%	751.8
Unknown	0	1,840	0.0%	
Total	13,416	679,776	2.0%	62.1

Race	Deaths	Cases	Case fatality rate	Mortality rate per 100,000 population
White	9,028	302,728	3.0%	54.1
Black	2,562	105,963	2.4%	70.0
Other	1,102	91,206	1.2%	88.6
Unknown	724	179,879	0.4%	
Total	13,416	679,776	2.0%	62.1

Gender	Deaths	Cases	Case fatality rate	Mortality rate per 100,000 population
Female	5,966	349,447	1.7%	54.0
Male	7,445	326,272	2.3%	70.5
Unknown	5	4,057	0.1%	
Total	13,416	679,776	2.0%	62.1

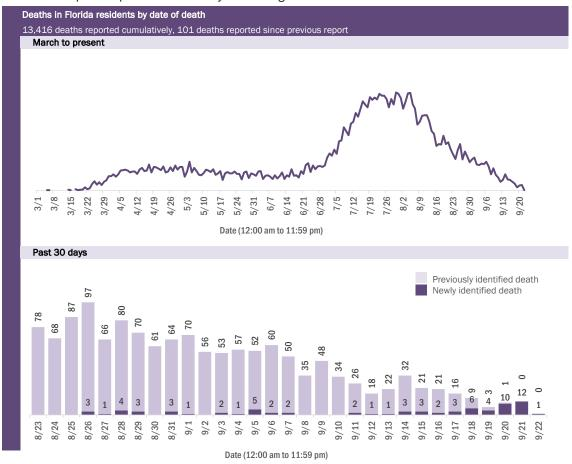
Ethnicity	Deaths	Cases	Case fatality rate	Mortality rate per 100,000 population
Hispanic	3,390	197,365	1.7%	59.7
Non-Hispanic	8,713	275,712	3.2%	54.7
Unknown	1,313	206,699	0.6%	
Total	13,416	679,776	2.0%	62.1



COVID-19: cases in Florida residents who have died

Data through Sep 21, 2020 verified as of Sep 22, 2020 at 09:25 AM

Data in this report are provisional and subject to change.



COVID-19: characteristics of 687,909 cases Data through Sep 21, 2020 verified as of Sep 22, 2020 at 09:25 AM

Data in this report are provisional and subject to change.

Tables below include cases in Florida residents and non-Florida residents.

All 67 Florida counties have cases:

			Non-FL	Total	FL	FL
County	FL resident c	ases	resident	cases	resident	death
			cases	Lases	deaths	rate
Dade	166,415	24%	1,100	167,515	3,085	1.9%
Broward	75,315	11%	629	75,944	1,328	1.8%
Palm Beach	45,190 ■	7%	412	45,602	1,286	2.8%
Hillsborough	40,814	6%	202	41,016	605	1.5%
Orange	38,795	6%	437	39,232	432	1.1%
Duval	29,257	4%	323	29,580	354	1.2%
Pinellas	21,472	3%	148	21,620	729	3.4%
Lee	19,757	3%	306	20,063	460	2.3%
Polk	19,271	3%	68	19,339	512	2.7%
Collier	12,406	2%	114	12,520	205	1.7%
Osceola	12,123 l	2%	86	12,209	138	1.1%
Escambia	10,989	2%	1,080	12,069	218	2.0%
Manatee	11,161	2%	118	11,279	278	2.5%
Volusia	10,544	2%	70	10,614	226	2.1%
Leon	9,827	1%	298	10,125	57	0.6%
Marion	9,474	1%	17	9,491	261	2.8%
Pasco	8,874	1%	60	8,934	204	2.3%
Seminole	8,850 l	1%	37	8,887	200	2.3%
Brevard	8,475	1%	27	8,502	281	3.3%
Sarasota	7,847	1%	65	7,912	248	3.2%
St. Lucie	7,819	1%	27	7,846	269	3.4%
Alachua	7,551 l	1%	100	7,651	48	0.6%
Lake	7,287	1%	52	7,339	172	2.4%
Bay	5,801	1%	95	5,896	97	1.7%
Santa Rosa	5,178	1%	49	5,227	71	1.4%
St. Johns	5,042	1%	101	5,143	68	1.3%
Clay	4,847	1%	15	4,862	91	1.9%
Martin	4,748	1%	32	4,780	132	2.8%
Okaloosa	4,730	1%	39	4,769	102	2.2%
Columbia	3,653	1%	14	3,667	50	1.4%
Indian River	3,088	0%	23	3,111	113	3.7%
Hernando	3,020	0%	17	3,037	114	3.8%
Charlotte	2,957	0%	8	2,965	131	4.4%
Jackson	2,721	0%	29	2,750	77	2.8%
Gadsden	2,731	0%	8	2,739	45	1.6%

County	FL resident o	cases	Non-FL resident cases	Total cases	FL resident deaths	FL death rate
Citrus	2,652	0%	8	2,660	88	3.3%
Suwannee	2,623	0%	17	2,640	65	2.5%
Sumter	2,171	0%	9	2,180	65	3.0%
Highlands	2,093	0%	11	2,104	81	3.9%
Putnam	2,065	0%	2	2,067	38	1.8%
Hendry	2,044	0%	2	2,046	42	2.1%
Nassau	1,896	0%	140	2,036	40	2.1%
Walton	1,751	0%	154	1,905	23	1.3%
Monroe	1,781	0%	30	1,811	22	1.2%
Flagler	1,661	0%	14	1,675	23	1.4%
Unknown	174	0%	1,439	1,613	0	0.0%
Desoto	1,547	0%	3	1,550	23	1.5%
Okeechobee	1,486	0%	3	1,489	23	1.5%
Baker	1,416	0%	1	1,417	11	0.8%
Hardee	1,299	0%	7	1,306	10	0.8%
Taylor	1,299	0%	3	1,302	12	0.9%
Lafayette	1,231	0%	0	1,231	12	1.0%
Wakulla	1,097	0%	6	1,103	9	0.8%
Washington	1,051	0%	11	1,062	18	1.7%
Bradford	1,042	0%	1	1,043	7	0.7%
Levy	1,004	0%	5	1,009	9	0.9%
Madison	991	0%	16	1,007	18	1.8%
Union	895	0%	0	895	12	1.3%
Gulf	861	0%	10	871	14	1.6%
Hamilton	829	0%	6	835	8	1.0%
Dixie	826	0%	1	827	7	0.8%
Holmes	715	0%	13	728	5	0.7%
Calhoun	607	0%	1	608	10	1.6%
Franklin	596	0%	4	600	3	0.5%
Jefferson	538	0%	10	548	8	1.5%
Gilchrist	505	0%	0	505	12	2.4%
Glades	505	0%	0	505	4	0.8%
Liberty	496	0%	0	496	7	1.4%
Total	679,776		8,133	687,909	13,416	2.0%

Data through Sep 21, 2020 verified as of Sep 22, 2020 at 09:25 AM

Data in this report are provisional and subject to change.

City and county	Cases
Miami, Dade	95,223
Orlando, Orange	28,852
Jacksonville, Duval	27,180
Tampa, Hillsborough	24,148
Hialeah, Dade	23,290
Fort Lauderdale, Broward	16,417
Hollywood, Broward	14,202
West Palm Beach, Palm Beach	11,214
Homestead, Dade	10,905
Kissimmee, Osceola	9,680
Naples, Collier	9,218
Tallahassee, Leon	9,092
Pensacola, Escambia	8,823
Saint Petersburg, Pinellas	8,763
Pompano Beach, Broward	8,653
Fort Myers, Lee	8,143
Bradenton, Manatee	7,596 7,406
Ocala, Marion	
Boca Raton, Palm Beach Lakeland, Polk	6,561 6,286
Gainesville, Alachua	6,267
Lake Worth, Palm Beach	6,171
Sarasota, Sarasota	5,603
Miramar, Broward	4,858
Port Saint Lucie, St. Lucie	4,627
Cape Coral, Lee	4,624
Miami Gardens, Dade	4,621
Clearwater, Pinellas	4,262
Boynton Beach, Palm Beach	4,038
Lehigh Acres, Lee	3,847
Panama City, Bay	3,742
Winter Haven, Polk	3,703
Lake City, Columbia	3,433
Coral Springs, Broward	3,355
Miami Beach, Dade	3,339
Delray Beach, Palm Beach	3,096
Missing, Broward	2,832
Sunrise, Broward	2,809
Davie, Broward	2,779
Milton, Santa Rosa	2,757
Fort Pierce, St. Lucie	2,755
Miami Lakes, Dade	2,737
Saint Augustine, St. Johns	2,687
Coral Gables, Dade Plant City, Hillsborough	2,624 2,600
Riverview, Hillsborough	2,590
Brandon, Hillsborough	2,589
Daytona Beach, Volusia	2,482
Melbourne, Brevard	2,467
Apopka, Orange	2,456
Cutler Ridge, Dade	2,378
Immokalee, Collier	2,322
Largo, Pinellas	2,251
Stuart, Martin	2,227
Sanford, Seminole	2,179
Live Oak, Suwannee	2,179
Plantation, Broward	2,164
Vero Beach, Indian River	2,162

Data through Sep 21, 2020 verified as of Sep 22, 2020 at 09:25 AM

Data in this report are provisional and subject to change.

City and county	Cases
Missing, Dade	2,132
North Miami Beach, Dade	2,119
Opa Locka, Dade	2,115
Deerfield Beach, Broward	2,113
Tamarac, Broward	2,074
Orange Park, Clay	2,074
Jupiter, Palm Beach	2,008
Saint Cloud, Osceola	2,008
New Port Richey, Pasco	1,935
Doral, Dade	1,905
Clermont. Lake	1,837
Deltona, Volusia	1,828
Palm Bay, Brevard	1,816
Weston, Broward	1,797
Margate, Broward	1,684
Palmetto, Manatee	1,658
Lake Worth Beach, Palm Beach	1,623
Deland, Volusia	1,597
Spring Hill, Hernando	1,593
Fort Walton Beach, Okaloosa	1,580
Port Charlotte, Charlotte	1,525
Davenport, Polk	1,494
Coconut Creek, Broward	1,489
	1,476
Haines City, Polk Palm Beach Gardens, Palm Beach	1,476
North Lauderdale, Broward	1,462
Winter Park, Orange	1,447
Altamonte Springs, Seminole	1,412 1,409
Hallandale, Broward Okeechobee, Okeechobee	1,409
	1,400
Winter Garden, Orange Oviedo, Seminole	1,400
Ocoee, Orange	1,382
Arcadia, Desoto	1,371
North Miami, Dade	1,337
Quincy, Gadsden	1,275
Bonita Springs, Lee	1,267
Palm Coast, Flagler	1,265
Wellington, Palm Beach	1,263
Land O Lakes, Pasco	1,260
Palm Harbor, Pinellas	1,231
Wesley Chapel, Pasco	1,209
Leesburg, Lake	1,206
Ruskin, Hillsborough	1,200
Mayo, Lafayette	1,197
Perry, Taylor	1,172
Royal Palm Beach, Palm Beach	1,163
Valrico, Hillsborough	1,138
Oakland Park, Broward	1,133
Lutz, Hillsborough	1,118
Punta Gorda, Charlotte	1,111
Carol City, Dade	1,111
Pinellas Park, Pinellas	1,109
	1,076
Middleburg, Clay	
Crossings, Dade	1,064
Clewiston, Hendry	1,064
Brooksville, Hernando Missing Palm Reach	1,059 1,052
Missing, Palm Beach	
Seminole, Pinellas	1,045

Data through Sep 21, 2020 verified as of Sep 22, 2020 at 09:25 AM

Data in this report are provisional and subject to change.

City and county	Cases
Pembroke Pines, Broward	1,031
Longwood, Seminole	1,021
Casselberry, Seminole	991
Coconut Grove, Dade	987
Palatka, Putnam	984
Wimauma, Hillsborough	967
Crestview, Okaloosa	966
Indiantown, Martin	959
North Port, Sarasota	953
Belle Glade, Palm Beach	952
Ormond Beach, Volusia	945
Bartow, Polk	931
Century, Escambia	930
Windermere, Orange	912
Cantonment, Escambia	894
Crawfordville, Wakulla	894
Lynn Haven, Bay	884
Sebring, Highlands	884
Biscayne Park, Dade	880
Cocoa, Brevard	873
Jacksonville Beach, Duval	861
Auburndale, Polk	847
Graceville, Jackson	840
Kissimmee, Polk	837
Florida City, Dade	822
Lake Mary, Seminole	820
	819
Key West, Monroe	814
Port Orange, Volusia	812
Green Cove Springs, Clay	811
Chipley, Washington	
Everglades National Park, Dade	806
Lake Wales, Polk	785
Dade City, Pasco	764
Starke, Bradford	753
Hudson, Pasco	753
Gulf Breeze, Santa Rosa	752
Marianna, Jackson	748
North Fort Myers, Lee	742
Zephyrhills, Pasco	740
Port Richey, Pasco	736
Tavares, Lake	734
Panama City Beach, Bay	727
Venice, Sarasota	707
El Portal, Dade	702
Inverness, Citrus	685
Sanderson, Baker	673
Fernandina Beach, Nassau	671
Saint Johns, St. Johns	662
Tarpon Springs, Pinellas	661
Loxahatchee, Palm Beach	657
Labelle, Hendry	655
Merritt Island, Brevard	649
Navarre, Santa Rosa	649
Riviera Beach, Palm Beach	643
Mulberry, Polk	641
Seffner, Hillsborough	639
Aventura, Dade	633
Missing, Hillsborough	619
	610
Avon Park, Highlands	910

Data through Sep 21, 2020 verified as of Sep 22, 2020 at 09:25 AM

Data in this report are provisional and subject to change.

City and county	Cases
Cooper City, Broward	610
Sarasota, Manatee	608
Destin, Okaloosa	607
Niceville, Okaloosa	598
Ponte Vedra Beach, St. Johns	595
Fleming Island, Clay	594
Lake Butler, Union	593
Wauchula, Hardee	591
Santa Rosa Beach, Walton	587
Defuniak Springs, Walton	587
Jasper, Hamilton	583
Maitland, Orange	583
Eustis, Lake	580
Holiday, Pasco	580
Mount Dora, Lake	576
Orange City, Volusia	575
Palm City, Martin	573
Madison, Madison	573
The Villages, Sumter	573
Coral, Dade	568
Olympia Heights, Dade	565
Missing, Duval	563
Uleta, Dade	561
	553
Winter Springs, Seminole	550
Dover, Hillsborough	549
Missing, Collier	
Titusville, Brevard	541
New Smyrna Beach, Volusia	539 537
Dunedin, Pinellas	
Key Biscayne, Dade	526
Bonifay, Holmes	525
Havana, Gadsden	524
Rockledge, Brevard	523
Parrish, Manatee	519
Dania, Broward	514
South Bay, Palm Beach	510
Groveland, Lake	504
Gibsonton, Hillsborough	503
Missing, Orange	500
Parkland, Broward	500
Chattahoochee, Gadsden	488
Wewahitchka, Gulf	487
Hobe Sound, Martin	480
Cross City, Dixie	476
Estero, Lee	475
Lantana, Palm Beach	475
Odessa, Hillsborough	471
Monticello, Jefferson	471
Pahokee, Palm Beach	465
Moore Haven, Glades	464
Macclenny, Baker	450
Missing, Polk	445
Lithia, Hillsborough	429
Pace, Santa Rosa	427
Missing, Pasco	426
Palm Springs, Palm Beach	418
Missing, Santa Rosa	418
Missing, St. Lucie	417
Missing, St. Johns	409

Data through Sep 21, 2020 verified as of Sep 22, 2020 at 09:25 AM

Data in this report are provisional and subject to change.

City and county	Cases
Lauderdale Lakes, Broward	409
Fellsmere, Indian River	408
Wildwood, Sumter	403
South Miami, Dade	398
Crescent City, Putnam	396
Debary, Volusia	393
Alachua, Alachua	393
Bristol, Liberty	392
Atlantic Beach, Duval	391
Sun City Center, Hillsborough	391
Coleman, Sumter	388
Oldsmar. Pinellas	387
Carrabelle, Franklin	377
Blountstown, Calhoun	376
Pinecrest, Dade	376
Polk City, Polk	375
Summerfield, Marion	369
Yulee, Nassau	366
Lake Placid, Highlands	362
Lauderhill, Broward	362
·	357
Frostproof, Polk	355
North Palm Beach, Palm Beach	352
Crystal River, Citrus	
Belleview, Marion	352
Missing, Volusia	341
Sweetwater, Dade	333
Callahan, Nassau	331
Apollo Beach, Hillsborough	329
Sebastian, Indian River	328
Florida State University, Leon	320
Bowling Green, Hardee	317
Williston, Levy	315
Dunnellon, Marion	313
Ponte Vedra, St. Johns	311
Fort Meade, Polk	311
Ellenton, Manatee	304
Missing, Citrus	302
Homosassa, Citrus	299
Hilliard, Nassau	298
Newberry, Alachua	297
Wilton Manors, Broward	294
Fisher Island, Dade	292
Safety Harbor, Pinellas	291
Bushnell, Sumter	291
Jensen Beach, Martin	289
Lady Lake, Lake	288
Trenton, Gilchrist	287
Old Town, Dixie	281
Missing, Brevard	281
Missing, Hendry	279
Missing, Marion	279
Missing, Osceola	276
Chiefland, Levy	272
Sneads, Jackson	261
Port Saint Joe, Gulf	259
Key Largo, Monroe	258
Lecanto, Citrus	255
Centerville, Leon	254
Malone, Jackson	248

Data through Sep 21, 2020 verified as of Sep 22, 2020 at 09:25 AM

Data in this report are provisional and subject to change.

City and a second and part of the	
City and county	Cases
Mary Esther, Okaloosa	242
Missing, Hernando	240
Beverly Hills, Citrus	239
Raiford, Union	237
Edgewater, Volusia	237
Freeport, Walton	236
Lake Alfred, Polk	234
Missing, Hardee	230 230
Mascotte, Lake	230
Shalimar, Okaloosa Missing, Seminole	219
Missing, Madison	215
Missing, Highlands	215
Thonotosassa, Hillsborough	214
Southwest Ranches, Broward	213
Keystone Heights, Clay	209
Palmetto Bay, Dade	208
Bronson, Levy	207
Minneola, Lake	206
Satellite Beach, Brevard	202
Jacksonville, St. Johns	202
Marco Island, Collier	197
Glen Saint Mary, Baker	194
Dunnellon, Citrus	194
Marathon, Monroe	193
Spring Hill, Pasco	193
Belle Isle, Orange	191
Oakland, Orange	188
Missing, Lake	186
Cocoa Beach, Brevard	185
Citra, Marion	179
West Melbourne, Brevard	179
Fort White, Columbia	178
Midway, Gadsden	177
Nokomis, Sarasota	177
Cottondale, Jackson	177
Missing, Sarasota	175
Missing, Nassau	174
Missing, Indian River	173
Neptune Beach, Duval	172
Myakka City, Manatee	168
Pierson, Volusia	165
Missing, Okaloosa	165
Sorrento, Lake	165
High Springs, Alachua	163
Hernando, Citrus	160
Missing, Monroe	156
Missing, Martin	155
Lake Park, Palm Beach	154
Bell, Gilchrist	154
Missing, Pinellas	153
Englewood, Charlotte	151
Umatilla, Lake	151
Missing, Desoto	150
Indialantic, Brevard	149
Haverhill, Palm Beach	149
Miramar Beach, Walton	148
Jay, Santa Rosa	147
Clearwater Beach, Pinellas	147

Data through Sep 21, 2020 verified as of Sep 22, 2020 at 09:25 AM

Data in this report are provisional and subject to change.

City and county	Cases
Jennings, Hamilton	146
Zolfo Springs, Hardee	145
Fruitland Park, Lake	145
De Leon Springs, Volusia	142
Molino, Escambia	142
Missing, Lee	141
Gulfport, Pinellas	139
Tavernier, Monroe	139
Edgewood, Orange	138
South Daytona, Volusia	138
Missing, Flagler	136
Holly Hill, Volusia	136
Silver Springs, Marion	135
Missing, Wakulla	134
Palm Beach, Palm Beach	130
Bunnell, Flagler	130
Youngstown, Bay	129
Oxford, Sumter	128
Missing, Jackson	128
Lawtey, Bradford	128
Kenneth City, Pinellas	128
Bay Harbor Islands, Dade	127
Flagler Beach, Flagler	127
Branford, Suwannee	126
Englewood, Sarasota	126
Medley, Dade	126
Gretna, Gadsden	124
Tequesta, Palm Beach	122
East Palatka, Putnam	119
Trinity, Pasco	118
Alva, Lee	117
Greenville, Madison	117
Montverde, Lake	113
Missing, Leon	113
Greenwood, Jackson	112
Missing, Gulf	112
Missing, Gadsden	111
Weeki Wachee, Hernando	111
Interlachen, Putnam	110
Ocklawaha, Marion	110
Eagle Lake, Polk	109
Altha, Calhoun	108
Archer, Alachua	107
Missing, Clay	107
Missing, Levy	103
Dundee, Polk	102
South Pasadena, Pinellas	102
Floral City, Citrus	100
Clair-Mel City, Hillsborough	99
Missing, Baker	98
Apalachicola, Franklin	97
Hawthorne, Alachua	97
O Brien, Suwannee	97
Missing, Bradford	96
White Springs, Hamilton	95
Gotha, Orange	94
Hiawassee, Orange	93
Baker, Okaloosa	93
Satsuma, Putnam	93

Data through Sep 21, 2020 verified as of Sep 22, 2020 at 09:25 AM

Data in this report are provisional and subject to change.

City and county	Cases
Mims, Brevard	93
Rotunda West, Charlotte	93
Cape Canaveral, Brevard	93
Missing, Washington	92
Missing, Manatee	91
Azalea Park, Orange	91
Missing, Sumter	90
Melbourne Beach, Brevard	87
Southport, Bay	87
Webster, Sumter	86
Melrose, Putnam	86
Fort Myers Beach, Lee	86
Osprey, Sarasota	85
Zellwood, Orange	85
Hastings, St. Johns	85
Geneva, Seminole	84
Lake Panasoffkee, Sumter	82
Chuluota, Seminole	8:
Missing, Walton	81
Missing, Okeechobee	80
Missing, Bay	80
Missing, Calhoun	78
Vernon, Washington	78
Ave Maria, Collier	7
Grand Ridge, Jackson	77
Pomona Park, Putnam	76
Grand Island, Lake	76
Reddick, Marion	75
Alford, Jackson	75
Missing, Taylor	75
Indian Harbour Beach, Brevard	74
Missing, Escambia	74
Missing, Suwannee	73
Eastpoint, Franklin	73
Mcdavid, Escambia	68
Wellborn, Suwannee	67
Eglin Air Force Base, Okaloosa	67
Indian Rocks Beach, Pinellas Lee, Madison	67
Avon Park, Polk	66
Fountain, Bay	66
Lockhart, Orange	66
Mcalpin, Suwannee	64
Missing, Holmes	64
Westville, Holmes	64
San Antonio, Pasco	63
Elkton, St. Johns	63
Lakewood Ranch, Manatee	62
Anthony, Marion	6:
Astatula, Lake	60
West Miami, Dade	59
Morriston, Levy	59
Lehigh, Lee	59
Juno Beach, Palm Beach	59
Ponce De Leon, Holmes	58
Surfside, Dade	58
Missing, Gilchrist	57
Temple Terrace, Hillsborough	57
Celebration, Osceola	57
55.55.4001, 5000014	31

Data through Sep 21, 2020 verified as of Sep 22, 2020 at 09:25 AM

Data in this report are provisional and subject to change.

City and county	Cases
Cloud Lake, Palm Beach	56
Bay Lake, Orange	55
Mangonia Park, Palm Beach	55
Greenacres, Palm Beach	55
Weirsdale, Marion	55
Eatonville, Orange	54
Valparaiso, Okaloosa	54
Air Mail Facility, Dade	54
Poinciana, Polk	54
Stock Island, Monroe	53
Missing, Dixie	53
Bryceville, Nassau	53
Islamorada, Monroe	52
Inlet Beach, Walton	52
Viera, Brevard	52
Missing, Liberty	51
Seville, Volusia	50
Center Hill, Sumter	50
Bokeelia, Lee	49
Hosford, Liberty	49
Caryville, Washington	49
Citrus Springs, Citrus	49
Sanibel, Lee	48
	47
Malabar, Brevard	47
Missing, Alachua	47
Micanopy, Alachua	47
Carrollwood, Hillsborough	47
Howey-In-The-Hills, Lake	
Missing, Jefferson	46
Lake Hamilton, Polk	46
Bal Harbour, Dade	46
Lake Helen, Volusia	45
Laurel Hill, Okaloosa	45
Fern Park, Seminole	44
Fort Mccoy, Marion	44
Babson Park, Polk	43
Missing, Franklin	43
Sumterville, Sumter	43
Missing, Union	42
Christmas, Orange	41
Atlantis, Palm Beach	41
Steinhatchee, Taylor	41
Hallandale Beach, Broward	40
Sebastian, Brevard	40
Cutler Bay, Dade	40
Lauderdale By The Sea, Broward	39
University Of FI, Alachua	38
Lady Lake, Sumter	38
San Mateo, Putnam	38
Belleair, Pinellas	38
Summerland Key, Monroe	38
Missing, Putnam	36
	36
Welaka, Putnam	
Welaka, Putnam Brooker, Bradford	35
Welaka, Putnam Brooker, Bradford Osteen, Volusia	35 35
Welaka, Putnam Brooker, Bradford Osteen, Volusia Big Pine Key, Monroe	35 35 35
Welaka, Putnam Brooker, Bradford Osteen, Volusia	35 35

Data through Sep 21, 2020 verified as of Sep 22, 2020 at 09:25 AM

Data in this report are provisional and subject to change.

and only to the attractor and part of the f	di IIodi
City and county	Cases
Madeira Beach, Pinellas	34
Princeton, Dade	34
Canal Point, Palm Beach	33
Flemington, Marion	33
Dinsmore, Duval	33
Missing, Unknown	33
Yalaha, Lake	32
Odessa, Pasco	32
The Villages, Lake	32
Waldo, Alachua	32
Sewalls Point, Martin	32
Sopchoppy, Wakulla	31
Missing, Charlotte	31
Greensboro, Gadsden	31
Astor, Lake	31
Grant-Valkaria, Brevard	30
Saint James City, Lee	30
Altoona, Lake	30
Manalapan, Palm Beach	30
Felda, Hendry	29
Destin, Walton	29
Placida, Charlotte	28
Matlacha, Lee	28
Missing, Columbia	28
Oak Hill, Volusia	28
Kendall, Dade	28
Barefoot Bay, Brevard	28
Palm Beach Shores, Palm Beach	28
Clarksville, Calhoun	28
Panacea, Wakulla	27
Bradenton Beach, Manatee	27
Campbellton, Jackson	27
Paisley, Lake	26
University Of Central Florida, Orange	26
Callaway, Bay	26
Golden Beach, Dade	26
Ochopee, Collier	26
Belleair Beach, Pinellas	25
Patrick Air Force Base, Brevard	25
South Miami Heights, Dade	25
Holmes Beach, Manatee	25
Missing, Lafayette	25
Naranja, Dade	25
Bascom, Jackson	25
Longboat Key, Manatee	24
Palma Ceia, Hillsborough	24
Kindred, Osceola	24
Sunny Isles Beach, Dade	24
Florahome, Putnam	24
Fruit Cove, St. Johns	23
Hampton, Bradford	23
Jupiter, Martin	23
Ponce Inlet, Volusia	23
Hollister, Putnam	23
Inglis, Levy	23
Village Of Wellington, Palm Beach	23
Crystal Beach, Pinellas	22
Baldwin, Duval	22
Florida Dept Of Corrections, Union	22

Data through Sep 21, 2020 verified as of Sep 22, 2020 at 09:25 AM

Data in this report are provisional and subject to change.

City and county	Cases
South Fort Myers, Lee	22
Lamont, Jefferson	21
Florida State, Leon	21
Singer Island, Palm Beach	21
Miami Springs, Dade	20
Pinetta, Madison	20
University Of Central FI, Orange	19
Missing, Glades	19
Georgetown, Putnam	19
Alafaya, Orange	18
West Panama City Beach, Bay	18
Highland Beach, Palm Beach	18
Waverly, Polk	18
Winter Park, Seminole	17
Tice, Lee	17
Hialeah Gardens, Dade	17
Fort Denaud, Hendry	17
Walnut Hill, Escambia	17
Ona, Hardee	16
Terra Ceia, Manatee	16
Harmony, Osceola	16
West Park, Broward	16
Bellview, Escambia	16
Okahumpka, Lake	16
Miami Shores, Dade	16
Tierra Verde, Pinellas	16
North Bay Village, Dade	15
Miami, Unknown	15
Lighthouse Point, Broward	15
Palm Shores, Brevard	15
Saint Pete Beach, Pinellas	15
Pensacola Beach, Santa Rosa	15
Santa Fe, Alachua	15
Balm, Hillsborough	15
Eaton Park, Polk	15
F M, Lee	15
Dania Beach, Broward	15
Lorida, Highlands	14
Unknown, Orange	14
Bay Pines, Pinellas	14
Kissimmee, Orange	14
Kinard, Calhoun	14
Intercession City, Osceola	13
North Redington Beach, Pinellas	13
Tangerine, Orange	13
Sydney, Hillsborough	13
Mexico Beach, Bay	13
Lutz, Pasco	13
Village Of Palmetto Bay, Dade	13
Sun City, Hillsborough	13
Ocean Ridge, Palm Beach	13
University Of Miami, Dade	13
Nocatee, Desoto	13
University Of South Florida, Hillsborough	13
Goulds, Dade	12
Kenansville, Osceola	12
Tioga, Alachua	12
Tyndall Air Force Base, Bay	12
La Crosse, Alachua	12
La Grosse, Alabrida	12

Data through Sep 21, 2020 verified as of Sep 22, 2020 at 09:25 AM

Data in this report are provisional and subject to change.

City and county	Cases
Florida A And M University, Leon	12
Bagdad, Santa Rosa	12
Kathleen, Polk	11
Unknown, Dade	11
Palmdale, Glades	11
Labelle, Glades	11
Buena Ventura Lakes, Osceola	11
Bayonet Point, Pasco	11
Orange Lake, Marion	11
Treasure Island, Pinellas	11
Key Colony Beach, Monroe	11
Enterprise, Volusia	10
Homosassa Springs, Citrus	10
Lake Suzy, Desoto	10
Highland City, Polk	10
South Palm Beach, Palm Beach	10
Paxton, Walton	10
Florida Gulf Coast Univ, Lee	10
North Venice, Sarasota	10
Bonita Beach, Lee	9
Reunion, Osceola Horseshoe Beach, Dixie	9
Hurlburt Field, Okaloosa	9
	9
Cedar Key, Levy	9
Dowling Park, Suwannee Branford, Lafayette	9
Wabasso, Indian River	9
Poinciana, Osceola	8
Eloise, Polk	8
Hernando Beach, Hernando	8
Lacoochee, Pasco	8
Lulu, Columbia	8
Aloma, Orange	8
University Of Tampa, Hillsborough	8
Pasadena, Pinellas	8
Perrine, Dade	8
Hialeah, Unknown	8
Sparr, Marion	8
Penney Farms, Clay	8
Lake City, Suwannee	8
Bostwick, Putnam	8
Micco, Brevard	8
Bradley, Polk	8
Candler, Marion	7
Jacksonville, Unknown	7
Lake Como, Putnam	7
Loughman, Polk	7
Plymouth, Orange	7
Venus, Highlands	7
Wahneta, Polk	7
West Delray Beach, Palm Beach	7
Mcintosh, Marion	7
Heathrow, Seminole	7
Goodland, Collier	7
Perdido Key, Escambia	7
Gonzalez, Escambia	7
Tallevast, Manatee	7
Saint Marks, Wakulla	7
Salt Springs, Marion	7

Data through Sep 21, 2020 verified as of Sep 22, 2020 at 09:25 AM

Data in this report are provisional and subject to change.

	_
City and county	Cases
Indian Lake Estates, Polk	6
Gulf Breeze, Escambia	6
Steinhatchee, Dixie	6
Psl, Unknown	6
Earleton, Alachua	6
Univ Of FI Student Dorms, Alachua	6
New Smyrna, Volusia	6
Nichols, Polk	6
Evinston, Alachua	6
Palma Sola, Manatee	6
Westlake, Palm Beach	6
Long Boat Key, Manatee	6
Ebro, Washington	6
Trilby, Pasco	6
Hallandle Beach, Broward	6
Cortez, Manatee	5
Boca Grande, Lee	5
Mango, Hillsborough	5
Parker, Bay	5
Lake Monroe, Seminole	5
Little Torch Key, Monroe	5
Lowell, Marion	5
Hawthorne, Putnam	5
Ferndale, Lake	5
Ridge Manor, Pasco	5
Siesta Key, Sarasota	5
Ponce De Leon, Walton	5
Maitland, Seminole	5
Missing, Hamilton	5
Homeland, Polk	5
Anna Maria, Manatee	5
Bonifay, Washington	5
Woodville, Leon	5
Yankeetown, Levy	5
Wausau, Washington	5
Murdock, Charlotte	5
Miromar Lakes, Lee	5
Altamonte Springs, Orange	5
Mayport Naval Station, Duval	5
Port Saint John, Brevard	5
Saint Leo, Pasco Nobleton, Hernando	5 5
·	
Northdale, Hillsborough	5
Rubonia, Manatee Gulf Hammock, Levy	5
Florida State Univ Admin, Leon	5
Maxville, Duval	5
Ft Pierce, St. Lucie	4
Rosemary Beach, Walton	4
Ybor City, Hillsborough	4
Stetson University, Volusia	4
White Springs, Columbia	4
Florida International University, Dade	4
Durant, Hillsborough	4
Oneco, Manatee	4
Fanning Springs, Gilchrist	4
City Of Sunrise, Broward	4
Gulf Stream, Palm Beach	4
Graham, Bradford	4
granding bradioid	-

Data through Sep 21, 2020 verified as of Sep 22, 2020 at 09:25 AM

Data in this report are provisional and subject to change.

City and county	Cases
Indian River Shores, Indian River	4
Hollywood, Unknown	4
International Service Center, Dade	4
Westchase, Hillsborough	4
Saint George Island, Franklin	4
Alturas, Polk	4
Green Acres, Palm Beach	4
Duette, Manatee	4
Cudjoe Key, Monroe	4
Fort Charlotte, Charlotte	4
Long Key, Monroe	4
Redington Shores, Pinellas	4
Quail Heights, Dade	4
Saint Lucie West, St. Lucie	4
The Villages, Marion	4
University Park, Manatee	4
Valkaria, Brevard	4
Ponte Vedra, Duval	4
Belleair Bluffs, Pinellas	4
Apopka, Seminole	4
Laud-By-The-Sea, Broward	4
Pembroke Park, Broward	4
Mayport, Duval	4
Shady Grove, Taylor Buckingham, Lee	4
Graceville, Holmes	3
Jacksonville, Clay	3
Florence Villa, Polk	3
Pine Hills, Orange	3
Indian Shores, Pinellas	3
Lynbrook, Broward	3
Jensen Beach, St. Lucie	3
Brooksville, Pasco	3
Captiva, Lee	3
Fort Lauderdale, Unknown	3
Trenton, Levy	3
Orlando, Unknown	3
Putnam Hall, Putnam	3
Port Salerno, Martin	3
Margate, Unknown	3
Lealman, Pinellas	3
Everglades City, Collier	3
Eglin, Okaloosa	3
Grove City, Charlotte	3
East Lake, Marion	3
Crystal Springs, Pasco	3
Daytona Beach Shores, Volusia	3
Deer Island, Lake	3
Cottondale, Washington	3
Bayshore Gardens, Manatee	3
Goldenrod, Seminole	3
Champions Gate, Polk	3
Chokoloskee, Collier	3
Forest City, Orange	3
Fort Ogden, Desoto	3
Davenport, Osceola	3
Telogia, Liberty	3
Orlando, Brevard	3
Virginia Gardens, Dade	3

Data through Sep 21, 2020 verified as of Sep 22, 2020 at 09:25 AM

Data in this report are provisional and subject to change.

and only to the dimayo received do part of the initial	
City and county	Cases
Vernon, Bay	3
Holder, Citrus	3
Braden River, Manatee	3
Babcock Ranch, Lee	3
Fpo, Duval	3
Elfers, Pasco	3
Cypress Gardens, Polk	3
Mayport Naval Housing, Duval	3
Mount Plymouth, Lake	3
Salem, Taylor	3
Celebration, Orange	3
Citrus Hills, Citrus	3
Basinger, Okeechobee	3
Leisure City, Dade	3
Lauderhill, Unknown	3
El Jobean, Charlotte	3
Roseland, Indian River	3
Point Washington, Walton	3
Orlando, Osceola	3
West Palm Beach, Unknown	3
Sugarloaf, Monroe	3
Pensacola, Unknown	3
Pine Castle, Orange Ozona, Pinellas	3
Cypress, Jackson	3
Clarcona, Orange	3
San Carlos Park, Lee	3
Shady Hills, Pasco	3
Morriston, Marion	3
Lakeshore, Polk	3
Miami Gardens, Unknown	3
Mesa, Unknown	2
Jacksonville Naval Hospital, Duval	2
Longboat Key, Sarasota	2
Ormond Beach, Flagler	2
Sorrento, Orange	2
Pompano Beach, Unknown	2
Bayou George, Bay	2
Clewiston, Palm Beach	2
Champions Gate, Osceola	2
Deerfield Beach, Unknown	2
Lamont, Taylor	2
Miligan Okalassa	2
Milligan, Okaloosa Glenwood, Volusia	2
High Springs, Gilchrist	2
Nalcrest, Polk	2
Unknown, Seminole	2
Sugarloaf Key, Monroe	2
Sand Lake, Orange	2
Mount Dora, Orange	2
Haines City, Orange	2
Lake Butler, Bradford	2
Jonesville, Alachua	2
Laurel Hill, Walton	2
Miami, Martin	2
Miramar, Unknown	2
Bella Collina, Lake	2
Dade City, Hernando	2

Data through Sep 21, 2020 verified as of Sep 22, 2020 at 09:25 AM

Data in this report are provisional and subject to change.

City and county	Cases
Samoset, Manatee	2
Sarasota, Unknown	2
Union Park, Orange	2
St Cloud, Orange	2
Orange Springs, Marion	2
Oakland Park, Unknown	2
Wakulla Springs, Wakulla	2
Scottsmoor, Brevard	2
Brewton, Escambia	2
Lanark Village, Franklin	2
Lake Harbor, Palm Beach	2
Alligator Point, Wakulla	2
Bonita Springs, Collier	2
Destin, Unknown	2
Florida Power & Light Co, Dade	2
Gibsonia, Polk	2
Madison, Unknown	2
Redington Beach, Pinellas	2
Town N Country, Hillsborough	2
Wewahitchka, Calhoun	2
River Ranch, Polk	2
Ramrod Key, Monroe	2
Seven Springs, Pasco	
Upper Key Largo, Monroe	2
West Bradenton, Manatee	2
Port Charlotte, Unknown Palm City, St. Lucie	2
None, Dade	2
Fairfield, Marion	2
Archer, Levy	2
Hallandale Beach, Unknown	2
Loxahatchee Groves, Palm Beach	2
Ludlam, Dade	2
Laurel, Sarasota	2
Oklawaha, Marion	2
Tampa, Pinellas	2
Sunny Hills, Washington	2
Switzerland, St. Johns	2
Clermont, Polk	2
Doctors Inlet, Clay	2
Hollywood, Dade	2
Inlet Beach, Bay	2
Grandin, Putnam	2
Watersound, Walton	2
White City, Gulf	2
Worthington Springs, Union	1
Weston, Dade	1
Wesley Chapel, Alachua	1
Tewksbury, Orange	1
Hispanic, St. Lucie	1
Fort Pierce, Martin	1
Kissimmee, Brevard	1
Dade City, Hillsborough	1
Dallas, Lee	1
Deland, Lake	1
Estero, Collier	1
Fellsmele, Brevard	1
Boca Raton, Unknown	1
Aollywoss, Dade	1

Data through Sep 21, 2020 verified as of Sep 22, 2020 at 09:25 AM

Data in this report are provisional and subject to change.

City and county	Cases
Beverly Beach, Flagler	1
Clermont, Orange	1
Carol Stream, Orange	1
99, Unknown	1
Tampa Palms, Hillsborough	1
South Daytona Beach, Volusia	1
San Antonio, Unknown	1
Tarpon Springs, Pasco	1
Unknown, Columbia	1
Olustee, Baker	1
Opalocka, Dade	1
Okeechobee, St. Lucie	1
Riverview, Unknown	1
Lecanto, Marion	1
Miamf, Dade	1
Pine Ridge, Citrus	1
Pineland, Lee	1
Lake Geneva, Clay	1
Harrison, Pinellas	1
Hailandale, Unknown	1
Immokalee, Lee	1
Homeless, Polk	1
Boca Raton, Orange	1
Fort Nicros Unknown	
Fort Pierce, Unknown	1
Coconut Creek, Unknown	1
Davenport, Orange	1
Newark, Broward Niceville, Walton	1
Orlando, Lake	1
Port Everglades, Broward	1
Middlesburg, Duval	1
Miami, Palm Beach	1
Mount Pleasant, Gadsden	1
West Villages, Sarasota	1
Washington, Unknown	1
Unkown, Seminole	1
Tallahassee, Unknown	1
South Miami, Unknown	1
Spring Hill , Hernando	1
Saint Augusaintine Beach, St. Johns	1
Saint Augustine Beach, St. Johns	1
Port Saint Lucie, Martin	1
Wilbur By The Sea, Volusia	1
Winterpark, Unknown	1
Unknown Out Of Area, Duval	1
Pt St Lucie, St. Lucie	1
Tampa, Orange	1
Olrando, Orange	1
Palm City, Unknown	1
Ocala, Unknown	1
Ocean Breeze, Martin	1
N/A, Duval	1
Melrose, Bradford	1
Miamt, Dade	1
Mid Florida, Seminole	1
Live Oak, Columbia	1
Lauderdale Hill, Unknown	1
Jacksonville, Dade	1

Data through Sep 21, 2020 verified as of Sep 22, 2020 at 09:25 AM

Data in this report are provisional and subject to change.

City and county	Cases
Innovation, Pasco	1
Fortlauderdale, Unknown	1
Ft Pierce, Unknown	1
Garland, Orange	1
Eustic, Unknown	1
Everett, Dade	1
FI State Lot, Leon	1
Hallandate Ben, Unknown	1
Greenacres, Unknown	1
Homeless, Dade	1
Hickory, Lee	1
Hialeah, Broward	1
Chattanooga, Dade	1
Bryn Mawr, Palm Beach	1
Alys Beach, Bay	1
Amelia City, Nassau	1
Apopka, Unknown	1
Bellmore, Orange	1
Los Angeles, Polk	1
Miami Granders, Dade	1
Grand Island, Unknown	1
Green, Clay	1
Fwb, Unknown	1
Gastonia, Polk	1
Hialean, Unknown	1
Hilliard, Dade	1
Holt, Unknown	1
Cosselberry, Orange	1
Crestview, Dade	1
Dania, Unknown	1
Darien, Pasco	1
Bartow, Unknown	1
Boca Rotan, Unknown	1
Caryville, Holmes	1
Cassadaga, Volusia	1
Deltona , Volusia	1
Duke Field Air Force Station, Okaloosa	1
Dunnellon, Levy	1
Flagler Beach, Volusia	1
Sea Ranch Lakes, Broward	1
Seminole, Orange	1
Sumatra, Liberty	1
	1
Saint Petersburg, Dade	1
San Pedro Sula, Dade	1
Rosemary Beach, Bay	
Saint Cloud, Orange	1
Port Charlotte FI, Unknown	1
Wimauma, Manatee	1
Wayne, Dade	1
Opa Locka, Unknown	1
Orange, Orange	1
Orl, Orange	1
Palm Coast, Orange	1
Vernon, Walton	1
Unknown, Manatee	1
Windermere, Unknown	1
Xifamk, Dade	1
Okeechobee, Martin	1
Okeechobi, Unknown	1

Data through Sep 21, 2020 verified as of Sep 22, 2020 at 09:25 AM

Data in this report are provisional and subject to change.

City and county	Cases
North Lauderdale, Unknown	1
North Porte, Unknown	1
Notrealville, Polk	1
North Port, Manatee	1
Mount, Lake	1
Miami, Broward	1
Miamksaohes, Dade	1
Twentynine Palms, Broward	1
Sunrise, Unknown	1
Suwannee, Dixie	1
Syracuse, Unknown	1
Seguin, Unknown	1
Seacrest, Walton	1
San Fernando, Unknown	1
San Marcos, Unknown Plantation, Leon	1
Pooler, Broward	1
Panomo City, Bay	1
Pensacola, Dade	1
Dade City, Unknown	1
Crestview, Walton	1
Fellsmere, Brevard	1
Fernandina, Nassau	1
Hillsboro Beach, Broward	1
Greenville, Taylor	1
Island Grove, Alachua	1
Jupiter Inlet, Palm Beach	1
Indian Rock Beach, Pinellas	1
Lauderdale Lakes, Unknown	1
Kilgore, Dade	1
Metter, Manatee	1
Mexico Beach, Gulf	1
Miami Dade, Unknown	1
East Rockland Key, Monroe	1
Fort Lauderdale, Dade	1
Apo, Collier	1
Arcadia, Unknown	1
Astor, Volusia	1
At Large, Broward	1
Austin, Dade	1
Big Torch Key, Monroe	1
Bonifay, Unknown	1
Marathon Shores, Monroe	1
Litchfield Park, Unknown	1
Julington Creek, St. Johns	1
Jupiter Island, Martin	1
Lake Worth, Unknown	1
Jena, Taylor	1
Na, Dade	1
Okeechobee, Highlands	1
Orange Park, Duval	1
Port St Luice, Unknown	1
Port St. Lucie, St. Lucie	1
Palatka, Marion	1
Pensacola Naval Hospital, Escambia	1
Seacrest, Bay	1
Stiamk, Dade	1
Tavares, Unknown Temple, Palm Beach	1
remple, railli beach	1

Data through Sep 21, 2020 verified as of Sep 22, 2020 at 09:25 AM

Data in this report are provisional and subject to change.

City and county	Cases
Unknown, Duval	1
Venice, Dade	1
Weston, Unknown	1
West Hollywood, Broward	1
Webster, Hernando	1
Winter Springs, Orange	1
Venetian Islands, Dade	1
Venice, Manatee	1
Westville, Walton	1
Tamarac, Dade	1
Unkn, Duval	1
Northport, Sarasota	1
Other, Dade	1
Orange County, Seminole	1
Orchid, Indian River	1
Orl, Osceola	1
Pass-A-Grille Beach, Pinellas	1
Pensacola Beach, Escambia	1
Saint Johns, Duval	1
Rocky Point, Hillsborough	1
Hoclywsod, Dade	1
Kenilworth, Leon	1
Lakeland, Unknown	1
Layton, Monroe	1
Los Angeles, Dade	1
Mckinney, Broward	1
Miamc, Dade	1
Coconut Ck, Unknown	1
Carl Fisher, Dade	1
Brooklyn, Lee	1
Apollo Beach, Manatee	1
Alpharetta, Broward	1
Garden City, Alachua	1
Franklin, Unknown	1
Hallandale, Unknown	1
Homeless, Hillsborough	1
Homeless, Pinellas	1
Hutchinson Island, St. Lucie	1
Cincinnati, Dade	1
Cape Haze, Charlotte	1
Branford, Gilchrist	1
Davie, Unknown	1
Alva, Escambia	1
Babcock Ranch, Charlotte	1
Baker, Santa Rosa	1
Duck Key, Monroe	1
Hosford, Calhoun	1
Indian Creek Village, Dade	1
Hialeahgardens, Dade	1
Interlachen, Duval	1
Jacksonville Naval Air Station, Duval	1
Kissimmee, Unknown	1
Perth Amboy, Hillsborough	1
Panama City, Unknown	1
Punta Gorda, Unknown	
Saint Lucie Village, St. Lucie	1
Sharpes, Brevard	1
Sunrtise, Dade	1
Uknown, Unknown	1

Data through Sep 21, 2020 verified as of Sep 22, 2020 at 09:25 AM

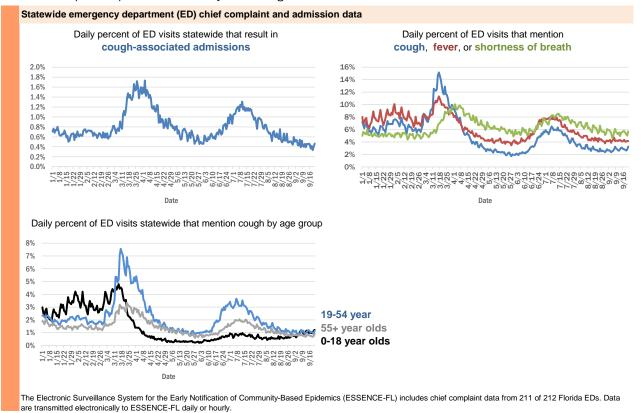
Data in this report are provisional and subject to change.

City and county	Cases
Oldsrav, Manatee	1
North Fort Myers, Charlotte	1
North Laud, Unknown	1
Monroe, Hillsborough	1
Lucedale, St. Lucie	1
Jacksonville, Nassau	1
Miramar, Dade	1
Unk, Alachua	1
Watersound, Bay	1
Vero Beach, Unknown	1
Wtixrat, Dade	1
Yeehaw, Okeechobee	1
Total	679,776

COVID-19: additional surveillance information

Data through Sep 21, 2020 verified as of Sep 22, 2020 at 09:25 AM

Data in this report are provisional and subject to change.



COVID-19: All Florida residents with test results reported

Data through Sep 21, 2020 verified as of Sep 22, 2020 at 09:25 AM

Data in this report are provisional and subject to change.

The table below includes persons with laboratory results that the Department of Health has received electronically or by mail/fax for Florida residents.

County	Awaiting testing	Inconclusive	Negative	Positive	Percent positive	Total tested
Dade	519	2,007	722,878	166,415	19%	891,300
Broward	104	881	475,903	75,315	14%	552,099
Palm Beach	347	623	311,239	45,190	13%	357,052
Hillsborough	368	531	266,989	40,814	13%	308,334
Orange	424	303	299,966	38,795	11%	339,064
Duval	235	251	236,079	29,257	11%	265,587
Pinellas	8	139	192,768	21,472	10%	214,379
Lee	29	107	120,572	19,757	14%	140,436
Polk	71	107	111,604	19,271	15%	130,982
Collier	52	95	64,571	12,406	16%	77,072
Osceola	212	132	69,330	12,123	15%	81,585
Manatee	20	79	92,867	11,161	11%	104,107
Escambia	4	57	75,793	10,989	13%	86,839
Volusia	89	118	82,594	10,544	11%	93,256
Leon	16	139	75,334	9,827	12%	85,300
Marion	19	112	61,759	9,474	13%	71,345
Pasco	135	57	79,519	8,874	10%	88,450
Seminole	145	69	73,680	8,850	11%	82,599
Brevard	27	59	94,716	8,475	8%	103,250
Sarasota	15	63	84,096	7,847	9%	92,006
St. Lucie	266	51	51,503	7,819	13%	59,373
Alachua	23	28	88,233	7,551	8%	95,812
Lake	185	108	76,064	7,287	9%	83,459
Bay	19	64	27,754	5,801	17%	33,619
Santa Rosa	41	38	30,564	5,178	14%	35,780
St. Johns	22	35	49,144	5,042	9%	54,221
Clay	18	24	41,860	4,847	10%	46,731
Martin	48	47	29,596	4,748	14%	34,391
Okaloosa	35	48	31,474	4,730	13%	36,252
Columbia	5	56	13,334	3,653	21%	17,043
Indian River	55	19	31,541	3,088	9%	34,648
Hernando	4	17	23,998	3,020	11%	27,035
Charlotte	7	38	29,684	2,957	9%	32,679
Gadsden	7	38	13,587	2,731	17%	16,356
Jackson	25	12	13,720	2,721	17%	16,453
Citrus	63	10	22,699	2,652	10%	25,361
Suwannee	3	49	8,295	2,623	24%	10,967
Sumter	27	29	21,206	2,171	9%	23,406
Highlands	11	10	18,538	2,093	10%	20,641
Putnam	14	12	14,760	2,065	12%	16,837
Hendry		19	7,920	2,044	20%	9,983
Nassau	45	18	18,286	1,896	9%	20,200
Monroe	51	12	15,470	1,781	10%	17,263
Walton	1	35	10,889	1,751	14%	12,675
Flagler	11	20	18,094	1,661	8%	19,775
Desoto	6	8	9,384	1,547	14%	10,939
Okeechobee	4	13	9,326	1,486	14%	10,825

COVID-19: All Florida residents with test results reported

Data through Sep 21, 2020 verified as of Sep 22, 2020 at 09:25 AM

Data in this report are provisional and subject to change.

The table below includes persons with laboratory results that the Department of Health has received electronically or by mail/fax for Florida residents.

County	Awaiting testing	Inconclusive	Negative	Positive	Percent positive	Total tested
Baker	35	26	6,214	1,416	18%	7,656
Hardee	3	9	6,435	1,299	17%	7,743
Taylor	8	29	5,145	1,299	20%	6,473
Lafayette	3	12	1,440	1,231	46%	2,683
Wakulla	3	39	8,949	1,097	11%	10,085
Washington	12	20	5,854	1,051	15%	6,925
Bradford	2	21	5,571	1,042	16%	6,634
Levy		8	7,289	1,004	12%	8,301
Madison	1	11	4,994	991	17%	5,996
Union		17	8,663	895	9%	9,575
Gulf	4	6	4,826	861	15%	5,693
Hamilton	1	2	4,616	829	15%	5,447
Dixie		11	4,397	826	16%	5,234
Holmes	2	10	4,510	715	14%	5,235
Calhoun	1	10	4,289	607	12%	4,906
Franklin	5	10	4,272	596	12%	4,878
Jefferson		15	3,199	538	14%	3,752
Gilchrist	1	9	4,090	505	11%	4,604
Glades		1	906	505	36%	1,412
Liberty			2,982	496	14%	3,478
Unknown	1	36	14,034	174	1%	14,244
Total	3,917	7,089	4,431,855	679,776	13%	5,118,720

Data through Sep 21, 2020 verified as of Sep 22, 2020 at 09:25 AM

Data in this report are provisional and subject to change.

Reporting lab	Inconclusive	Negative	Positive	Percent positive	Total
LABORATORY CORPORATION OF AMERICA	1,548	898,470	118,243	12%	1,018,261
QUEST DIAGNOSTICS - TAMPA	7,277	816,325	117,597	12%	941,199
BIO REFERENCE LABORATORIES, INC	7,087	562,096	107,834	16%	677,017
GENETWORX	662	390,610	32,877	8%	424,149
CURATIVE LABS	5,693	351,875	36,414	9%	393,982
REALTOX LABS LLC	3,342	263,456	45,451	15%	312,249
ELABNETWORK	918	115,999	9,681	8%	126,598
NORTHWEST LABORATORY	236	118,094	6,277	5%	124,607
ADVENT HEALTH LAB	112	101,338	14,169	12%	115,619
MAKO GENOMICS	5,235	87,563	15,250	14%	108,048
MEDICAL DIAGNOSTIC LABORATORIES	894	92,143	13,283	12%	106,320
KORVALABS, INC	1,237	88,412	4,482	5%	94,131
MAYO CLINIC LABORATORIES	219	76,540	7,774	9%	84,533
BIOCOLLECTIONS WORLDWIDE, INC	462	68,193	10,225	13%	78,880
MEMORIAL REGIONAL HOSPITAL SOUTH	20	60,257	13,810	19%	74,087
BAYCARE LABORATORIES LLC	376	66,931	6,095	8%	73,402
QUEST DIAGNOSTICS NICHOLS INSTITUTE, INC.	328	63,125	8,159	11%	71,612
BPHL-JACKSONVILLE	17	60,742	10,505	15%	71,264
RCA LABORATORY SERVICES, LLC		65,864	2,861	4%	68,725
SACRED HEART HOSPITAL LABORATORY	2	57,256	7,101	11%	64,359
Florida_Hospital	60	49,688	5,391	10%	55,139
DIATHERIX LABORATORIES		46,855	6,425	12%	53,280
UF PATHLABS	33	49,438	3,274	6%	52,745
ORLANDO REG MED CENTER CLINICAL LAB	515	45,758	6,051	12%	52,324
TAMPA GENERAL HOSPITAL	4	48,531	3,678	7%	52,213
BPHL-MIAMI	221	39,947	8,468	17%	48,636
TESTING MATTERS INC		41,465	5,261	11%	46,726
ARUP LABORATORIES		41,571	2,640	6%	44,211
SUNPATH MEDICAL DIAGNOSTICS LABORATORY	342	37,775	5,849	13%	43,966
BPHL-TAMPA (SPECTRUM BLVD)	45	34,732	5,752	14%	40,529
VIRACOR-EUROFINS LABORATORIES		30,366	9,036	23%	39,402
IMPACT HEALTH BIOMETRIC TESTING, INC	317	34,630	4,290	11%	39,237
JACKSON MEMORIAL HOSPITAL CLINICAL LAB	79	31,632	7,225	19%	38,936
ST VINCENT'S MEDICAL CENTER - RIVERSIDE	1	31,569	3,715	11%	35,285
SHANDS AT THE UNIVERSITY OF FLORIDA	225	32,926	1,921	5%	35,072
LAKELAND REGIONAL MEDICAL CENTER	87	28,927	3,364	10%	32,378
AIT LABORATORIES		28,623	3,246	10%	31,869
AMERICAN HEALTH ASSOCIATES	8	27,832	2,667	9%	30,507
HELIX	245	25,138	3,313	12%	28,696
AKESOGEN		24,647	3,558	13%	28,205
TALLAHASSEE MEMORIAL HOSPITAL	96	20,567	2,584	11%	23,247
CAPE CORAL HOSPITAL CLINICAL LABORATORY	3	19,532	3,275	14%	22,810
WALGREENS	16	19,022	3,243	15%	22,281
BROWARD GENERAL MEDICAL CENTER-CLINICAL LAB	2	17,970	2,175	11%	20,147
BAPTIST MEDICAL CENTER JACKSONVILLE	1	18,764	1,184	6%	19,949
BAPTIST HOSPITAL OF MIAMI CLINICAL LABORATORY	44	16,688	3,159	16%	19,891
2.1. 1.3. 1.301 III/E OF HIMMIN CENTIONE ENDOUNTON	7-7	10,000	5,109	1070	10,001

Data through Sep 21, 2020 verified as of Sep 22, 2020 at 09:25 AM

Data in this report are provisional and subject to change.

Reporting lab	Inconclusive	Negative	Positive	Percent positive	Total
SHANDS JACKSONVILLE MEDICAL CENTER INC	32	16,790	1,518	8%	18,340
NIZNIK LAB CORP	348	11,441	5,056	30%	16,845
ADVENTHEALTH DAYTONA BEACH	32	15,375	1,131	7%	16,538
APPLIED INGENUITY DIAGNOSTICS LLC		15,494	919	6%	16,413
SARASOTA MEMORIAL HOSPITAL MAIN LAB	12	15,021	1,175	7%	16,208
ECCO LAB GROUP CO	286	12,621	3,108	19%	16,015
UNIVERSITY OF MIAMI HOSPITAL	10	13,927	1,828	12%	15,765
FLORIDA HOSPITAL - TAMPA	37	14,077	1,342	9%	15,456
STATLAB_MOBILE	1	13,989	1,369	9%	15,359
PALMETTO GENERAL HOSPITAL LAB	3	10,984	2,983	21%	13,970
NICKLAUS CHILDREN'S HOSPITAL	40	11,403	2,406	17%	13,849
MOUNT SINAI MEDICAL CENTER	6	12,449	1,360	10%	13,815
ST JOSEPHS HOSPITAL LABORATORY	12	11,962	1,717	13%	13,691
NAPLES COMMUNITY HOSPITAL	48	12,244	1,399	10%	13,691
ACCESS DX LABORATORY	157	12,034	1,459	11%	13,650
MILLENNIUM PHYSICIAN GROUP		11,428	2,102	16%	13,530
NORTH FLORIDA REGIONAL MEDICAL CENTER		11,710	1,340	10%	13,050
CLEVELAND CLINIC HOSPITAL LAB	4	11,132	1,214	10%	12,350
BIOCERNA LABS	411	9,786	1,515	13%	11,712
JFK MEDICAL CENTER LAB	1	9,853	1,676	15%	11,530
BRANDON REGIONAL HOSPITAL		9,808	1,598	14%	11,406
SOUTH MIAMI HOSPITAL LAB	21	9,983	1,340	12%	11,344
ABL MEDICAL CARE LLC		10,192	962	9%	11,154
SAINT MARY'S MEDICAL CENTER	15	9,550	1,382	13%	10,947
JUPITER MEDICAL CENTER LAB	43	9,692	1,112	10%	10,847
LARKIN COMMUNITY HOSPITAL INC DBA CARDIOTROPIC		6,822	3,621	35%	10,443
INTEGRATED REGIONAL LABORATORIES LLP		8,593	1,626	16%	10,219
INDIAN RIVER MEDICAL CENTER LAB		9,299	564	6%	9,863
FULGENT DIAGNOSTICS LABORATORY	207	8,870	708	7%	9,785
QUEST NEW ENGLAND	35	8,737	1,012	10%	9,784
WELLINGTON REGIONAL MED CTR LAB	4	8,535	1,224	13%	9,763
MORTON PLANT HOSPITAL-ADLER INSTITUTE	8	9,077	676	7%	9,761
FLORIDA HOSPITAL WATERMAN LABORATORY	69	8,840	736	8%	9,645
DRS CLACK SPENCER WHITE & MCCORMACK PA D/B/A	03	8,711	852	9%	9,563
OUEST DIAGNOSTICS INFECTIOUS DISEASE INC	EC				-
	56	7,481	1,694	18%	9,231
PANCARE OF FLORIDA INC		8,087	675	8%	8,762
LABCORP BURLINGTON (LPP)	4	8,246	436	5%	8,686
LEESBURG REGIONAL MEDICAL CENTER		7,762	870	10%	8,632
MEMORIAL REGIONAL HOSPITAL CLINICAL LABORATORY	9	7,747	574	7%	8,330
HOMESTEAD HOSPITAL CLINICAL LABORATORY	14	6,522	1,718	21%	8,254
ARNOLD PALMER MEDICAL CENTER CLINICAL LAB		7,837	280	3%	8,117
COAST DIAGNOSTICS LLC	20	7,317	551	7%	7,888
LARKIN COMMUNITY HOSPITAL	10	6,543	1,163	15%	7,716
DELRAY MEDICAL CENTER	3	6,837	799	10%	7,639

Data through Sep 21, 2020 verified as of Sep 22, 2020 at 09:25 AM

Data in this report are provisional and subject to change.

Reporting lab	Inconclusive	Negative	Positive	Percent positive	Total
OSCEOLA REGIONAL MEDICAL CENTER	1	6,491	1,116	15%	7,608
BOSTON HEART DIAGNOSTICS CORP		6,491	1,036	14%	7,527
WEST KENDALL BAPTIST HOSPITAL LABORATORY	6	6,000	1,481	20%	7,487
LAWNWOOD REGIONAL MEDICAL CENTER	1	6,330	1,027	14%	7,358
MEMORIAL HOSPITAL JACKSONVILLE	8	5,766	1,439	20%	7,213
Lee Memorial Hospital		5,543	1,615	23%	7,158
REAL DIAGNOSTICS	77	6,556	473	7%	7,106
ST ANTHONY'S HOSPITAL LAB	11	6,292	792	11%	7,095
WINTER HAVEN HOSPITAL CLINICAL LABORATORY	1	5,917	1,106	16%	7,024
AEGIS SCIENCES CORPORATION	30	6,348	603	9%	6,981
BAPTIST HOSPITAL OF MIAMI MOLECULAR DIAGNOSTICS	58	5,838	847	13%	6,743
BAPTIST MEDICAL CENTER SOUTH		6,239	462	7%	6,701
PATIENTS FIRST LAKE ELLA MEDICAL CENTER PA		4,745	1,809	28%	6,554
GOOD SAMARITAN MEDICAL CENTER LAB	1	5,550	961	15%	6,512
LUMINUS DIAGNOSTICS		5,967	518	8%	6,485
QUEST DIAGNOSTICS - WEST HILLS	21	6,120	232	4%	6,373
ST JOSEPHS HOSPITAL	7	5,554	783	12%	6,344
BETHESDA HOSPITAL EAST		5,695	639	10%	6,334
ORANGE PARK MEDICAL CENTER	9	5,052	1,238	20%	6,299
MEASE COUNTRYSIDE LAB	1	5,727	568	9%	6,296
GULF COAST MEDICAL CENTER MICROLAB		4,653	1,420	23%	6,073
EXACT SCIENCES LABORATORIES		5,552	407	7%	5,959
HALIFAX MEDICAL CENTER LAB	27	4,946	800	14%	5,773
FLORIDA HOSPITAL HEARTLAND MED CTR CLINICAL LAB	33	5,122	598	10%	5,753
WEST FLORIDA HOSPITAL LAB		4,581	1,135	20%	5,716
BAPTIST HOSPITAL LABORATORY	4	4,797	867	15%	5,668
MANATEE MEMORIAL HOSPITAL		5,134	516	9%	5,650
WEST BOCA MEDICAL CENTER LAB		5,022	515	9%	5,537
QUEST DIAGNOSTICS	4	5,090	428	8%	5,522
THE VILLAGES REGIONAL HOSPITAL		5,074	378	7%	5,452
CORAL GABLES HOSPITAL CLINICAL LABORATORY		4,242	1,123	21%	5,365
ADVENTHEALTH WESLEY CHAPEL	14	4,940	411	8%	5,365
WESTSIDE REGIONAL MED CTR	2	4,384	970	18%	5,356
QUEST DIAGNOSTICS NICHOLS INSTITUTE - SJC (ELR)	31	4,566	736	14%	5,333
LARGO MEDICAL CENTER		4,662	624	12%	5,286
HEALTH PARK MEDICAL CENTER CLINICAL LAB		4,308	919	18%	5,227
PALM BEACH GARDENS MEDICAL CTR LAB		4,755	468	9%	5,223
NORTHWEST MEDICAL CENTER	1	4,148	1,054	20%	5,203
OAK HILL HOSPITAL		4,620	576	11%	5,196
INGENIOUS PERSONALIZED MEDICINE	52	3,907	1,214	23%	5,173
DOCTORS HOSPITAL	3	4,177	930	18%	5,110
MARTIN HOSPITAL SOUTH LAB	44	4,763	279	6%	5,042
NCH NORTH NAPLES HOSPITAL LAB	11	4,337	1 1 7 9	13%	5,014
MERCY HOSPITAL A CAMPUS OF PLANTATION GEN HOSP LAB	1	3,800	1,178	24%	4,979

Data through Sep 21, 2020 verified as of Sep 22, 2020 at 09:25 AM

Data in this report are provisional and subject to change.

Reporting lab	Inconclusive	Negative	Positive	Percent positive	Total
Capital Regional Medical Ctr		3,934	1,006	20%	4,940
AVENTURA HOSPITAL LAB		3,692	1,147	24%	4,839
FLORIDA HOSPITAL FLAGLER	29	4,449	321	7%	4,799
RUTGERS CLINICAL GENOMICS LABORATORY	10	4,480	190	4%	4,680
CORAL SPRINGS MED CTR		4,184	460	10%	4,644
FLORIDA HOSPITAL ZEPHYRHILLS	10	4,300	326	7%	4,636
PALMS WEST HOSPITAL LAB	2	3,730	895	19%	4,627
AVECINA MEDICAL OAKLEAF	1	4,021	589	13%	4,611
FLORIDA MEDICAL CENTER - A CAMPUS OF NORTH SHORE	2	3,943	638	14%	4,583
BLAKE MEDICAL CENTER		3,845	736	16%	4,581
NORTH SHORE MEDICAL CENTER		3,610	947	21%	4,557
BROWARD HEALTH NORTH CLINICAL LABORATORY		3,953	603	13%	4,556
INFORM DIAGNOSTICS, INC		4,276	220	5%	4,496
FLORIDA HOSPITAL DELAND	9	3,756	642	15%	4,407
MEMORIAL HOSPITAL WEST LABORATORY SERVICES	13	3,949	441	10%	4,403
FLORIDA HOSPITAL OF CARROLLWOOD	22	3,741	528	12%	4,291
REGIONAL MEDCIAL CENTER BAYONET POINT	2	3,948	328	8%	4,278
PLANTATION GENERAL HOSPITAL		3,303	904	21%	4,207
MEDICAL CENTER OF TRINITY CLINICAL LABORATORY		3,620	527	13%	4,147
NEMOURS CHILDRENS HOSPITAL		4,000	113	3%	4,113
CLEVELAND CLINIC MARTIN SOUTH HOSPITAL		3,743	363	9%	4,106
NORTHSIDE HOSPITAL AND HEART INSTITUTE		3,591	492	12%	4,083
BAYFRONT MEDICAL CENTER	13	3,087	952	23%	4,052
LAKE CITY MEDICAL CENTER		3,054	883	22%	3,937
MOFFITT CANCER CENTER	5	3,762	74	2%	3,841
FULGENT DIAGNOSTICS	89	3,482	236	6%	3,807
DR. P. PHILLIPS HOSPITAL		3,619	160	4%	3,779
ALL CHILDREN'S HOSPITAL LAB		3,543	210	6%	3,753
OCALA REGIONAL MEDICAL CENTER		3,252	477	13%	3,729
ACCESS MEDICAL LABORATORIES		2,430	1,273	34%	3,703
BAPTIST MEDICAL CENTER - BEACHES		3,456	232	6%	3,688
AVECINA MEDICAL - SOUTHSIDE BLVD	14	3,455	142	4%	3,611
CENTRAL FLORIDA REGIONAL HOSPITAL		3,165	438	12%	3,603
CARDIOTROPIC LABS	81	2,795	723	20%	3,599
UHEALTH CORAL GABLES/LENNAR MED CTR		3,406	166	5%	3,572
NEW YORK STATE ELR - SUNRISE MEDICAL LABORATORIES		3,366	79	2%	3,445
MORTON PLANT-MEASE	1	3,198	245	7%	3,444
NIGHT LITE PEDIATRICS	1	2,469	947	28%	3,417
GULF COAST MEDICAL CENTER LAB		2,701	714	21%	3,415
LEON MEDICAL CENTERS LLC		2,777	633	19%	3,410
LAKEWOOD RANCH MEDICAL CENTER		3,116	273	8%	3,389
ST JOSEPHS NORTH HOSPITAL LAB		2,988	368	11%	3,356
IMPERIAL POINT MEDICAL CENTER		3,045	297	9%	3,342
SOUTH LAKE HOSPITAL		3,049	161	5%	3,210
ST LUCIE MEDICAL CENTER		2,524	608	19%	3,132
SOUTH FLORIDA BAPTIST HOSPITAL MICRO	1	2,601	430	14%	3,032

Data through Sep 21, 2020 verified as of Sep 22, 2020 at 09:25 AM

Data in this report are provisional and subject to change.

Reporting lab	Inconclusive	Negative	Positive	Percent positive	Total
POINCIANA MEDICAL CENTER		2,260	764	25%	3,024
WEST MARION COMMUINITY HOSPTIAL LAB		2,605	398	13%	3,003
NONA SCIENTIFIC	3	2,537	458	15%	2,998
VISTA CLINICAL		1,257	1,704	58%	2,961
HEALTHQUEST ESOTERICS		1,960	980	33%	2,940
BAPTIST MEDICAL CENTER - NASSAU		2,767	141	5%	2,908
FLORIDA HOSPITAL FISH MEMORIAL	18	2,489	381	13%	2,888
SOUTH SEMINOLE HOSPITAL LABORATORY		2,719	110	4%	2,829
PHYSICIANS REGIONAL MEDICAL CENTER - PINE RIDGE RD		2,308	507	18%	2,815
AVECINA MEDICAL JULINGTON	2	2,446	331	12%	2,779
WEST PALM HOSPITAL LAB		2,370	351	13%	2,721
FLORIDA HOSPITAL NORTH PINELLAS	11	2,495	185	7%	2,691
ANNE BATES LEACH EYE HOSPITAL/ ABLEH MICROBIOLOGY LABORATORY		2,633	57	2%	2,690
UNIVERSITY HOSPITAL AND MEDICAL CENTER		2,039	641	24%	2,680
WESTCHESTER HOSPITAL	22	2,185	446	17%	2,653
PWN HEALTH	9	1,907	675	26%	2,591
WALGREENS OAKLAND PARK	4	2,320	253	10%	2,577
CLEVELAND CLINIC TRADITION HOSPITAL		2,331	237	9%	2,568
QUEST DIAGNOSTICS - ATLANTA	4	2,257	295	12%	2,556
HIALEAH HOSPITAL	4	1,959	528	21%	2,491
MEDCOMP SCIENCES LLC	29	1,296	1,120	46%	2,445
MEMORIAL HOSPITAL MICRO		2,211	232	9%	2,443
GENE BY GENE, GENOMICS RESEARCH CENTER LAB	31	2,308	69	3%	2,408
AVERO DIAGNOSTICS - IRVING		2,210	154	7%	2,364
WALGREEN CO	2	2,086	275	12%	2,363
ST PETERSBURG GENERAL HOSPITAL		1,814	504	22%	2,318
ADVENTHEALTH OCALA LABORATORY		1,906	350	16%	2,256
FORT WALTON BEACH MEDICAL CENTER		1,907	334	15%	2,241
BAPTIST NORTH EMERGENCY CENTER		1,684	524	24%	2,208
CLEVELAND CLINIC MARTIN NORTH HOSPITAL		1,950	236	11%	2,186
MEMORIAL HOSPITAL- MIRAMAR	11	1,979	173	8%	2,163
MEASE DUNEDIN HOSPITAL	4	1,957	195	9%	2,156
QUEST DIAGNOSTICS LENEXA	19	1,932	192	9%	2,143
RAULERSON HOSPITAL		1,707	345	17%	2,052
CITRUS MEMORIAL HOSPITAL LABORATORY		1,883	168	8%	2,051
DOCTORS HOSPITAL OF SARASOTA CLINICAL LABORATORY		1,845	201	10%	2,046
OVIEDO MEDICAL CENTER		1,737	300	15%	2,037
HOLIDAY CVS LLC		1,970	47	2%	2,017
NIGHT LITE PEDIATRICS URGENT CARE		1,587	294	16%	1,881
GENESIS REFERENCE LABORATORIES		1,560	292	16%	1,852
LEE HEALTH COCONUT POINT CLINICAL LAB	2	1,473	357	19%	1,832
PALMS OF PASADENA HOSPITAL		1,587	241	13%	1,828
MEMORIAL HOSPITAL PEMBROKE	3	1,592	216	12%	1,811
PUTNAM COMMUNITY MEDICAL CENTER		1,546	238	13%	1,784
HOLY CROSS HOSPITAL CLINICAL LAB	1	1,683	50	3%	1,734
SOUTH BAY HOSPITAL MICRO		1,457	265	15%	1,722

Data through Sep 21, 2020 verified as of Sep 22, 2020 at 09:25 AM

Data in this report are provisional and subject to change.

Reporting lab	Inconclusive	Negative	Positive	Percent positive	Total
BETHESDA HOSPITAL WEST		1,560	159	9%	1,719
P4 CLINICAL, LLC	26	1,483	197	12%	1,706
TWIN CITIES HOSPITAL	1	1,515	156	9%	1,672
LOWER KEYS MEDICAL CENTER		1,457	140	9%	1,597
BARTOW REGIONAL MEDICAL CENTER	1	1,357	222	14%	1,580
PHYSICIANS REGIONAL MEDICAL CENTER - COLLIER BLVD	1	1,227	351	22%	1,579
OPTEO LABORATORY		1,506	30	2%	1,536
SYNERGY LABORATORIES	7	1,358	146	10%	1,511
UNITED CLINICAL LABORATORY LLC	2	755	728	49%	1,485
LAKESIDE MEDICAL CENTER		1,071	378	26%	1,449
BMCT Molecular Diagnostics Subsection		1,158	245	17%	1,403
QUEST DIAGNOSTICS - MIRAMAR	6	365	1,019	73%	1,390
SACRED HEART-EMERALD COAST		1,157	202	15%	1,359
AVENTUS BIOLABS	1	794	546	41%	1,341
ST VINCENT'S MEDICAL CENTER - SOUTHSIDE		1,308	27	2%	1,335
UNIVERSITY OF MIAMI HOSPITAL & CLINICS	2	1,267	65	5%	1,334
QUEST DIAGNOSTICS WOOD DALE	3	1,226	92	7%	1,321
LABSTAT LLC	1	1,286	7	1%	1,294
HIGHLANDS REGIONAL MEDICAL CENTER		1,066	215	17%	1,281
GENOVA DIAGNOSTICS LABORATORY	4	1,204	70	5%	1,278
PATIENTS CHOICE LABORATORIES		744	532	42%	1,276
GULF BREEZE HOSPITAL LAB	1	1,104	155	12%	1,260
UHEALTH DEERFIELD BEACH/UMSYLVESTER DEERFIELD BEACH LABORATORY	3	1,188	45	4%	1,236
CLINICORE		1,116	91	8%	1,207
PRIVA PATH LABS	5	976	180	16%	1,161
ARCPOINT LABS - FORT MYERS	2	974	149	13%	1,125
MARINERS HOSPITAL		996	103	9%	1,099
CLARITY LAB SOLUTIONS		949	145	13%	1,094
VIKOR SCIENTIFIC	2	617	467	43%	1,086
WATSON CLINIC LLP MAIN		766	301	28%	1,067
BAPTIST EMERGENCY CENTER OAKLEAF		884	181	17%	1,065
WALGREENS ORLANDO		939	117	11%	1,056
ENGLEWOOD COMMUNITY HOSPITAL		964	82	8%	1,046
ORLANDO VA MEDICAL CENTER		859	172	17%	1,031
MINUTECLINIC LLC #3703		910	104	10%	1,014
AVECINA MEDICAL		749	262	26%	1,011
FLOWERS HOSPITAL		891	101	10%	992
LMHS		902	83	8%	985
FLORIDA LABORATORY ANALYSIS		715	258	27%	973
BAPTIST HEALTH EMERGENCY CENTER COUNTRY WALK		810	162	17%	972
BAPTIST EMERGENCY CENTER CLAY		853	118	12%	971
LABCORP	1	572	383	40%	956
ACUTIS DIAGNOSTICS	12	806	116	12%	934
DESOTO MEMORIAL HOSPITAL CLINICAL LABORATORY	3	746	148	16%	897
PATHNOSTICS		84	771	90%	855
STS LAB 2 LLC		840	2	0%	842

Data through Sep 21, 2020 verified as of Sep 22, 2020 at 09:25 AM

Data in this report are provisional and subject to change.

Reporting lab	Inconclusive	Negative	Positive	Percent positive	Total
JACKSON HOSPITAL CLINICAL LABORATORY		736	103	12%	839
LABCORP RTP	3	145	677	82%	825
FLORIDA HOSPITAL ORLANDO		745	74	9%	819
ASSURANCE SCIENTIFIC LABORATORIES		642	166	21%	808
PHYSICIANS STAT LAB		139	665	83%	804
ST VINCENTS CLAY COUNTY		775	26	3%	801
TAMPA COMMUNITY HOSPITAL		598	183	23%	781
SANTA ROSA MEDICAL CENTER		544	235	30%	779
MIDWAY SPECIALTY CARE CENTER DIAGNOSTICS	18	711	43	6%	772
DOC SMILEY'S URGENT CARE		677	92	12%	769
EGLIN AIRFORCE BASE LAB		510	251	33%	761
NEW YORK STATE ELR - NORTH SHORE LONG ISLAND JEWISH HEALTH		729	31	4%	760
CAPSTONE HEALTHCARE		491	262	35%	753
BARDMOOR LABORATORY	1	630	89	12%	720
CENTRA CARE - WATERFORD LAKES		568	152	21%	720
UNKNOWN		413	304	42%	717
ADVANCE MEDICAL OF NAPLES			716	100%	716
LAB24 INC	3	92	608	86%	703
AMELIA URGENT CARE		365	335	48%	700
ASSOCIATED PATHOLOGISTS, LLC	3	577	117	17%	697
ATLANTIS URGENT CARE		432	264	38%	696
NEW YORK STATE ELR - NYU HOSPITALS CENTER CLINICAL LABORATORIES		656	15	2%	671
NXGEN MDX LLC	2	603	64	10%	669
VAMC ORLANDO		304	344	53%	648
NCH NORTHEAST	5	431	204	32%	640
DYNIX DIAGNOSTICS	1	436	198	31%	635
QUEST	4	162	460	73%	626
NONE		281	332	54%	613
HISTOPATHOLOGY SERVICES, LLC		533	75	12%	608
PHAROS HEALTH		457	140	23%	597
PATIENTS FIRST - MAHAN DRIVE		164	433	73%	597
LEE MEMORIAL HOSPITAL LAB			590	100%	590
MARTIN MEMORIAL LABORATORY AT ST LUCIE WEST		516	60	10%	576
NCH HEALTHCARE SYSTEM MICROBIOLOGY LAB		1	573	100%	574
NORTH FLORIDA PEDIATRICS-TALLAHASSEE		509	42	8%	551
QUEST DIAGNOSTICS - IRVING	10	353	178	33%	541
ADVENT HEALTH CENTRA CARE: WATERFORD LAKES		447	83	16%	530
MAVERICK LABS		376	151	29%	527
HOLIDAY CVS LLC DBA CVSPHARMACY #5155		511	14	3%	525
HOLY CROSS HOSPITAL LABORATORY			522	100%	522
NEW YORK STATE ELR - LENCO MEDICAL LABORATORY		496	15	3%	511
TALLAHASSEE PRIMARY CARE ASSOCIATES		473	34	7%	507
SOUTHEAST ALABAMA MEDICAL CENT		451	44	9%	495
STEWARD REFERENCE LABORATORY		294	198	40%	492
INDIAN RIVER PATHOLOGY LLC		465	24	5%	489
MINUTECLINIC		420	45	10%	465

Data through Sep 21, 2020 verified as of Sep 22, 2020 at 09:25 AM

Data in this report are provisional and subject to change.

Reporting lab	Inconclusive	Negative	Positive	Percent positive	Total
UAB HIGHLANDS LABORATORY		460	4	1%	464
MEDARBOR DIAGNOSTICS		1	449	100%	450
PANCARE OF FLORIDA, INC			443	100%	443
LAB CORP	1	197	241	55%	439
NEW YORK STATE ELR - DEPARTMENT OF CLINICAL LABS		430	5	1%	435
KD MEDICAL CHOICE LLC		419	1	0%	420
SUNRISE MEDICAL LABORATORIES		345	74	18%	419
ECCOLAB GROUP	1	96	321	77%	418
ORLANDO VETERANS AFFAIRS MEDICAL CENTER		112	301	73%	413
SCIONLAB SERVICES LLC		383	15	4%	398
QUEST DIAGNOSTICS NICHOLS INSTITUTE	5	374	17	4%	396
MEDICAL DNA LABS LLC		374	20	5%	394
NCF DIAGNOSTICS & DNA TECHNOLOGIES	10	109	274	70%	393
SELECT LABORATORIES MARION COUNTY, LLC.	2	292	96	25%	390
TEMPUS CLINICAL LABORATORY	1	361	26	7%	388
CLARITY LABS		338	49	13%	387
JAY HOSPITAL CLINICAL LABORATORY		285	94	25%	379
URGENT CARE CURE		309	70	18%	379
MEMORIAL PEMBROKE 24/7 CARE CENTER		278	94	25%	372
TOM LEE COMMUNITY HEALTH CENTER		116	241	68%	357
INFORM DIAGNOSTICS		349	4	1%	353
NITE LITE PEDIATRICS		182	169	48%	351
BAPTIST MD ANDERSON CANCER CENTER		343	2	1%	345
GESSLER CLINIC		71	269	79%	340
EXPRESS GENE MOLECULAR DIAGNOSTIC LABORATORY		2	337	99%	339
DAVITA LABS		303	31	9%	334
TENNESSEE DOH - NASHVILLE	2	290	34	10%	326
BAYA URGENT CARE		3	322	99%	325
MINUTECLINIC LLC		280	45	14%	325
EMERGENCY PHYSICIANS MEDICAL CENTER			324	100%	324
MICROGEN DX		98	224	70%	322
COASTAL MED URGENT CARE		105	216	67%	321
CLINICAL REFERENCE LABORATORY		308	6	2%	314
CENTRA CARE		116	197	63%	313
NEW YORK STATE ELR - MOUNT SINAI LABORATORY		298	13	4%	311
LABCORP TAMPA	1	44	266	86%	311
FLAGLER HOSPITAL	6	19	283	92%	308
VETERANS AFFAIRS MEDICAL CENTER LAB		9	298	97%	307
ARCPOINT LABS OF TAMPA		195	110	36%	305
BAYFRONT HEALTH SEVEN RIVERS		299	1	0%	300
CORE DIAGNOSTIC LABORATORIES LLC		220	75	25%	295
THERADOC		150	139	48%	289
HOLMES REGIONAL MEDICAL CENTER		3	277	99%	280
PREMIER MEDICAL LABORATORY SERVICES		83	197	70%	280
LABTECH DIAGNOSTIC		126	146	54%	272
NEW YORK STATE ELR - ENZO CLINICAL LABS INC	1	268	3	1%	272

Data through Sep 21, 2020 verified as of Sep 22, 2020 at 09:25 AM

Data in this report are provisional and subject to change.

Reporting lab	Inconclusive	Negative	Positive	Percent positive	Total
THE CENTER FOR URGENT CARE		164	106	39%	270
FLO-MEDILAB SERVICES		82	184	69%	266
SANFORD REFERENCE LAB		255	10	4%	265
MOLECULAR INFECTIOUS DISEASES		256	6	2%	262
EUROFINS NTD, LLC		232	29	11%	261
MINI ER ADULT AND PEDIATRIC URGENT CARE		221	38	15%	259
FLORIDA WOMAN CARE LABORATORY LLC		232	26	10%	258
SMA SPECIALITY MEDICAL LAB		64	189	75%	253
NEW YORK STATE ELR - NEW YORK PRESBYTERIAN HOSPITAL CUMC CLINICAL		238	13	5%	251
HENDRY REGIONAL MEDICAL CENTER		27	223	89%	250
AUBURN UNIVERSITY MEDICAL CLINIC		193	56	22%	249
ANGEL KIDS PEDIATRICS		225	21	9%	246
NEW YORK STATE ELR - NEW YORK HOSPITAL LABORATORIES	1	237	7	3%	245
ADVENT HEALTH -TAMPA		80	161	67%	241
MEMORIAL HOSPITAL WEST		225	12	5%	237
PLANTATION BAY REHABILITATION CENTER		230	5	2%	235
SEBASTIAN RIVER MEDICAL CENTER		180	52	22%	232
JAMES A. HALEY VETERANS MICRO LAB			231	100%	231
ASCEND CLINICAL		226	4	2%	230
AMELIA EXPRESS CARE		113	117	51%	230
ST CLOUD REGIONAL MEDICAL CENTER		127	103	45%	230
ARCPOINT LABS OF WEST PALM BEACH		1	228	100%	229
ADVENTHEALTH LAB		2	224	99%	226
GENESIS MEDICAL LABORATORY MIAMI FL.		79	142	64%	221
QUALITOX LABORATORIES		96	123	56%	219
MEDSCAN LABORATORY INC		136	83	38%	219
BIOCERNA LLC	8	156	54	25%	218
MIDWAY SPECIALTY CARE CENTER	1	125	89	41%	215
LEHIGH VALLEY GENOMICS			211	100%	211
GULF COAST MOLECULAR LABORATORIES	10	152	48	23%	210
COASTAL LABORATORIES		157	53	25%	210
MARTIN MEMORIAL MEDICAL CENTER LAB		101	106	51%	207
BAY PINES VAMC CLINICAL LABORATORY		4	200	98%	204
NCH HEALTHCARE BONITA		139	64	32%	203
MY CLINICAL LAB		145	57	28%	202
C.W. BILL YOUNG VA MEDICAL CENTER		5	196	98%	201
VAMC WEST PALM LAB		5	196	98%	201
UAB UNIVERSITY OF ALABAMA HOSPITAL LAB		192	7	4%	199
BOCA BIOLISTICS REFERENCE LABORATORY	2	145	49	25%	196
SACRED HEART HOSPITAL ON THE GULF		129	63	33%	192
FLORIDA HOSPITAL WAUCHULA		115	77	40%	192
SHORELINE PHYSICIAN GROUP		79	111	58%	190
PATHGROUP LABS LLC		90	100	53%	190
UR MEDICINE LABS- CENTRAL LABORATORY		183	5	3%	188
FAST TRACK URGENT CARE CENTER - CARROLLWOOD			180	100%	180
ADVENT HEALTH CENTRA CARE		19	161	89%	180

Data through Sep 21, 2020 verified as of Sep 22, 2020 at 09:25 AM

Data in this report are provisional and subject to change.

Reporting lab	Inconclusive	Negative	Positive	Percent positive	Total
HOLIDAY CVS LLC DBA CVS PHARMACY #5154		171	5	3%	176
BAYCARE HEALTH SYSTEM		2	173	99%	175
MINUTECLINIC, LLC DBA MINUTECLINIC #4717		171	3	2%	174
NEW PLANT CITY FAMILY CARE	1	49	124	71%	174
NAVAL HOSPITAL - JACKSONVILLE		30	143	83%	173
FLORIDA HOSPITAL HEARTLAND MED CTR LAKE PLACID		124	47	27%	171
FAST TRACK URGENT CARE CENTER		1	169	99%	170
SPECIALTY HEALTH AND REHABILITATION CENTER		146	23	14%	169
SELECT REFERENCE LABORATORIES, LLC	1	156	11	7%	168
ASAP LAB LLC		95	73	43%	168
MACDILL AFB HOSPITAL		148	19	11%	167
ST JUDE CHILDREN'S RESEARCH HOSPITAL		155	11	7%	166
GOOD SAMARITAN		166			166
MID-FLORIDA PATHOLOGY		121	44	27%	165
UNIVERSITY OF ALABAMA		159	4	2%	163
LABSTAT		2	160	99%	162
BUREAU OF CLINICAL LABORATORIES		132	29	18%	161
VAMC GAINESVILLE		2	158	99%	160
US BIOTEK LABORATORIES	1	67	91	57%	159
NEO GENOMICS - FORT MYERS	1	154	4	3%	159
WUESTHOFF REF LABORATORY			158	100%	158
AURORA DIAGNOSTICS BERNHARDT LABORATORIES PATHOLOGY SERVICE		139	17	11%	156
AVELLINO LAB USA, INC	1	143	4	3%	148
BAPTIST MEDICAL PLAZA AT WEST KENDALL		121	26	18%	147
FLORIDA MEDICAL CLINIC		65	78	55%	143
SANTA ROSA MEDICAL CENTER CLINICAL LAB		123	19	13%	142
IRL MARKET LAB ALACHUA		104	31	23%	135
FLORIDA CLINICAL LABORATORY-BIOREFERENCE LABORATORIES		47	87	65%	134
AMERICAN PATHOLOGY PARTNERS		132	1	1%	133
HEALTH FIRST-HOLMES REGIONAL			132	100%	132
INTEGRATED REGIONAL LABORATORIES		119	12	9%	131
MEMPHIS PATHOLOGY LABORATORY	1	124	5	4%	130
LEHIGH REGIONAL MEDICAL CENTER LAB		110	20	15%	130
BMHSI-AEL MICROBIOLOGY LABORATORY	2	102	25	19%	129
SPARROW HEALTHCARE	2	1	126	98%	129
GARCIA CLINICAL LABORATORY		1	127	99%	128
LIFE CARE CENTER OF ORANGE PARK		127			127
VAMC BAY PINES		1	126	99%	127
FISHERMENS HOSPITAL CLINICAL LAB		121	5	4%	126
BAYFRONT HEALTH BROOKSVILLE		2	123	98%	125
COMMUNITY HEALTH NORTHWEST FLORIDA		104	20	16%	124
FULGENT GENETICS	2	93	27	22%	122
PALM BEACH COUNTY HEALTH DEPT LAB		119	2	2%	121
ROSEN MEDICAL CENTER		108	13	11%	121
SOLARIS DIAGNOSTICS		8	113	93%	121
HEALTHLINK DIAGNOSTIC LABORATORIES		7	113	94%	120
		•			

Data through Sep 21, 2020 verified as of Sep 22, 2020 at 09:25 AM

Data in this report are provisional and subject to change.

Reporting lab	Inconclusive	Negative	Positive	Percent positive	Total
ADVENTHEALTH CENTRA CARE ALTAMONTE SPRINGS		70	49	41%	119
ADVENTHEALTH CENTRA CARE WESLEY CHAPEL			118	100%	118
BALDWIN PEDIATRICS		107	11	9%	118
VAMC LAKE CITY		51	63	55%	114
CHIPOLA HEALTH AND REHAB		114			114
BAPTIST HEALTH SOUTH FLORIDA		4	109	96%	113
PROTEUS MOLECULAR AND CLINICAL LAB	1	94	18	16%	113
DEPARTMENT OF VETERANS AFFAIRS JAMES A. HALEY VETERANS HOSPITAL			113	100%	113
ALLIED HEALTH FORT PIERCE		112			112
REFUAH HEALTH CENTER LABORATORY		109	2	2%	111
LEON MEDICAL CENTER		7	104	94%	111
SANTA ROSA CENTER FOR REHABILITATION AND HEALING		110	1	1%	111
MEDICAL DIAGNOSTICS LABORATORIES,INC		18	92	84%	110
PENSACOLA PEDIATRICS		75	34	31%	109
MILLENNIUM LAB SERVICES			108	100%	108
USA HEALTH UNIVERSITY HOSPITAL CLINICAL LABORATORY		106	2	2%	108
ADVENT HEALTH CARE CENTER CELEBRATION		101	5	5%	106
ADVENT HEALTH CENTRA CARE PALM COAST		3	103	97%	106
NORTH OKALOOSA MEDICAL CENTER		50	56	53%	106
LIFEBRITE	1	15	90	85%	106
STAGEZERO LIFE SCIENCES INC		93	11	11%	104
LABORATORY SPECIALISTS OF MICHIGAN		19	85	82%	104
BAPTIST MEDICAL PLAZA AT COUNTRY WALK		81	23	22%	104
GENETWORKX		15	88	85%	103
CENTRACARE		5	97	95%	102
ACCU REFERENCE MEDICAL LAB			101	100%	101
HOSPITAL FOR SPECIAL SURGERY		99	1	1%	100
USAFSAM/PHE		23	77	77%	100
Quest Diag Unspecifd		61	38	38%	99
DYNIX DIAGNOSTIX		91	6	6%	97
DOCTOR'S MEMORIAL HOSPITAL		25	72	74%	97
INTERLACHEN PEDIATRICS		92	5	5%	97
NEW YORK STATE ELR - EMPIRECITY LABORATORIES		84	12	13%	96
DIAGNOSTIC SOLUTIONS		3	91	97%	94
FLORIDA COMMUNITY HEALTH CENTERS INC			94	100%	94
ADVENTHEALTH CENTRA CARE OVIEDO		29	65	69%	94
BLOCK, NATION, CHASE, AND SMOLEN FAMILY MEDICINE		70	23	25%	93
ADVENT HEALTH CENTRA CARE LONGWOOD		15	76	84%	91
ROSEWOOD HEALTHCARE & REHABILITATION CENTER		89	1	1%	90
GENESIS LABORATORY MANAGEMENT		51	38	43%	89
AVERO DIAGNOSTICS		63	24	28%	87
EMERALD SHORES HEALTH & REHABILITATION		59	28	32%	87
BAY VIEW HEALTHCARE		68	19	22%	87
ORLANDO HEALTH EMERGENCY DEPARTMENT		81	6	7%	87
POINT OF CARE TESTING SITE		84	3	3%	87
ST. JAMES BAY HEALTH AND REHABILITATION CENTER		87			87

Data through Sep 21, 2020 verified as of Sep 22, 2020 at 09:25 AM

Data in this report are provisional and subject to change.

Reporting lab	Inconclusive	Negative	Positive	Percent positive	Total
PORT ST LUCIE REHABILITATION AND HEALTHCARE		51	35	41%	86
PACIFIC ANALYTICS			86	100%	86
CAYUGA MEDICAL CENTER AT ITHACA		83	3	3%	86
AMERICAN RESEARCH LABS		4	81	95%	85
ADVENTHEALTH CENTRA CARE CARROLLWOOD			84	100%	84
ADVENTHEALTH CENTRA CARE			84	100%	84
CVS PHARMACY NO 7881		83	1	1%	84
RUSKIN HEALTH CENTER		11	71	87%	82
UNKNOWN - BAD FACILITY CODE		21	60	74%	81
CENTRAL FLORIDA HEALTH CARE		46	35	43%	81
NORTHWEST FLORIDA COMMUNITY HOSPITAL		3	77	96%	80
FHMG-FLORIDA HOSPITAL MEDICAL GROUP		71	8	10%	79
BIOCEPT		72	6	8%	78
AMERICAN FAMILY CARE PACE		18	60	77%	78
FAST TRACK URGENT CARE CENTER - RIVERVIEW			77	100%	77
BAYFRONT HEALTH ER PINELLAS PARK		44	31	41%	75
DYNAMIC MEDICAL USA			75	100%	75
NAVY HOSPITAL			75	100%	75
BAPTIST MEDICAL PLAZA AT WESTCHESTER		54	20	27%	74
MIAMI VA HEALTHCARE SYSTEM			74	100%	74
BAYFRONT		38	36	49%	74
ALLSOUTH URGENT CARE			73	100%	73
DAVITA LABORATORY SERVICES		59	14	19%	73
MORTON PLANT HOSPITAL			72	100%	72
MAYO CLINIC LABS - ROCHESTER MAIN CAMPUS		71	1	1%	72
HOLY CROSS HOSPITAL		1	71	99%	72
KEYSTONE REHAB		71			71
BAY MEDICAL CENTER SACRED HEART HEALTH SYSTEM		17	54	76%	71
AMMON LABS		61	10	14%	71
ELLENTON URGENT CARE			71	100%	71
Highlands Regional Hospital		63	7	10%	70
FAST TRACK URGENT CARE CENTER - WESTCHASE			70	100%	70
QPS, LLC		69	1	1%	70
BAY BREEZE SENIOR LIVING AND REHABILITATION CENTER		70			70
CENTRA CARE SAINT CLOUD		66	4	6%	70
LABORATORY CORP OF AMERICA	2	26	41	59%	69
INTEGRITY LABORATORIES, LLC		5	64	93%	69
CENTRA CARE HUNTER'S CREEK		30	38	56%	68
QUEST INFECTIOUS DISEASE	1	63	4	6%	68
AEL- MEMPHIS		17	50	75%	67
NORTH FLORIDA/SOUTH GEORGA VETERANS HEALTH SYSTEM			67	100%	67
NOAH CLINICAL LABORATORY		57	10	15%	67
PROVIDENCE HOSPITAL LABORATORY		64	3	4%	67
ADVENTHEALTH CENTRA CARE LAKE MARY		39	27	41%	66
REHABILITATION CENTER AT PARK PLACE		65			65
FINLAY CLINICAL LABORATORY		24	40	63%	64

Data through Sep 21, 2020 verified as of Sep 22, 2020 at 09:25 AM

Data in this report are provisional and subject to change.

Reporting lab	Inconclusive	Negative	Positive	Percent positive	Total
ADVENTHEALTH CENTRA CARE BRANDON		10	54	84%	64
CENTRA CARE - SOUTH ORANGE		30	33	52%	63
MOBILE INFIRMARY MED CENTER PATH LAB		55	8	13%	63
FAWCETT MEMORIAL HOSPITAL-LAB		1	62	98%	63
SARAPATH DIAGNOSTICS			62	100%	62
NEW YORK STATE ELR - MONTEFIORE MEDICAL CENTER LABORATORIES - MOSES		55	7	11%	62
NEW YORK STATE ELR - KALEIDA HEALTH CENTER FOR LABORATORY		57	4	7%	61
ADVENTHEALTH CENTRA CARE SANFORD		14	47	77%	61
BAPTIST MEDICAL PLAZA AT MIAMI LAKES		42	19	31%	61
HURLBURT FIELD CLINIC		23	38	62%	61
NORTH FLORIDA PEDIATRICS-LAKE CITY			61	100%	61
GENE BY GENE			61	100%	61
MORTON PLANT HOSPITAL/LAB		1	59	98%	60
EXACT SCIENCES LABORATORIES, LLC		15	45	75%	60
BAPTIST MEDICAL PLAZA AT DORAL URGENT CARE CENTER		47	13	22%	60
NEW YORK STATE ELR - WADSWORTH HEALTH CENTER		55	3	5%	58
LIFE CARE CENTER OF PENSACOLA		56	2	3%	58
RCA LABORATORY SERVICES NEW YORK ELR		25	31	55%	56
CAREMOUNT MEDICAL - PATHOLOGY		56			56
LABCORP BIRMINGHAM	1	5	50	89%	56
VA MEDICAL CENTER		7	48	87%	55
PALM BAY HOSPITAL		1	54	98%	55
ARTHREX MEDICAL CENTER		32	23	42%	55
CAPE CANAVERAL HOSPITAL			54	100%	54
BOND CLINIC		8	46	85%	54
JEFFERY WEINZWEIG		2	52	96%	54
BROWARD HEALTH MEDICAL CENTER		1	53	98%	54
BAYCARE LAB		1	52	98%	53
SMA SPECIALTY MEDICAL LAB		1	52	98%	53
FAST TRACK URGENT CARE CENTER - SOUTH TAMPA			52	100%	52
HEART OF FLORIDA REGIONAL MED CTR			52	100%	52
POINT OF CARE		19	33	63%	52
MALABAR/ADVENT CENTRA CARE			51	100%	51
OPTUM LABS LLC		5	46	90%	51
SARASOTA CO. HEALTH DEPT # 58		40	11	22%	51
UNIVERSITY HEALTH SYSTEM INC		46	5	10%	51
MINUTECLINIC DIAGNOSTIC OF MICHIGAN, PC #8029		50			50
BRIDGEWATER PARK HEALTH AND REHAB		50			50
FAST TRACK URGENT CARE CENTER - BRANDON			50	100%	50
P4 DIAGNOSTIX LABORATORY NETWORK		1	48	98%	49
325TH MEDICAL GROUP			49	100%	49
TREE HOUSE PEDIATRICS		39	10	20%	49
MILLENIUM PHYSICIANS GROUP			49	100%	49
CBS LABORATORY		1	48	98%	49
NXGEN MDX		19	30	61%	49
CITRUS MEMORIAL HEALTH SYSTEM LAB		2	47	96%	49

Data through Sep 21, 2020 verified as of Sep 22, 2020 at 09:25 AM

Data in this report are provisional and subject to change.

Reporting lab	Inconclusive	Negative	Positive	Percent positive	Total
QUEST TAMPA (NEW YORK ELR)		37	12	24%	49
SUNCOAST COMMUNITY HEALTH CENTERS PEDIATRICS		7	41	85%	48
GENESIS DIAGNOSTICS			48	100%	48
TRADITION MEDICAL CENTER LABORATORY		21	27	56%	48
NEW YORK STATE ELR - WHITE PLAINS HOSPTIAL CENTER LAB		47			47
LAB CORP TAMPA			47	100%	47
VHA PUBLIC HEALTH REFERENCE LABORATORY- PALO ALTO		27	20	43%	47
INTERNAL LAB		41	6	13%	47
VENICE REGIONAL MEDICAL LAB SERVICES			47	100%	47
SEASIDE HEALTH AND REHABILITATION CENTER		1	45	98%	46
NEW YORK STATE ELR - STONY BROOK UNIVERSITY MEDICAL CENTER		42	4	9%	46
H LEE MOFFITT CANCER CENTER MICRO		46			46
EAST MANATEE FAMILY	1	1	44	96%	46
NEW YORK STATE ELR - UNIVERSITY HOSPITAL, STONY BROOK SOUTHAMPTON		44	1	2%	45
HEALTH FIRST-PALM BAY		1	44	98%	45
ALLIANCE OF PHYSICIANS AGAINST COVID-19			44	100%	44
GRAVITY DIAGNOSTICS, LLC		13	31	70%	44
MINUTECLINIC DIAGNOSTIC OF RHODE ISLAND, LLC #729		42	2	5%	44
GATEWAY/ADVENT CENTRA CARE			43	100%	43
QUEST DIAGNOSTICS-N ST PETERSBURG-5TH			43	100%	43
HUNTSVILLE HOSPITAL LABORATORY		33	10	23%	43
DEVANSH LAB WERKS INC		34	9	21%	43
BIOREFERENCE LABORATORIES	1	25	17	40%	43
BAPTIST MEDICAL PLAZA AT TAMIAMI TRAIL		33	10	23%	43
VIERA HOSPITAL			43	100%	43
EGLIN REGIONAL MEDICAL CENTER		4	39	91%	43
APP-UNIPATH, LLC		42	1	2%	43
BRANCH MEDICAL CLINIC			43	100%	43
LAB CORP RTP	1	2	39	93%	42
BENTON PEDIATRICS INC		31	11	26%	42
NEW YORK STATE ELR - WESTCHESTER MEDICAL CENTER		42			42
NEW YORK STATE ELR - QUEST DIAGNOSTICS NICHOLS		39	2	5%	41
AMERICA FAMILY CARE		23	18	44%	41
FAST TRACK URGENT CARE CENTER - WESLEY CHAPEL			41	100%	41
GRAVITY DIAGNOSTICS		17	24	59%	41
BAYFRONT HEALTH PORT CHARLOTTE			41	100%	41
FLORIDA HOSPITAL NEW SMYRNA		4	37	90%	41
LABCORP OF AMERICA	2	15	24	59%	41
CHILDREN'S HOSPITAL OF ALABAMA		40			40
CENTRA CRARE POINCIANA		19	21	53%	40
COMMUNITY HEALTH CENTERS OF PINELLAS, INC.			40	100%	40
VENICE REGIONAL MEDICAL CENTER			39	100%	39
SIGNATURE HEALTHCARE OF NORTH FLORIDA		38	1	3%	39
ALLIANCE PEDIATRICS		24	15	38%	39
ST VINCENT'S BIRMINGHAM LABORATORY		38	1	3%	39
DIAGNOSTIC LABORATORY OF OKLAHOMA		33	5	13%	38

Data through Sep 21, 2020 verified as of Sep 22, 2020 at 09:25 AM

Data in this report are provisional and subject to change.

Reporting lab	Inconclusive	Negative	Positive	Percent positive	Total
GENPATH			38	100%	38
SANFORD LABORATORIES		31	7	18%	38
LABFIRST - DEPARTMENT OF PATHOLOGY		37	1	3%	38
LAB PLUS, LLC AT SAINT THOMAS WEST HOSPITAL		29	9	24%	38
CLINICAL RESEARCH SEQUENCING PLATFORM		7	31	82%	38
FLORIDA HOSPITAL MEDICAL GROUP		35	3	8%	38
BAPTIST MEDICAL PLAZA AT PALMETTO BAY		27	11	29%	38
MEDICAL DIAGNOSTIC LAB		2	35	95%	37
VAMC			37	100%	37
FLORIDA GULF COAST UNIVERSITY			36	100%	36
NEW YORK STATE ELR - CATHOLIC HEALTH SYSTEM DEPT LABORATORY		35	1	3%	36
BAPTIST HEALTH URGENT CARE AT UNIVERSITY CENTRE		25	10	29%	35
QDX PATHOLOGY SERVICES		24	11	31%	35
ASSOCIATED CLINICAL LABORATORIES		34	1	3%	35
ST. CLOUD MEDICAL GROUP		35			35
CAPITAL REGIONAL MEDICAL CENTER		2	33	94%	35
IRL		4	31	89%	35
TIDE LABORATORIES		21	14	40%	35
FINLAY CLINICAL LABORATORY INC		26	8	24%	34
EXPERTUS LABORATORIES INC		13	21	62%	34
ADVENTHEALTH MEDICAL GROUP		32	2	6%	34
ELLENTON PEDIATRICS		31	3	9%	34
BAYSHORE DIAGNOSTICS		32	2	6%	34
QUEST DIAGNOSTIC CLINICAL LABORATORIES		31	3	9%	34
SANDY RIDGE CENTER FOR REHABILITATION AND HEALING		33			33
NEIGHBORHOOD MEDICAL CENTER		31	2	6%	33
BREVARD HEALTH ALLIANCE			33	100%	33
DESOTO MEMORIAL HOSPITAL LAB			33	100%	33
CLINICAL PATHOLOGY LABS		1	32	97%	33
QUEST DIAGNOSTICS NICHOLS INSTITUTE- LPP		3	30	91%	33
ADVENTHEALTH CENTRA CARE LEE ROAD		20	13	39%	33
PPD	2	26	5	15%	33
ADVENTHEALTH PALM COAST			32	100%	32
NIGHT LITE PEDIATRICS WINTER GARDEN		17	15	47%	32
GOLDEN GATE FAMILY CLINIC		1	31	97%	32
SANTA ROSA MEDICAL GROUP - DR MICHAEL BARBER		23	9	28%	32
NORTH FLORIDA PEDIATRICS		1	31	97%	32
ST. MARYS MEDICAL CENTER		1	30	97%	31
QUEST DIAGNOSTICS-VERO BEACH-37TH ST		31			31
SMA LAB		4	27	87%	31
VA		15	16	52%	31
JAMES A. HALEY VETERANS' HOSPITAL			31	100%	31
NEXT MOLECULAR ANALYTICS		1	30	97%	31
NEW YORK STATE ELR - NEWYORK-PRESBYTERIAN/QUEENS DIAGNOSTIC		30	1	3%	31
BAPTIST MEDICAL PLAZA AT CORAL GABLES URGENT CARE		21	9	30%	30
VAVA PARTNERS LLC		3	27	90%	30

Data through Sep 21, 2020 verified as of Sep 22, 2020 at 09:25 AM

Data in this report are provisional and subject to change.

Reporting lab	Inconclusive	Negative	Positive	Percent positive	Total
LAB			30	100%	30
QUEST DIAGNOSTIC INC	1	3	26	87%	30
ADVENTHEALTH CENTRA CARE WINTER PARK		7	23	77%	30
RDX BIOSCIENCE,			30	100%	30
KENDALL REGIONAL MEDICAL CENTER LAB	3		27	90%	30
BAPTIST MEDICAL PLAZA AT PEMBROKE PINES		27	3	10%	30
DICKERT		26	4	13%	30
EMERALD COAST URGENT CARE		12	18	60%	30
CONSULATE HEALTHCARE OF KISSIMMEE		29	1	3%	30
SEMINOLE COUNTY HEALTH DEPARTMENT		28	1	3%	29
P4CLINICAL P4CLINICAL	3	2	24	83%	29
BAYFRONT HEALTH SPRING HILL		1	28	97%	29
HEALTH FIRST CAPE CANAVERAL HOSPITAL			29	100%	29
SUNCOAST OPTIMAL WELLNESS			29	100%	29
ST FRANCIS HOSPITAL		23	6	21%	29
QUEST DIAGNOSTICS INC.			29	100%	29
AMELIA MEDICAL CARE			29	100%	29
SOUTH GEORGIA MEDICAL CENTER		23	6	21%	29
INTERLAB		1	27	96%	28
TGH		1	27	96%	28
DOH-WEST PALM BEACH BRANCH LABORATORY			28	100%	28
SPECTOR SCIENTIFIC LAB			28	100%	28
WUESTHOFF MEMORIAL HOSPITAL			28	100%	28
NORTH SHORE UNIVERSITY HOSPITAL LABORATORY		26	2	7%	28
CENTRA CARE – AZALEA PARK			28	100%	28
ADVENT HEALTH FISH MEMORIAL		2	26	93%	28
PRIDE DIAGNOSTICS		21	6	22%	27
SOFT CELL LABORATORIES		25	2	7%	27
LECONTE MEDICAL CENTER LAB		21	6	22%	27
EMERALD COAST URGENT CARE, LLC		18	9	33%	27
SUNCOAST LABS			27	100%	27
FHMG_CTR FOR SENIOR HEALTH		22	5	19%	27
MANOR AT CARPENTERS		26			26
BAPTIST HEALTH URGENT CARE AT PINECREST		22	4	15%	26
GENEDX		20	6	23%	26
CDC		17	9	35%	26
ST. ANTHONY'S HOSPITAL			26	100%	26
NEW YORK STATE ELR - ROCHESTER GENERAL HOSPITAL LABORATORY		25	1	4%	26
OAKTREE HEALTHCARE			25	100%	25
CENTRA CARE CONWAY			25	100%	25
AHSE ROP		25			25
IPSUM DIAGNOSTICS			25	100%	25
FLORIDA DEPARTMENT OF HEALTH IN POLK COUNTY		25			25
NEW YORK STATE ELR - ERIE COUNTY MEDICAL CTR CLINICAL LABS		25			25
MOLECULAR TESTING LABS			25	100%	25
POPLAR HEALTHCARE PLLC	1	10	14	56%	25

Data through Sep 21, 2020 verified as of Sep 22, 2020 at 09:25 AM

Data in this report are provisional and subject to change.

Reporting lab	Inconclusive	Negative	Positive	Percent positive	Total
MOLECULAR DIAGNOSTICS		1	23	96%	24
POINT WASHINGTON MEDICAL CLINIC			24	100%	24
LABORATORY DYNAMICS		20	4	17%	24
BAPTIST MEDICAL PLAZA AT BRICKELL		19	5	21%	24
DOCTOR'S IN HOUSE LABORATORY			24	100%	24
CONNECTICUT DEPARTMENT OF HEALTH		22	2	8%	24
MONCRIEF ARMY HEALTH CLINIC			24	100%	24
FIRST CHOICE URGENT CARE			23	100%	23
NEW YORK STATE ELR - LENOX HILL HOSPITAL		21	2	9%	23
MED FAST URGENT CARE CENTER			23	100%	23
PATRICK AIR FORCE BASE		1	22	96%	23
ST VINCENTS MEDICAL CENTER RIVERSIDE NURSING		4	19	83%	23
CITRUS HEALTH AND REHAB		7	16	70%	23
MINI ER AND URGENT CARE		1	22	96%	23
MINUTECLINIC DIAGNOSTIC OF SOUTH CAROLINA, LLC		23			23
UNIVERSITY ALABAMA		23			23
TRUGENX			23	100%	23
CENTRA CARE- WINTER GARDEN		2	21	91%	23
AVENTIS BIO-SERVICES CTL		23			23
FHMG LAKE MARY PEDS		22	1	4%	23
NEW YORK STATE ELR - WILSON MEMORIAL REGIONAL MEDICAL CENTER		22	1	4%	23
EXPRESS GENE MOLECULAR DIAGNOSTICS LABORATORY		1	21	95%	22
ST. JOSEPH'S HOSPITAL NORTH			22	100%	22
NCF DIAGNOSTICS & DNA TECHNOLOGIES LAB		3	19	86%	22
EGL GENETIC DIAGNOSTICS		1	21	95%	22
PENNSYLVANIA DEPT OF HEALTH		19	3	14%	22
OUT OF STATE		14	8	36%	22
MIAMI BEACH COMMUNITY HEALTH CENTER			22	100%	22
ADVENTHEALTH CENTRA CARE DELAND			22	100%	22
HEALTH FIRST-VIERA HOSPITAL		1	21	95%	22
MOBILE DIVISION LABORATORY		7	15	68%	22
ADVENT HEALTH CENTRA CARE - EAST ORLANDO		5	17	77%	22
WUESTHOFF MEDICAL CENTER-MELBOURNE			21	100%	21
LEE MEMORIAL HEALTH PARK LAB			21	100%	21
BROWARD HEALTH CORAL SPRINGS EPIDEMIOLOGY DEPT			21	100%	21
NEW YORK STATE ELR - QUEST DIAGNOSTICS INCORPORATED		18	3	14%	21
DOCTORS MEMORIAL FAMILY MEDICINE			21	100%	21
PRECISION HEALTH SOLUTIONS LAB			21	100%	21
LABCORP - MIAMI		4	17	81%	21
MAGNOLIA DIAGNOSTIC			21	100%	21
THE TERRACE OF JACKSONVILLE		2	19	90%	21
PARAMOUNT URGENT CARE - OVIEDO		3	18	86%	21
HIGHLANDS MEDICAL CENTER		20			20
VISITING PHYSICIANS ASSOCIATION LABORATORY		18	2	10%	20
NEW YORK STATE ELR - SARATOGA HOSPITAL LABORATORY		19	1	5%	20
JACKSON HEALTH SYSTEM			20	100%	20

Data through Sep 21, 2020 verified as of Sep 22, 2020 at 09:25 AM

Data in this report are provisional and subject to change.

Reporting lab	Inconclusive	Negative	Positive	Percent positive	Total
ACCURATE DIAGNOSTIC LAB		19	1	5%	20
LONGWOOD FAMILY PRACTICE		20			20
SUNQUEST		2	18	90%	20
EMPIRE CITY LABORATORIES INC		1	19	95%	20
PARRISH MEDICAL CENTER		1	19	95%	20
ST. CLOUD HOSPITAL		20			20
SENIOR HEALTH OF WINTER PARK DUNDEE		20			20
ASSOCIATED PATHOLOGISTS		16	4	20%	20
BAPTIST HEALTH URGENT CARE AT KENDALL LAKES		15	5	25%	20
Diatherix Laboratories, LLC		10	10	50%	20
EAST ALABAMA MEDICAL CENTER LABORATORY		14	6	30%	20
MAYO CLINIC LABS - ROCHESTER SUPERIOR DRIVE		2	17	89%	19
INTEGRATED REGIONAL LABORATORIES - LARGO			19	100%	19
ADVENTHEALTH CENTRA CARE CITRUS PARK			19	100%	19
CAREFAST+		15	4	21%	19
TITUSVILLE/ADVENT CENTRA CARE			19	100%	19
MED HEALTH SERVICES		18	1	5%	19
LABORATORY OF FLORIDA			19	100%	19
DOCTORS MEMORIAL HOSPITAL		8	11	58%	19
TPCA CLINICAL LABORATORIES		15	3	17%	18
SUNTREE INTERNAL MEDICINE		18			18
MINUTECLINIC DIAGNOSTIC OF RHODE ISLAND, LLC #1544		17	1	6%	18
MADISON CORE LABORATORIES		17	1	6%	18
NEW YORK STATE ELR - NEW YORK CITY DEPARTMENT OF HEALTH & MENTAL		17	1	6%	18
Point of Care Testing			18	100%	18
TIMBERRIDGE NURSING HOME & REHAB			18	100%	18
AMEERAH LABS			18	100%	18
ADVENTHEALTH CENTRA CARE DAYTONA BEACH		2	16	89%	18
BAPTIST PRIMARY CARE		9	9	50%	18
LAB INTERMARKET FACILITY LAB			18	100%	18
NEW YORK STATE ELR - BRONX LEBANON HOSPITAL-MEDICAL CENTER		17	1	6%	18
INTERCOASTAL MEDICAL GROUP			18	100%	18
PALO ALTO VA MEDICAL CENTER		1	17	94%	18
STONE WASH CLINICAL LABORATORIES		2	16	89%	18
LABCORP INC		5	13	72%	18
XPRESS WELLNESS URGENT CARE			18	100%	18
NEW YORK STATE ELR - BROOKDALE UNIVERSITY HOSPITAL		17	1	6%	18
NADAL PEDIATRICS - VICTORIA STREET (3385)		4	14	78%	18
AMERICAN HEALTH ASSOCIATES OF TAMPA		2	15	88%	17
QUEST DIAGNOSTICS NICHOLS INSTITUTE - SJC (LPP)		12	5	29%	17
WATSON CLINIC LLP SOUTH			17	100%	17
PATHGROUP			17	100%	17
SEVEN RIVERS REGIONAL MEDICAL CENTER		4	13	76%	17
MD LABS		5	12	71%	17
ARCPOINT LABS - BIRMINGHAM		11	6	35%	17
PRIMECARE OF DOTHAN		13	4	24%	17

Data through Sep 21, 2020 verified as of Sep 22, 2020 at 09:25 AM

Data in this report are provisional and subject to change.

Reporting lab	Inconclusive	Negative	Positive	Percent positive	Total
CLEVELAND CLINIC FOUNDATION		9	8	47%	17
REDITUS LABORATORIES			17	100%	17
DOH		5	12	71%	17
FLORIDA DEPARTMENT OF HEALTH		10	7	41%	17
TYNDALL AFB			17	100%	17
SIGNATURE HEALTHCARE AT THE COURTYARD		15	2	12%	17
COASTAL URGENT CARE		7	9	56%	16
CONSOLIDATED LAB SERVICES		8	8	50%	16
PARK WEST MEDICAL CENTER		15	1	6%	16
MD 365 MEDICAL CARE PLLC		16			16
LABCORP - CLEARWATER		3	13	81%	16
JACKSON NORTH MEDICAL CENTER		2	14	88%	16
HUNTINGTON HOSPITAL LABORATORY		15	1	6%	16
FAST TRACK URGENT CARE CENTER - SEMINOLE			16	100%	16
NEW YORK STATE ELR - VASSAR BROTHERS MEDICAL CENTER LABORATORY		16			16
VILLAGE DOCTORS		11	5	31%	16
ORLANDO HEALTH		2	13	87%	15
DELRAY MEDICAL CENTER LAB		1	14	93%	15
DIATHERIX		13	2	13%	15
QUEST DIAGNOSTICS INCORPORATED			15	100%	15
ADVENTHEALTH CENTRA CARE TEMPLE TERRACE			15	100%	15
ADVENTHEALTH CENTRA CARE WINTER GARDEN		1	14	93%	15
URGENT CARE CLINIC OF LINCOLN		14	1	7%	15
UNIVERSITY OF MIAMI HEPATOLOGY DIAGNOSTIC LABORATORY			15	100%	15
MINUTE CLINIC LLC #2216		14	1	7%	15
ADVENT HEALTH NEW SMYRNA BEACH			15	100%	15
MEDCOMP SCIENCES			15	100%	15
SOUTHERN LABORATORY			15	100%	15
UVMMC MICROBIOLOGY		14	1	7%	15
TROY REGIONAL MEDICAL CENTER		9	6	40%	15
UPMC CHAUTAUQUA AT WCA LABORATORY		15			15
PECONIC BAY MEDICAL CENTER LABORATORY		13	2	13%	15
QUOTIENT SCIENCES			15	100%	15
STATEN ISLAND UNIVERSITY HOSPITAL-POUCH		15			15
QUESTDIAGNOSTICS INCORPORATED		1	14	93%	15
DEPARTMENT OF VETERANS AFFAIRS MEDICAL CENTER			15	100%	15
ISLAND COAST PEDIATRICS PA		15			15
PHYSICIANS STAT			15	100%	15
NEW YORK STATE ELR - ST PETER'S BENDER LABORATORY		15			15
FAST TRACK URGENT CARE CENTER - TYRONE			14	100%	14
PHOSPHORUS DIAGNOSTICS		12	2	14%	14
POARCH BANC CREEK INDIANS TRIBAL HEALTH DEPARTMENT			14	100%	14
ADVENT HEALTH CENTRA CARE- KID'S CARE		12	2	14%	14
LAKELAND REGIONAL HEALTH LAKE MIRIAM			14	100%	14
MILLENNIUM PHYSICIAN GROUP LCC			14	100%	14
CVS PHARMACY			14	100%	14

Data through Sep 21, 2020 verified as of Sep 22, 2020 at 09:25 AM

Data in this report are provisional and subject to change.

Reporting lab	Inconclusive	Negative	Positive	Percent positive	Total
WHITE WILSON MEDICAL CENTER CLINIC			14	100%	14
ADVENTHEALTH CENTRE CARE - KISSIMMEE			14	100%	14
BIODESIX, INC.		10	4	29%	14
WELLNOW URGENT CARE PC		14			14
HEALTH CENTRAL HOSPITAL			14	100%	14
CENTRA CARE - SAND LAKE			13	100%	13
MONTEFIORE NEW ROCHELLE HOSPITAL		13			13
MINUTECLINIC #4760		13			13
BAPTIST SOUTH MEDICAL CENTER		2	11	85%	13
BAPTIST HEALTH URGENT CARE AT WESTON		11	2	15%	13
NEW YORK STATE ELR - LABORATORY ALLIANCE OF CENTRAL NEW		13			13
MAKO MEDICAL LABORATORIES		1	12	92%	13
ADVENTHEALTH ZEPHYRHILLS			13	100%	13
SOUTHEAST FAMILY HEALTHCARE CENTER			13	100%	13
TALLAHASSEE PRIMARY CARE ASSOC, PA		12	1	8%	13
ADVANCED URGENT CARE		11	2	15%	13
JAMES A HALEY VETERAN'S HOSPITAL			13	100%	13
NEW YORK STATE ELR - LOURDES HOSPITAL INC		13			13
XERA MED RESEARCH			13	100%	13
LAKE CITY VETERANS HOSPITAL			13	100%	13
CLINICAL LABORATORY SERVICES			13	100%	13
NEW YORK STATE ELR - GOOD SAMARITAN HOSPITAL LABORATORY		13			13
WESTPAC LABS		1	12	92%	13
BAPTIST MEDICAL PLAZA AT DAVIE URGENT CARE CENTER		10	3	23%	13
FLORIDA STATE HOSPITAL			13	100%	13
PRMG - EAST NAPLES		7	5	42%	12
LEON CHD		12			12
BROWARD DIALYSIS			12	100%	12
LINCOLN DIAGNOSTIC LAB		12			12
UNIVERSITY HILLS HEALTH AND REHABILITATION CENTER		10	2	17%	12
FLORIDA DEPT OF HEALTH		4	8	67%	12
ASCENSION ST. VINCENT'S PRIMARY CARE			12	100%	12
SHELBY COUNTY HEALTH CARE CORPORATION		9	3	25%	12
NITE LITE PEDIATRICS - PORT ST. LUCIE		6	6	50%	12
LIFE CARE CENTER OF WINTER HAVEN			12	100%	12
CVS PHARMACY, INC DBA CVS/PHARMACY #5685		12			12
AMERICAN ESOTERIC LABORATORIES			12	100%	12
UNIVERSITY OF WEST FLORIDA STUDENT HEALTH SERVICES			12	100%	12
LABCORP BURLINGTON CYTO		9	3	25%	12
BAPTIST HEALTH URGENT CARE AT SAWGRASS		12			12
TOTAL RENAL LABORATORIES INC		7	5	42%	12
DYNAMIC DNA LAB		1	11	92%	12
WIMAUMA COMMUNITY HEALTH CENTER		6	6	50%	12
SOLARIS HEALTHCARE OSCEOLA		11	1	8%	12
CANTON-POTSDAM HOSPITAL LABORATORY		12			12
SPECIALITY LABORATORIES,INC		11	1	8%	12

Data through Sep 21, 2020 verified as of Sep 22, 2020 at 09:25 AM

Data in this report are provisional and subject to change.

Reporting lab	Inconclusive	Negative	Positive	Percent positive	Total
TEN HEALTHCARE		2	10	83%	12
EVERLYWELL		7	5	42%	12
ACHS		2	9	82%	11
MINUTE CLINIC INCORPORATE		10	1	9%	11
ADVENT HEALTH SEBRING			11	100%	11
FUNGAL REFERENCE LABORATORY		11			11
ADVENTHEALTH PEDIATRICS/LAKE MARY PEDS		10	1	9%	11
FLORIDA COMMUNITY HEALTH CENTER OF ST. LUCIE			11	100%	11
NEW YORK STATE ELR - NORTH CENTRAL BRONX HOSP		10	1	9%	11
PERSONALIZED GENETIC TESTING			11	100%	11
AFC URGENT CARE		2	9	82%	11
ANGEL KIDS PEDIATRICS-BARTRAM PARK		10	1	9%	11
NEW YORK PRESBYTERIAN - ALLEN HOSPITAL		11			11
NEW YORK STATE ELR - SOUTHSIDE HOSPITAL NORTHWELL HEALTH LABORATORY		10	1	9%	11
BIO-REFERENCE LABORATORIES			11	100%	11
POCONO MEDICAL CENTER		11			11
EXOSOME DIAGNOSTICS		11			11
NORTHWELL HEALTH PLAINVIEW HOSPITAL LABORATORY		9	2	18%	11
CENTRA CARE-LBV			11	100%	11
BAYCARE OUTREACH LABORATORY SERVICES		1	10	91%	11
PARAMOUNT URGENT CARE - ORLANDO		1	10	91%	11
NEW YORK STATE ELR - JACOBI MEDICAL CENTER		11			11
ESCAMBIA COMMUNITY CLINIC			11	100%	11
UNIVERSITY MEDICAL CENTER SUITES		7	4	36%	11
INDIAN RIVER MEDICAL CENTER		11			11
PALM BEACH PATHOLOGY		9	2	18%	11
PROMEDICA LABORITORIES		10	1	9%	11
UNIV OF MIAMI			10	100%	10
MEDONE URGENT CARE AT ST. AUGUSTINE			10	100%	10
HEALTHQUEST LABORATORIES		3	7	70%	10
ANGEL KIDS PEDIATRICS-BEACH BLVD		9	1	10%	10
PINELLAS COUNTY HEALTH DEPARTMENT		2	8	80%	10
MEDICAL LABORATORY DIAGNOSTICS			10	100%	10
NEW JERSEY DEPARTMENT OF HEALTH COMMUNICABLE DISEASE SERVICE		3	7	70%	10
NEW YORK STATE ELR - HUDSON VALLEY HOSPITAL CENTER LABORATORY		9	1	10%	10
BAPTIST HEALTH URGENT CARE MIAMI BEACH		7	3	30%	10
MINUTECLINIC DIAGNOSTIC OF RHODE ISLAND, LLC #212		10			10
BROAD INSTITUTE CLINICAL SEQUENCING RESEARCH PLATFORM		8	2	20%	10
PARKWEST MEDICAL CENTER		9	1	10%	10
KEY PRIMARY CASE			10	100%	10
SANFORD MOBILE LAB		8	2	20%	10
BROWARD HEALTH CARE			10	100%	10
SOUTHEAST ALABAMA MEDICAL CENTER			10	100%	10
KEYS MEDICAL GROUP			10	100%	10
BioReference Laboratories, Inc			10	100%	10
UMHC/SYLVESTER AT KENDALL		1	9	90%	10

Data through Sep 21, 2020 verified as of Sep 22, 2020 at 09:25 AM

Data in this report are provisional and subject to change.

Reporting lab	Inconclusive	Negative	Positive	Percent positive	Total
BOZEMAN HEALTH DEACONESS HOSPITAL		7	3	30%	10
NEW YORK STATE ELR - JAMAICA HOSPITAL MEDICAL CENTER		10			10
NEW YORK STATE ELR - LONG ISLAND JEWISH MED CTR		10			10
SUNPATH-MDL		3	7	70%	10
GLEN OAKS HEALTH AND REHABILITATION CENTER			10	100%	10
LAKE BALDWIN CBOC		9	1	10%	10
ADVENTHEALTH CENTRA CARE ORMOND BEACH			10	100%	10
ACADIAN DIAGNOSTIC LABORATORIES		8	2	20%	10
BAYCARE LABORATORIES		1	9	90%	10
MAINSTREET FAMILY CARE		1	9	90%	10
CORE LABORATORY		1	9	90%	10
LAKE MARY KIDS CENTRA CARE			10	100%	10
NEW YORK STATE ELR - CATHOLIC HEALTH SERVICES REGIONAL LABORATORY		8	2	20%	10
CENTRA CARE KIDS WINTER PARK			9	100%	9
PCB CLINIC		1	8	89%	9
UNIVERSITY OF MIAMI		1	8	89%	9
BIOFIRE		1	8	89%	9
FLORIDA PEDIATRICS			9	100%	9
FLORIDA DEPARTMENT OF HEALTH IN LAKE COUNTY		3	6	67%	9
GENUS3		3	6	67%	9
PATHOGENIUS LABORATORIES		2	7	78%	9
GCPM MANUAL MICROBIOLOGY		1	8	89%	9
ROLLINS COLLEGE WELLNESS CENTER			9	100%	9
SANTA ROSA HMA PHYS MGMT		9			9
MASSACHUSETTS GENERAL HOSPITAL		1	8	89%	9
BAY CARE OCCUPATIONAL CLINIC			9	100%	9
BAY PINES VA		1	8	89%	9
COMMUNITY HEALTH CENTER		2	7	78%	9
FLORIDA HOSPITAL LABS			9	100%	9
ST VINCENT'S EAST LABORATORY		8	1	11%	9
WOLFSON (USE BAPTIST)			9	100%	9
PALM BAY URGENT CARE			9	100%	9
MICHIGAN DEPARTMENT OF HEALTH AND HUMAN SERVICES			9	100%	9
AMERICAN FAMILY CARE			9	100%	9
NORTH CAROLINA DEPARTMENT OF HEALTH & HUMAN SERVICES			9	100%	9
MOUNT DORA PEDIATRICS		8	1	11%	9
CREATIVE TESTING SOLUTIONS		3	6	67%	9
MHHS All Lab Subsection		9			9
ST ELIZABETH MEDICAL CENTER LABORATORY		8	1	11%	9
CENTURY HEALTH AND REHABILITATION CENTER			9	100%	9
ST CATHERINE OF SIENA HOSPITAL		9			9
FLORIDA DEPARTMENT OF HEALTH IN HILLSBOROUGH COUNTY			9	100%	9
LEE MEMORIAL LAB GULF COAST	2		6	75%	8
SPORTS DRUG TESTING LABORATORY			8	100%	8
ADVENTHEALTH CENTRA CARE - HUNTERS CREEK			8	100%	8
Maury Regional Hospital		5	3	38%	8

Data through Sep 21, 2020 verified as of Sep 22, 2020 at 09:25 AM

Data in this report are provisional and subject to change.

Reporting lab	Inconclusive	Negative	Positive	Percent positive	Total
LONGLEAF DIAGNOSTIC LABORATORIES		2	6	75%	8
EXECUTIVE MEDICAL SERVICES		8			8
PRATTVILLE BAPTIST HOSPITAL		7	1	13%	8
AIM LABORATORIES			8	100%	8
GRAND ST PAUL CVS		8			8
LEHIGH VALLEY HOSPITAL		3	5	63%	8
CHEMISYS LABORATORIES			8	100%	8
FLORIDA HOSPITAL		2	6	75%	8
NATIONS BEST FAMILY HEALTH CARE			8	100%	8
DALE MEDICAL CENTER		4	4	50%	8
NEWYORK-PRESBYTERIAN/ LAWRENCE HOSPITAL LABORATORY		8			8
DOCTOR'S IN HOUSE LAB			8	100%	8
ARNOT OGDEN MEDICAL CENTER LABORATORY		8			8
BAYONET POINT MEDICAL CENTER			8	100%	8
LAKE WALES MEDICAL CENTER INC			8	100%	8
ROCKLEDGE		1	7	88%	8
APPLE DIAGNOSTICS LAB		3	5	63%	8
ST. JOSEPH HOSPITAL AND HEALTH CARE INC.			8	100%	8
THE COMMONWEALTH OF MASSACHUSETTS			8	100%	8
ST JOSEPH HOSPITAL		7	1	13%	8
NEW YORK STATE ELR - JAMES J PETERS VA MEDICAL CENTER		6	2	25%	8
NEW YORK STATE ELR - BROOKLYN HOSPITAL CENTER DOWNTOWN CAMPUS		8			8
BIOREFERENCE LABORATORIES, INC.		6	2	25%	8
BAYFRONT MEDICAL		6	2	25%	8
CVS PHARMACY # 10423		7	1	13%	8
GENEUS DIAGNOSTICS			8	100%	8
STATE LAB		1	7	88%	8
NEW YORK STATE ELR - ELMHURST HOSPITAL CENTER		7	1	13%	8
X-GENE MOLECULAR LABS		1	7	88%	8
SYLVESTER AT PLANTATION LABORATORY		7	1	13%	8
UNIVERSITY HOSPITAL - STONY BROOK EASTERN		8			8
TRUE HEALTH DIAGNOSTICS		1	6	86%	7
UNIPATH			7	100%	7
LAB CORP OF AMERICA		2	5	71%	7
UF HEALTH NORTH JACKSONVILLE			7	100%	7
CLEVELAND CLINIC			7	100%	7
ORMOND BEACH CENTRA CARE			7	100%	7
LAKELAND REGIONAL HEALTH			7	100%	7
LABCORP - NAPLES		1	6	86%	7
ALTAMONTE PEDIATRIC ASSOCIATES		7			7
LABCORP - BRANDON		3	4	57%	7
ORLANDO HEALTH EMERGENCY DEPARTMENT AND MEDICAL		7			7
HEALTHMARK REGIONAL HOSPITAL LAB		3	4	57%	7
MEDEMERGE		6	1	14%	7
FLORIDA HOSPITAL KISSIMMEE		4	3	43%	7
INTERMOUNTAIN CENTRAL LAB		1	6	86%	7

Data through Sep 21, 2020 verified as of Sep 22, 2020 at 09:25 AM

Data in this report are provisional and subject to change.

Reporting lab	Inconclusive	Negative	Positive	Percent positive	Total
QUE		4	3	43%	7
DEPARTMENT OF VETERANS AFFAIRS ORLANDO MEDICAL CENTER			7	100%	7
FLORIDA CLINICAL LAB			7	100%	7
WALGREENS #03413		5	2	29%	7
PRECISION GENETICS			7	100%	7
NORTH BAY HOSPITAL			7	100%	7
BAYCARE MEDICAL GROUP INC			7	100%	7
LEE COUNTY HEALTH DEPARTMENT		4	3	43%	7
NO NAME		5	2	29%	7
CENTRA CARE – APOPKA			7	100%	7
CENTRA CARE - LAKE NONA		1	6	86%	7
ARCHBOLD MEMORIAL HOSPITAL/LAB		3	4	57%	7
ADVENTHEALTH CENTRA CARE ORANGE CITY			7	100%	7
ABBOTT			7	100%	7
RICHMOND UNIVERSITY MEDICAL CENTER		5	1	17%	6
NEW YORK STATE ELR - LONG ISLAND JEWISH VALLEY STREAM		6			6
NORTH OKALOOSA PHYSICIAN GROUP		6			6
SAMARITAN MEDICAL CENTER		6			6
WATAUGA MEDICAL CENTER		4	2	33%	6
BOCA RATON REGIONAL HOSPITAL LAB			6	100%	6
LABCORP DIAGNOSTICS-MIAMI		2	4	67%	6
NICHOLS INSTITUTE QUEST DIAGNOSTICS	1	2	3	50%	6
FLORIDA WOMAN CARE LABORATORY			6	100%	6
BAYFRONT HEALTH PUNTA GORDA			6	100%	6
Cleveland Clinic Laboratories		2	4	67%	6
METRO KNOXVILLE HMA		5	1	17%	6
BAYCARE ALLIANT HOSPITAL			6	100%	6
GENE STREET LABORATORIES, LLC		6			6
TAMIAMI LAB MILLENIUM			6	100%	6
DELAWARE CVS PHARMACY, LLC		6			6
LABCORP NEW PORT RICHEY			6	100%	6
EXPRESS CARE OF BELLEVIEW		6			6
TAYLORVILLE FAMILY MEDICINE		3	3	50%	6
BROOKWOOD BAPTIST MEDICAL CENTER		6			6
BEAUMONT LABORATORY			6	100%	6
COVANCE CENTRAL LABORATORY			6	100%	6
ROCKLEDGE FAMILY HEALTH			6	100%	6
WALGREENS #007354		5	1	17%	6
DOH JACKSONVILLE CENTRAL LABORATORY		3	3	50%	6
CAPITAL HEALTH PLAN LABORATORIES			6	100%	6
HEALTH CARE LABORATORY SERVICES			6	100%	6
LAWTON CHILES HEALTH CENTER		1	5	83%	6
LAB CORPORATION OF AMERICA			6	100%	6
DIACARTA INC.		6			6
DCH REGIONAL MEDICAL CENTER LABORATORY		6			6
ACH			6	100%	6

Data through Sep 21, 2020 verified as of Sep 22, 2020 at 09:25 AM

Data in this report are provisional and subject to change.

Reporting lab	Inconclusive	Negative	Positive	Percent positive	Total
PALMETTO HEALTH ALLIANCE		3	3	50%	6
SHELBY BAPTIST MEDICAL CENTER		2	4	67%	6
MICHIGAN DEPARTMENT OF COMMUNITY HEALTH		1	5	83%	6
TOTAL ACCESS URGENT CARE			6	100%	6
VIRTUA VOORHEES HOSPITAL		4	2	33%	6
VA COMMUNITY CLINIC			5	100%	5
LIFE CARE CITRUS COUNTY			5	100%	5
UNKNOWN LAB			5	100%	5
BAY CARE			5	100%	5
MANATEE PEDIATRICS			5	100%	5
HOLY NAME MEDICAL CENTER		5			5
BLOUNT MEMORIAL HOSPITAL		5			5
LINCOLN MEDICAL AND MENTAL HEALTH CENTER		5			5
BARRY UNIVERSITY STUDENT HEALTH SERVICES		4	1	20%	5
WALGREENS #04834		5			5
WASHINGTON REHABILITATION AND NURSING CENTER		5			5
BROWARD COUNTY HEALTH DEPT.			5	100%	5
MONTEFIORE ST LUKE'S CORNWALL HOSPITAL		4	1	20%	5
OMNICARE PHARMACY OFTEXAS 1, LP DBA OMNICARE		5			5
VRL EUROFINS		3	2	40%	5
MEDRITE		1	4	80%	5
GADSDEN REGIONAL MEDICAL CENTER		5			5
WEST PACIFIC MEDICAL LABORATORY			5	100%	5
MINUTECLINIC DIAGNOSTIC OF TEXAS, LLC #2580		5			5
BIOTECH			5	100%	5
GULF COAST MEDICAL GROUP			5	100%	5
ARCPOINT LABS OF SARASOTA			5	100%	5
ROBERT WOOD JOHNSON HOSPITAL		4	1	20%	5
RIVERSIDE MEDICAL GROUP		4	1	20%	5
AEL KNOXVILLE			5	100%	5
NORTHWESTERN MEMORIAL HOSPITAL			5	100%	5
ONEIDA HEALTHCARE CENTER		5			5
JFK MEDICAL CENTER NORTH LAB			5	100%	5
TMH PHYSICIAN PARTNERS - MONTICELLO		5			5
STATEN ISLAND UNIVERSITY HOSPITAL		5			5
MINUTECLINIC DIAGNOSTIC OF TEXAS, LLC		5			5
LUXOR SCIENTIFIC LLC			5	100%	5
APPALACHIAN REGIONAL HEALTHCARE SYSTEM		4	1	20%	5
CHILDREN'S HOSPITAL OF PHILADELPHIA		5			5
LIFE CARE CENTER OF ALTAMONTE SPRINGS			5	100%	5
MEDFAST URGENT CARE			5	100%	5
SAINT PETER'S UNIVERSITY HOSPITAL		5			5
THOMAS JEFFERSON UNIVERSITY HOSPITAL		4	1	20%	5
UPMC HEALTH SYSTEM		4	1	20%	5
PHELPS HOSPITAL LABORATORY		5			5
ST ANTHONY NORTH			5	100%	5

Data through Sep 21, 2020 verified as of Sep 22, 2020 at 09:25 AM

Data in this report are provisional and subject to change.

Reporting lab	Inconclusive	Negative	Positive	Percent positive	Total
THE VILLAGES CLINICAL LAB		4	1	20%	5
DMH STEINHATCHEE FAMILY MEDICINE		3	2	40%	5
DOCTOR'S IN-HOUSE LAB/COMMUNITY HEALTH CENTERS OF PINELLAS -PINELLAS P			5	100%	5
DOCTORS CLINICAL LABORATORY, INC		4	1	20%	5
COMMUNITY HEALTH OF SOUTH FLORIDA			5	100%	5
XRL SXF REF LAB		5			5
EMERGENCY MEDICAL CENTER			5	100%	5
INDIAN RIVER CHD VERO BEACH		4	1	20%	5
ADVENTHEALTH CENTRA CARE - SAND LAKE			5	100%	5
DORAL URGENT CARE			5	100%	5
COLORADO DEPARTMENT OF PUBLIC HEALTH AND ENVIRONMENT			5	100%	5
CAREWELL 301 - WARWICK			5	100%	5
FRANCES WARDE MEDICAL LABORATORY		2	3	60%	5
SUNCOAST URGENT CARE			5	100%	5
MAINSTREET FAMILY SELECT		1	4	80%	5
ST VINCENT'S CHILTON		4	1	20%	5
FINLAY C. LABORATORY		3	2	40%	5
WADSWORTH CENTER - DAVID AXELROD INSTITUTE		5			5
NORTHSHORE UNIVERSITY HEALTHSYSTEM EVANSTON HOSPITAL LAB			5	100%	5
NEW YORK STATE ELR - BELLEVUE HOSPITAL CENTER DEPARTMENT		5			5
NEW YORK STATE ELR - SAMARITAN HOSPITAL LABORATORY		5			5
COCOA BEACH/ADVENT CENTRA		4			4
SOUTHWESTERN REGIONAL MEDICAL CENTER - TULSA		4			4
ONE MILO		4			4
URGENT CARE TCMA			4	100%	4
QUEST DIAGNOSTIC INC TECHINICAL			4	100%	4
NORTHERN DUTCHESS HOSPITAL LABORATORY		4			4
SONIC REFERENCE LABORATORY			4	100%	4
CAPE REGIONAL MEDICAL CENTER		4			4
WALGREENS #6637		4			4
MINUTECLINIC DIAGNOSTIC OF RHODE ISLAND, LLC #590		4			4
DOCTORS URGENT CARE			4	100%	4
PROMEDICA LABORATORIES		4			4
MEDIPATH			4	100%	4
NAPHCARE, INC.			4	100%	4
DAVITA LABORATORY		4			4
FAMILY HEALTH CENTERS OF SWF LABS		1	3	75%	4
FISHERMEN'S HOSPITAL			4	100%	4
UNIVERSITY OF CHICAGO MEDICAL CENTER LAB			4	100%	4
NEW YORK STATE ELR - ORANGE REGIONAL MEDICAL CENTER LABORATORY		4			4
QUEST DIAGNOSTIC			4	100%	4
NEW YORK STATE ELR - ELLIS HOSPITAL LABORATORY		4			4
CVS			4	100%	4
VA GULF COAST VETERANS HEALTH CARE SYSTEM			4	100%	4
METHODIST MEDICAL CENTER		3	1	25%	4
CELAL GUROL ERBAY, MD			4	100%	4

Data through Sep 21, 2020 verified as of Sep 22, 2020 at 09:25 AM

Data in this report are provisional and subject to change.

Reporting lab	Inconclusive	Negative	Positive	Percent positive	Total
MISSOURI DEPARTMENT OF HEALTH AND SENIOR SERVICES			4	100%	4
BAYCARE OUTREACH LABORATORY HOSPITAL			4	100%	4
MI2297090CV HOLLAND-23D2189684		4			4
IU HEALTH PATHOLOGY			4	100%	4
NEW HAMPSHIRE DEPARTMENT OF HEALTH AND HUMAN SERVICES		3	1	25%	4
AARK LABORATORY		4			4
ST CHARLES HOSPITAL LABORATORY		4			4
INTERMARKET FACILITY			4	100%	4
BETH ISRAEL DEACONESS MEDICAL CENTER			4	100%	4
UCLA HEALTHCARE CLINICAL LABS			4	100%	4
LABCORP - ORLANDO		1	3	75%	4
WOODHULL MEDICAL AND MENTAL HEALTH CTR		4			4
LAKELAND REGIONAL RESPIRATORY CARE CENTER			4	100%	4
ILLINOIS DEPT OF PUBLIC HEALTH LAB - SPRINGFIELD			4	100%	4
MEDONE URGENT CARE CENTER		2	2	50%	4
WALGREENS #06861		4			4
WALGREENS #05398		3	1	25%	4
GENUS DIAGNOSTICS			4	100%	4
ASCENSION ST VINCENT'S SOUTHSIDE			4	100%	4
LIFE CARE CENTER OF JACKSONVILLE			4	100%	4
FLORIDA HOSPITAL ALTAMONTE		2	2	50%	4
DTR LABS		3	1	25%	4
STATEN ISLAND UNIVERSITY HOSPITAL SEGUINE AVE		4			4
WALGREENS #09353		4			4
AURORA DIAGNOSTICS			4	100%	4
BAPTIST MEDICAL CENTER EAST		2	2	50%	4
MEDLOGIC, LLC		1	3	75%	4
CVS PHARMACY, INC DBA CVS/PHARMACY #10581		4			4
ABBOTT NORTHWESTERN HOSPITAL LAB		1	3	75%	4
LAB UNKNOW		4			4
FORT SANDERS REGIONAL LABORATORY		4			4
METROPOLITAN HOSPITAL CENTER		4			4
LABCORP RARITAN		4			4
EISENHOWER ARMY MEDICAL CENTER			4	100%	4
TA LABCORP TAMPA			4	100%	4
CONNECTDX			4	100%	4
LAKE NONA MEDICAL SERVICES		2	2	50%	4
CONEY ISLAND HOSPITAL		4			4
LABCORP-CRYSTAL RIVER		1	3	75%	4
TREASURE COAST URGENT CARE			4	100%	4
IRL MARKET LAB			4	100%	4
NOVANT HEALTH GOHEALTH URGENT CARE-HARRISBURG			4	100%	4
MOLECULAR PATHOLOGY LABORATORY			4	100%	4
Northwell Lab			4	100%	4
UAB		3	1	25%	4
SARNO EXTENDED HOURS			4	100%	4

Data through Sep 21, 2020 verified as of Sep 22, 2020 at 09:25 AM

Data in this report are provisional and subject to change.

Reporting lab	Inconclusive	Negative	Positive	Percent positive	Total
NEW YORK STATE ELR - NEW YORK METHODIST HOSPITAL		4			4
MINUTECLINIC DIAGNOSTIC OF ILLINOIS		4			4
JW PLASTIC SURGERY		2	2	50%	4
PRIMARY CARE OF THE TREASURE COAST			4	100%	4
PRECISION LABS LLC		1	3	75%	4
CAPE COD HOSPITAL			4	100%	4
CVS/PHARMACY #10373		4			4
TANNER MEDICAL CENTER EAST AL		4			4
UNIVERSITY HOSPITAL		2	2	50%	4
RIVERVIEW REGIONAL MEDICAL CENTER		4			4
WALGREENS #11293		4			4
OKLAHOMA STATE UNIVERSITY DIAGNOSTIC LAB			4	100%	4
PEDIATRIC HEALTH CARE ALLIANCE			4	100%	4
COVENIENT CARE MEDICAL CLINIC			4	100%	4
PARROTT MEDICAL CLINIC			4	100%	4
WALGREENS #17132		4			4
COLLIER COUNTY HEALTH DEPT.		2	2	50%	4
NORTH FLORIDA PEDIATRICS-MARIANNA			4	100%	4
NEW YORK STATE ELR - MONTEFIORE MEDICAL CENTER LABORATORIES NORTH		4			4
NEW YORK STATE ELR - NEW YORK PRESBYTERIAN-LOWER MANHATTAN		4			4
UNAVAILABLE/UNKNOWN/NO INFORMATION FOUND			4	100%	4
EXPRESS TESTING-ONE			4	100%	4
WALGREENS NO 09204		4			4
SONORA QUEST LABORATORIES			4	100%	4
QUEST DIAGNOSTICS- MELBOURNE			4	100%	4
TIMBER RIDGE LABORATORY			3	100%	3
WILLIAM A HINTON STATE LABORATORY INSTITUTE		1	2	67%	3
BAY CARE LAB SERVICES/ST. ANTHONY'S HOSPITAL			3	100%	3
SSM HEALTH ST LOUIS MICROBIOLOGY LABORATORY		1	2	67%	3
WALGREENS #10775		3			3
DOH-TAMPA BRANCH LABORATORY (MLK BLVD)			3	100%	3
WALGREENS #06428		3			3
TEXAS DEPARTMENT OF STATE HEALTH SERVICES		1	2	67%	3
HELIX DIAGNOSTICS			3	100%	3
WAKEMED		1	2	67%	3
ADVENTHEALTH CARROLLWOOD			3	100%	3
WALGREENS #5317		3			3
NOVANT HEALTH INPATIENT CARE			3	100%	3
WALGREENS #19348		3			3
QUEST ELR		2	1	33%	3
UAB DIV OF INFECTIOUS DISEASES LAB		3			3
QUATRACOR PLLC		3			3
ADVANCED LAB			3	100%	3
WEST			3	100%	3
WESLEY CHAPEL INTERNAL MEDICINE AND PEDIATRICS			3	100%	3
UNC HOSPITAL/MCLENDON CLINICAL LABORATORIES			3	100%	3

Data through Sep 21, 2020 verified as of Sep 22, 2020 at 09:25 AM

Data in this report are provisional and subject to change.

Reporting lab	Inconclusive	Negative	Positive	Percent positive	Total
ALABAMA DEPARTMENT OF PUBLIC HEALTH		1	2	67%	3
SOLARIS HEALTHCARE PARKWAY		3			3
FLORIDA CLINICAL LABORATORY - BIOREFERENCE LABORATORIES		2	1	33%	3
YOUR FAMILY WALK-IN CLINIC			3	100%	3
SOUTHEASTERN REGIONAL MEDICAL CENTER			3	100%	3
COOPER HOSPITAL/UNIVERSITY MEDICAL		3			3
ST LUKES HOSPITAL LABORATORY		2	1	33%	3
MIAMI CANCER INSTITUTE			3	100%	3
VIRACOR		2	1	33%	3
CHILDREN'S MEDICAL CENTER			3	100%	3
VA OUTPATIENT			3	100%	3
MONROE COUNTY HOSPITAL		2	1	33%	3
CALHOUN LIBERTY HOSPITAL			3	100%	3
MONTEFIORE NYACK HOSPITAL AFFILIATED LABORATORY		3			3
THE UNIVERSITY OF VERMONT MEDICAL CENTER		3			3
WEDGEWOOD HEALTHCARE CENTER			3	100%	3
MINUTECLINIC, LLC #08366		2	1	33%	3
VISTA			3	100%	3
CORAL GABLES HOSPITAL			3	100%	3
CENTRAL FLORIDA HEALTH CARE INC			3	100%	3
UNK		1	2	67%	3
BIO-TECH CLINICAL LABORATORIES			3	100%	3
ADVENT HEALTH LAKE WALES MEDICAL GROUP		2	1	33%	3
MACDILL AIR FORCE BASE		2	1	33%	3
MAYO		1	2	67%	3
ACCESS HEALTH CARE		2	1	33%	3
SIGNATURE CARE PFLUGERVILLE			3	100%	3
SHARP MEMORIAL HOSPITAL MICROBIOLOGY DEPT			3	100%	3
CORE BIO LABS		1	2	67%	3
QUEST DIAGNOSITCS INCORPORATED			3	100%	3
CAPTAIN JAMES A. LOVELL FEDERAL HEALTHCARE CENTER			3	100%	3
ADVENT HEALTH CENTRE CARE			3	100%	3
THE CLINIC OF PEDIATRICS & GI MEDICINE, INC			3	100%	3
GUTHRIE MEDICAL GROUP LABORATORIES		3			3
ADVENTHEALTH CENTRA CARE - KID'S CARE			3	100%	3
INDIANA STATE DEPARTMENT OF HEALTH		1	2	67%	3
CVS SC2297110CV CHARLSTON		3			3
VIRGINIA DIVISION OF CONSOLIDATED LABORATORIES			3	100%	3
KEY WEST HEALTH AND REHAB			3	100%	3
SENTARA NORFOLK GENERAL HOSPITAL CENTRAL LAB			3	100%	3
TELEVISIT MALABAR PEDIATRICS			3	100%	3
ALACHUA COUNTY HEALTH DEPARTMENT			3	100%	3
NORTH BROWARD HOSPITAL DISTRICT HEALTHCARE FOR THE HOMELESS			3	100%	3
DACH MAIN LAB			3	100%	3
MONTANA DEPARTMENT OF PUBLIC HEALTH & HUMAN SERVICES			3	100%	3
MPG JACKSONVILLE ATLANTIC BLVD		1	2	67%	3

Data through Sep 21, 2020 verified as of Sep 22, 2020 at 09:25 AM

Data in this report are provisional and subject to change.

Reporting lab	Inconclusive	Negative	Positive	Percent positive	Total
JACKSON SOUTH COMMUNITY HOSPITAL LAB			3	100%	3
PATIENT FIRST - ALLENTOWN			3	100%	3
GLEN COVE HOSPITAL		3			3
ILLINOIS DEPARTMENT OF PUBLIC HEALTH			3	100%	3
PATIENTS FIRST LAKE ELLA MEDICAL CENTER		3			3
ETHOS LABORATORIES		3			3
PENN MEDICINE PRINCETON MEDICAL CENTER		3			3
INFECTION CONTROL/ EMPHEALTH		2	1	33%	3
HEALTH FIRST IBM-UX			3	100%	3
FAMILY AND INTERNAL MEDICINE AT AVALON PARK		3			3
MADISON HEALTH AND REHAB			3	100%	3
HEALTHY MINORS, LLC.		3			3
NORTH FLORIDA PEDIATRICS JASPER			3	100%	3
NORTHERN LIGHT LABORATORY		1	2	67%	3
PALM BEACH COUNTY HEALTH DEPARTMENT LABORATORY			3	100%	3
PENNSYLVANIA DEPARTMENT OF HEALTH BUREAU OF LABORATORIES			3	100%	3
NORTHERN WESTCHESTER HOSPITAL LABORATORY		3			3
JOHNS HOPKINS MEDICAL LABORATORIES		1	2	67%	3
FELICIDAD MEDICAL CENTER			3	100%	3
ST JOSEPH WOMENS HOSPITAL			3	100%	3
DEACONESS HOSPITAL			3	100%	3
CONSOLIDATED LABORATORY SERVICES			3	100%	3
CPL LABS			3	100%	3
MARYLAND STATE DEPT OF HEALTH	2		1	33%	3
NEW YORK STATE ELR - INSTITUTE OF PATHOLOGY KINGS COUNTY		3			3
NEW YORK STATE ELR - VA NEW YORK HARBOR HEALTHCARE SYSTEM		3			3
COUNTY OF LOS ANGELES			3	100%	3
NORTH NAPLES HOSPITAL RESPIRATORY THERAPY DEPARTMENT			3	100%	3
PRISMA HEALTH MIDLANDS			3	100%	3
LAHEY CLINIC MEDICAL CENTER			3	100%	3
PALMS WEST HOSPITAL			3	100%	3
LABCORP - PALM BEACH GARDENS			3	100%	3
KEY WEST URGENT CARE, INC		3			3
EGL GENETICS DIAGNOSTICS			3	100%	3
GENEVA GENERAL HOSPITAL LABORATORY		3			3
NEW YORK STATE ELR - GLENS FALLS HOSPITAL DEPARTMENT OF PATHOLOGY		3			3
BOCA BIOLISTIC REFERENCE LAB			3	100%	3
AMERICAN FAMILY CARE- ORANGE BEACH			3	100%	3
PONCE THERAPY CARE CENTER			3	100%	3
MARSHALL MEDICAL CENTER SOUTH LAB		2	1	33%	3
LABCORP PHOENIX		1	2	67%	3
MINUTECLINIC DIAGNOSTIC OF TEXAS		3			3
AVANTE ST CLOUD		3			3
BEEBE MEDICAL CENTER LABORATORY		3			3
LIFE CARE CENTER OF HILLIARD			3	100%	3
SCIENTIFIC LABORATORY DIVISION			3	100%	3

Data through Sep 21, 2020 verified as of Sep 22, 2020 at 09:25 AM

Data in this report are provisional and subject to change.

Reporting lab	Inconclusive	Negative	Positive	Percent positive	Total
BARONESS ERLANGER HOSPITAL		3			3
SANFORD SOUTH UNIVERSITY		3			3
MONTANA PUBLIC HEALTH LAB			3	100%	3
MARY IMOGENE BASSETT HOSPITAL COOPERSTOWN		3			3
JOE DIMAGGIO CHILDREN'S HOSPITAL		1	2	67%	3
KETTERING HEALTH			3	100%	3
PUBLIC HEALTH LAB		3			3
MINUTECLINIC DIAGNOSTIC OF KANSAS, PA #8543		3			3
PLANTATION BAY REHAB FACILITY		2	1	33%	3
NEW YORK STATE ELR - COLUMBIA MEMORIAL HOSPITAL LABORATORY		3			3
IOWA DEPARTMENT OF PUBLIC HEALTH			3	100%	3
GEORGIA DEPARTMENT OF PUBLIC HEALTH			2	100%	2
CARL R DARNALL ARMY MEDICAL CENTER			2	100%	2
GENETIC ASSAYS INC			2	100%	2
ONSLOW MEMORIAL HOSPITAL LABORATORY		2			2
VERMONT DEPARTMENT OF HEALTH LABORATORY		1	1	50%	2
VA HOSPITAL			2	100%	2
LOWELL GENERAL HOSPITAL			2	100%	2
ROANE MEDICAL CENTER		1	1	50%	2
ST PETERSBURG PEDIATRICS-EAST BAY			2	100%	2
THOMAS LANGLEY			2	100%	2
ENGLEWOOD HOSPITAL AND MEDICAL CENTER			2	100%	2
SHANDS AT LAKE SHORE LAB			2	100%	2
JOHNNIE RUTH CLARKE LAB			2	100%	2
UK HEALTHCARE			2	100%	2
EDEN SPRINGS NURSING AND REHAB CENTER			2	100%	2
UNIVERSITY HOSPITAL OF BROOKLYN		2			2
PATHLINE			2	100%	2
Cleveland Clinic Weston			2	100%	2
ALTRU DIAGNOSTICS INC			2	100%	2
JOHN D. ARCHBOLD MEM. HOSPITAL			2	100%	2
VETERANS OUTPATIENT CLINIC			2	100%	2
BIRMINGHAM VAMC		1	1	50%	2
FLORIDA CLINICAL LABORATORY INC			2	100%	2
EMORY UNIVERSITY HOSPITAL			2	100%	2
ISLAND COAST PEDIATRICS		2			2
CVS MINUTE CLINIC			2	100%	2
ST JOSEPHS CHILDRENS HOSPITAL OUTREACH			2	100%	2
SJH			2	100%	2
JACKSON LABORATORY OF GENOMIC MEDICINE		2			2
PUBLIC HEALTH LABORATORY	1		1	50%	2
BAYLOR ESOTERIC AND MOLECULAR LAB			2	100%	2
WALGREENS # 03852		2			2
WALGREENS #02862		2			2
GREENVILLE MEMORIAL HOSPITAL LAB			2	100%	2
CUMBERLAND MEDICAL CENTER INC		2			2

Data through Sep 21, 2020 verified as of Sep 22, 2020 at 09:25 AM

Data in this report are provisional and subject to change.

Reporting lab	Inconclusive	Negative	Positive	Percent positive	Total
MERCY HEALTH-MUSKEGON		2			2
BFT LAB			2	100%	2
PHYSICIANS IMMEDIATE CARE AURORA			2	100%	2
DEKALB MEDICAL CENTER LABORATORY			2	100%	2
WALGREEN EASTERN CO, INC		2			2
GANDY CROSSING CARE CENTER			2	100%	2
UNIVERSITY OF WASHINGTON MEDICAL CENTER			2	100%	2
FLORIDA MEDICAL CLINIC PA		2			2
MEDICAL CENTER ENTERPRISE			2	100%	2
LABCORP SOUTH CHARLESTON			2	100%	2
GEISINGER MEDICAL CENTER		2			2
CLERMONT ADVENTHEALTH CENTRA CARE			2	100%	2
LEGACY LABORATORY SERVICES			2	100%	2
FCHC (OB)-DARWIN SQUARE CTR.			2	100%	2
MADISON COUNTY HEALTH DEPARTMENT		2			2
ERIE COUNTY MEDICAL CTR CLINICAL LABS		2			2
EMERALD COAST PEDIATRICS			2	100%	2
MAILBOX DIAGNOSTICS		1	1	50%	2
LABCORP - STUART		1	1	50%	2
TRINITAS REGIONAL MEDICAL CENTER		1	1	50%	2
LABCORP - DAYTONA BEACH			2	100%	2
VIRTUA MEMORIAL HOSPITAL BURLINGTON COUNTY			2	100%	2
MEDICAL CENTER AT OCEAN REEF		1	1	50%	2
NEW YORK STATE ELR - CHAMPLAIN VALLEY PHYSICIANS HOSPITAL		2			2
NEW YORK STATE ELR - CENTREX CLINICAL LABS INC		2			2
NEW YORK STATE ELR - ERIE COUNTY PUBLIC HEALTH CLINICAL		2			2
JRS LABORATORY			2	100%	2
INTERNAL MEDICINE ASSOCIATES-DUNELLON			2	100%	2
CAREWELL 202			2	100%	2
OKEECHOBEE HEALTHCARE FACILITY			2	100%	2
PTC LABORATORIES			2	100%	2
CELERION			2	100%	2
MOUNT SINAI HOSPITAL LABORATORY		1	1	50%	2
NOT INDICATED			2	100%	2
HOME ACCESS HEALTH			2	100%	2
OHIO DEPARTMENT OF HEALTH LABORATORY		2			2
LAKEWOOD RANCH ER 24/7			2	100%	2
SYLVAN NURSING			2	100%	2
LEEESBURG REGIONAL MEDICAL CENTER		1	1	50%	2
ROCKEFELLER UNIVERSITY CLINICAL GENOMICS LABORATOR		2			2
SUNCOAST PATHOLOGY ASSOCIATES			2	100%	2
ADVENTHEALTH MEDICAL GROUP INTERNAL MEDICINE AT WINTER HAVEN		1	1	50%	2
STARKE FAMILY MEDICAL CENTER		2			2
SUNCOAST BLOOD BANK			2	100%	2
ACL LABORATORIES INDUSTRIAL TOXICOLOGY			2	100%	2
BIOHEALTH MEDICAL LAB INC			2	100%	2

Data through Sep 21, 2020 verified as of Sep 22, 2020 at 09:25 AM

Data in this report are provisional and subject to change.

Reporting lab	Inconclusive	Negative	Positive	Percent positive	Total
WALGREENS #07388		2		-	2
UC CORAL GABLES			2	100%	2
BAPTIST HEALTH MEDICAL CENTER			2	100%	2
ADVANCED URGENT CARE CENTER OF THE UPPER KEYS			2	100%	2
HARTFORD HOSPITAL ANCILLARY LAB		1	1	50%	2
PRECISION DIAGNOSTIC INC		2			2
MAINSTREET FAMILY URGENT CARE			2	100%	2
PREMIER LABORATORY SERVICES, LLC			2	100%	2
SANFORD REGIONAL HOSPITAL WORTHINGTON		2			2
LABORATORY CORPORTATION OF AMERICA		1	1	50%	2
DYNACARE LABORATORIES			2	100%	2
MADISON COUNTY MEMORIAL HOSP		1	1	50%	2
RUSH UNIVERSITY MEDICAL CENTER LABORATORY			2	100%	2
DEPARTMENT OF PATHOLOGY ROME MEMORIAL		2			2
SPRINGS MEDICAL LAB		1	1	50%	2
ST. JOSEPH REGIONAL MEDICAL CENTER			2	100%	2
QUEENS HOSPITAL CENTER		2			2
FLORIDA HEALTH CARE PLANS			2	100%	2
SCHOOL OF PHARMACY AND PHARMACEUTICAL		2			2
LABCORP - OHIO			2	100%	2
NEW YORK STATE ELR - AUBURN COMMUNITY HOSPITAL		2			2
NEW YORK STATE DEPARTMENT OF HEALTH		1	1	50%	2
LABCORP - LEESBURG			2	100%	2
ST LUKES HOSPITAL			2	100%	2
FAST TRACK URGENT CARE CENTER - DOWNTOWN			2	100%	2
SOUTHERN OCEAN MEDICAL CENTER		2			2
SPARROW CENTRAL LAB			2	100%	2
GALEN BAYLOR EXTENSION		2			2
URGENT CARE WEST CLINIC			2	100%	2
COASTAL MEDICAL LAB			2	100%	2
APOLLO SURGERY CENTER			2	100%	2
INTERNAL MEDICINE SPECIALISTS			2	100%	2
YORK HOSPITAL - LABORATORY			2	100%	2
JOHNSON CITY MEDICAL CENTER		1	1	50%	2
JERSEY SHORE MEDICAL CENTER		2			2
OKLAHOMA STATE DEPARTMENT OF HEALTH-PUBLIC HEALTH LABORATORY			2	100%	2
BRITO MEDICAL CENTER			2	100%	2
ORLANDO HEALTH AND REHAB CENTER			2	100%	2
NOVADX		2			2
WHOLE CHILD PEDIATRICS			2	100%	2
SOUTHEASTERN PEDIATRIC ASSOCIATES			2	100%	2
NORTH SHORE HEMATOLOGY-ONCOLOGY ASSOCIATES, PC		2			2
TALLAHASSEE MEMORIAL HEALTHCARE FAMILY MED RESIDENCY			2	100%	2
CENTRA CARE WINTER HAVEN		1	1	50%	2
PALOS COMMUNITY HOSPTAL LABORATORY			2	100%	2
STEWARD ST ELIZABETH MEDICAL CENTER			2	100%	2

Data through Sep 21, 2020 verified as of Sep 22, 2020 at 09:25 AM

Data in this report are provisional and subject to change.

Reporting lab	Inconclusive	Negative	Positive	Percent positive	Total
MARSHFIELD LABORATORIES			2	100%	2
ED FRASER MEMORIAL HOSPITAL			2	100%	2
ABSOLUTE HEALTH INTERNAL MED & PEDIATRICS		2			2
SIPARADIGM, DIAGNOSTIC INFORMATICS			2	100%	2
WALGREENS #04417		2			2
MINUTECLINIC DIAGNOSTIC		1	1	50%	2
NATIONWIDE LABORATORY SERVICES		1	1	50%	2
PIEDMONT HOSPITAL LAB			2	100%	2
ALVERNO CLINICAL LABORATORIES			2	100%	2
MEYER PEDIATRICS			2	100%	2
ISLAND COAST PEDIATRICS IN-HOUSE LAB		2			2
ARNOLD PALMER HOSPITAL LABORATORY			2	100%	2
MIDMICHIGAN MEDICAL CENTER			2	100%	2
TRICORE REFERENCE LABORATORY		1	1	50%	2
MINUTECLINIC DIAGNOSTIC OF PENNSYLVANIA, LLD #1545		2			2
UNIVERSITY OF MARYLAND MEDICAL CENTER			2	100%	2
MEMORIAL HERMANN CONSOLIDATED LABORATORY SERVICES			2	100%	2
MEDSTAR HARBOR HOSPITAL			2	100%	2
KORGENE LAB			2	100%	2
UF HEALTH FAMILY MEDICINE-KERNAN SQUARE			2	100%	2
LEXINGTON MEDICAL CENTER			2	100%	2
HARMONY CLINIC		1	1	50%	2
PHYSICIANS LABORATORY SERVICES			2	100%	2
OMNICARE PHARMACY OF TEXAS 1		2			2
TMH EC NORTHEAST LABORATORY			2	100%	2
TREASURE COAST COMMUNITY HEALTH			2	100%	2
GRACE PEDIATRICS			2	100%	2
FIRST CARE - MIDDLESBORO			2	100%	2
UT SOUTHWESTERN MEDICAL CENTER			2	100%	2
ALLIANCE LABS @LRMC			2	100%	2
ADVANCED MEDICAL CARE			2	100%	2
VIGILINT HEALTHCARE		1	1	50%	2
UNIVERSITY OF AL STUDENT HEALTH CENTER			2	100%	2
NEBRASKA MEDICAL CENTER			2	100%	2
OHIO STATE UNIVERSITY MEDICAL CENTER			2	100%	2
VALENCIA HILLS HEALTH AND REHABILITATION CENTER			2	100%	2
NORTHEAST ALABAMA REGIONAL MEDICAL CENTER		1	1	50%	2
RIVERVIEW MEDICAL CLINIC		2			2
THE MANOR AT CARPENTERS			2	100%	2
AMERICAN MEDICAL LABORATORIES			2	100%	2
PRACTICE MANAGEMENT OF AMERICA, INC.			2	100%	2
OMNI			2	100%	2
MEMORIAL SLOAN KETTERING CANCER CENTER		1	1	50%	2
COMPUNET CLINICAL LAB			2	100%	2
TUFTS MEDICAL CENTER			2	100%	2
GEORGE SAFRAN MD PC		2			2

Data through Sep 21, 2020 verified as of Sep 22, 2020 at 09:25 AM

Data in this report are provisional and subject to change.

Reporting lab	Inconclusive	Negative	Positive	Percent positive	Total
NORTHWELL HEALTH			2	100%	2
NLC LABS			2	100%	2
NORTH DAKOTA DEPT OF HEALTH MICROBIOLOGY			2	100%	2
COLORADO DEPARTMENT OF HEALTH LABORATORY SERVICES DIVISION			2	100%	2
QUEST DIAGNOSTICS-OCALA-SW HIGHWAY 200		2			2
RAINY LAKE MEDICAL CENTER			2	100%	2
QUEST DIAGNOSTICS-OCALA-SE 3RD		2			2
PRECISION DIAGNOSTICS INC - NJ		2			2
LAB CORP PHOENIX			2	100%	2
UT MEMPHIS UNIVERSITY HEALTH SERVICES			2	100%	2
RASHDA ALBIBI M.D. P.A.			2	100%	2
UNIVERSITY OF KANSAS MEDICAL CENTER			2	100%	2
PRORENATA LABS			2	100%	2
MEDLABS DIAGNOSTICS		2			2
CONEMAUGH MEMORIAL MEDICAL CENTER		2			2
W. FRANK WELLS NURSING HOME			2	100%	2
SCDHEC BUREAU OF LABORATORIES			2	100%	2
SOUTHEAST GEORGIA HEALTH SYSTEM			2	100%	2
WALGREENS # 05818		2			2
WALGREENS #4705		2			2
OSWEGO HOSPITAL LABORATORY		2			2
WALGREENS #03136		2			2
MAKO MEDICAL			2	100%	2
DARDEN WELLNESS CENTER		2			2
SARASOTA MEMORIAL MEDICAL URGENT CARE CENTER			2	100%	2
NORTHPORT MEDICAL CENTER LAB		2			2
FAMILY MEDICINE AT WATERMAN		2			2
PREMIER MEDICAL LABORATORY			2	100%	2
VIDANT MEDICAL CENTER			2	100%	2
UF STUDENT HEALTH CARED CENTER			1	100%	1
VILKOR SCIENTIFIC			1	100%	1
OCALA FAMILY MEDICAL CENTER		1			1
ORMC-ARDEN/EOI			1	100%	1
UNIVERSITY OF MARYLAND PATHOLOGY ASSOCIATES			1	100%	1
YUMA REGIONAL MEDICAL CENTER			1	100%	1
LIFELINK TRANSPLANT INSTITUTE LAB			1	100%	1
UNIVERSITY OF IOWA HOSPITALS & CLINICS			1	100%	1
MISSOURI DEPARTMENT OF HEALTH AND SENIOR SERVICES - STATE PH LAB		1			1
ONPOINT URGENT CARE			1	100%	1
MILFORD REGIONAL HOSPITAL			1	100%	1
ANGEL KIDS PEDIATRICS- NORMANDY LOCATION		1			1
NEIGHBORCARE PHARMACY SERVICES		1			1
LONGWOOD HEALTH AND REHABILITATION CENTER			1	100%	1
UNKNOWN - MI			1	100%	1
DERMDX, DIV OF AURORA DIAGNOSTICS/BERNHARDT LAB		1			1
AMD			1	100%	1

Data through Sep 21, 2020 verified as of Sep 22, 2020 at 09:25 AM

Data in this report are provisional and subject to change.

Reporting lab	Inconclusive	Negative	Positive	Percent positive	Total
NDX-CORE LAB			1	100%	1
VELOCITY CARE			1	100%	1
UW HOSPITAL AND CLINICS			1	100%	1
UT PATH			1	100%	1
MIZELL MEMORIAL HOSPITAL			1	100%	1
UNITED HEALTHCARE			1	100%	1
SCIENTIA DIAGNOSTICS			1	100%	1
MDS PHARMA SERVICES		1			1
EAST TENNESSEE STATE UNIVERSITY		1			1
MEDICAL CENTER OF CENTRAL GEORGIA			1	100%	1
ST MARY'S OF SAGINAW		1			1
MD NOW URGENT CARE CENTER INC.			1	100%	1
RIVERSIDE METHODIST HOSPITAL LAB			1	100%	1
NEW YORK STATE ELR - FLUSHING HOSPITAL MEDICAL CENTER		1			1
STEPHENS COUNTY HOSPITAL			1	100%	1
WYOMING COUNTY COMMUNITY HOSPITAL LABORATORY		1			1
WALGREENS #02798		1			1
WALGREENS #10275		1			1
SPECTRUM ADVANCED TECHNOLOGY LABORATORY			1	100%	1
WALGREENS #07636		1			1
NORTHWEST FLORIDA CLINICAL LAB			1	100%	1
PLANT CITY PEDIATRICS		1			1
DMC UNIVERSITY LABORATORIES		1			1
MEMORIAL HEALTH UNIVERSITY MEDICAL CENTER			1	100%	1
CLIFTON-FINE HOSPITAL LABORATORY		1			1
CHARLOTTE CHD PORT CHARLOTTE		1			1
PEACHEALTH LABORATORIES		1			1
Walker BaptistMedCtr			1	100%	1
TAMPA GENERAL MEDICAL GROUP LABORATORY HEALTHPARK			1	100%	1
MERITUS MEDICAL CENTER			1	100%	1
WALK IN URGENT CARE			1	100%	1
AFFINITY URGENT CARE			1	100%	1
LUCID DIAGNOSTICS LABS			1	100%	1
MAIMONIDES MEDICAL CENTER		1			1
THOMAS HOSPITAL			1	100%	1
NORTON HEALTHCARE			1	100%	1
MERCYONE DES MOINES MEDICAL CENTER			1	100%	1
MARYLAND DEPARTMENT OF HEALTH AND MENTAL HYGIENE			1	100%	1
MERCY - NORTH IOWA			1	100%	1
SUNRISE DIAGNOSTIC LABORATORY			1	100%	1
SYNERGENE LABORATORY			1	100%	1
WOMEN'S CARE FLORIDA LABORATORY			1	100%	1
NEW GEN LABS			1	100%	1
COMMONWEALTH OF MASSACHUSETTS			1	100%	1
MARINA DEL REY HOSPITAL LAB			1	100%	1
UNIVERSITY HOSPITALS OF CLEVELAND			1	100%	1

Data through Sep 21, 2020 verified as of Sep 22, 2020 at 09:25 AM

Data in this report are provisional and subject to change.

Reporting lab	Inconclusive	Negative	Positive	Percent positive	Total
BRANDON OUTREACH CLINIC			1	100%	1
POMONA VALLEY COMMUNITY HOSPITAL			1	100%	1
REGIONAL MEDICAL CENTER BAYONET POINT			1	100%	1
BOSTON MEDICAL CENTER			1	100%	1
WELLNOW URGENT CARE-OSWEGO			1	100%	1
PRACTITIONERS IN MOTION			1	100%	1
BROOKSVILLE REGIONAL HOSPITAL			1	100%	1
WILMINGTON VA MEDICAL CENTER			1	100%	1
SACRED HEART MEDICAL GROUP			1	100%	1
PEDIATRIC ASSOCIATES - JACKSONVILLE			1	100%	1
SIGNATURE CARE MIDLAND			1	100%	1
BAPTIST HEALTH EXPRESS CARE AT COUNTRY WALK			1	100%	1
BARDMOOR LABORATORY			1	100%	1
PENINSULA REGIONAL MED CTR LAB			1	100%	1
SAINT JOSEPHS HOSPITAL OF ATLANTA			1	100%	1
SCRIPPS CLINIC MEDICAL			1	100%	1
SARKIS CLINICAL TRIALS			1	100%	1
UNIVERSITY OF FLORIDA			1	100%	1
REGIONAL MEDICAL LABORATORY			1	100%	1
VA OUTPATIENT CLINIC			1	100%	1
LABCORP-PORT ST.LUCIE		1			1
UMASS MEMORIAL/MARLBORO HOSPITAL			1	100%	1
UF KANAPAHA LAB BEAKER		1			1
REMISE OCCUPATIONAL HEALTH SOLUTIONS INC			1	100%	1
RENOWN REGIONAL MEDICAL CENTER			1	100%	1
VALLEY HOSPITAL MEDICAL CENTER		1			1
VITAE DIAGNOSTICS			1	100%	1
VISTA DEL SOL MED ASSOC		1			1
WALGREENS #05362		1			1
WALGREENS # 19866		1			1
PROPATH			1	100%	1
COLOR GENOMICS, INC.			1	100%	1
Viracor Eurofins			1	100%	1
PRIME CARE FAMILY MEDICINE			1	100%	1
VIRGINIA DEPT OF HEALTH OFFICE OF EPIDEMIOLOGY			1	100%	1
ADVENTIST HINSDALE HOSPITAL LABORATORY			1	100%	1
MIAMI BEACH URGENT CARE			1	100%	1
METRO HEALTH HOSPITAL LABORATORY		1			1
UW MEDICINE VIROLOGY LAB			1	100%	1
US LABORATORIES			1	100%	1
AFFILIATED LABORATORIES INC			1	100%	1
MARCO ISLAND HOSPITAL INC D/B/A			1	100%	1
WALGREENS #03234		1			1
ADVENT HEALTH CENTRA CARE- AZALEA PARK			1	100%	1
MONROE COUNTY HEALTH DEPARTMENT			1	100%	1
MINUTECLINIC DIAGNOSTIC OF VIRGINIA, LLC #10454		1			1

Data through Sep 21, 2020 verified as of Sep 22, 2020 at 09:25 AM

Data in this report are provisional and subject to change.

Reporting lab	Inconclusive	Negative	Positive	Percent positive	Total
WESTOX LABS		1			1
MID-HUDSON VALLEY DIVISION OF WESTCHESTER MEDICAL		1			1
NAVAL BRANCH MEDICAL CLINIC			1	100%	1
WELLINGTON WEST 100176			1	100%	1
WASHINGTON STATE DEPARTMENT OF HEALTH PUBLIC HEALTH LABORATORIES			1	100%	1
PALMETTO PRIMARY CARE PHYSICIANS			1	100%	1
ASCENSION ST. VINCENT'S SOUTHSIDE			1	100%	1
SUNY AT STONY BROOK			1	100%	1
PALM SPRINGS GENERAL HOSPITAL			1	100%	1
AUGUSTA HEALTH CLINICAL LABORATORY			1	100%	1
LAKELAND MEDICAL CENTER			1	100%	1
ST. LUKE'S HOSPITAL - BETHLEHEM CAMPUS		1			1
ST. LUCIE COUNTY HEALTH DEPARTMENT		1			1
SYNAPSE ANALYTICAL LABS		1			1
LUMICO LIFE INSURANCE COMPANY		1			1
NORTH BROWARD MEDICAL CENTER			1	100%	1
NEW YORK UNIVERSITY MEDICAL CENTER			1	100%	1
MAGNOLIA ADULT, LLC			1	100%	1
OAKWOOD HOSPITAL - SOUTHSHORE			1	100%	1
LATE HOURS URGENT CARE			1	100%	1
ALLIANCE LABORATORY SERVICES			1	100%	1
NOT GIVEN			1	100%	1
ILLINOIS DEPT OF PUBLIC HEALTH LABS			1	100%	1
INSPIRIT SENIOR LIVING			1	100%	1
SPARTANBURG REGIONAL MEDICAL CENTER			1	100%	1
SOUTHWEST FLORIDA DIVISION LAB			1	100%	1
FLORIDA EPIDEMIOLOGY PROGRAM			1	100%	1
BASCOM PALMER-MICRO LAB			1	100%	1
SELF REGIONAL HEALTHCARE			1	100%	1
SANFORD PGA CH BUFFALO RIDGE SPRINGS		1			1
HORIZON MEDICAL CENTER			1	100%	1
TENNOVA HEALTHCARE - CLEVELAND			1	100%	1
TAMPA		1			1
THE WOLFF CENTER FOR CHILD & ADOLESCENT HEALTH			1	100%	1
TEXAS MEDCLINIC			1	100%	1
STANLY REGIONAL MEDICAL CENTER			1	100%	1
BARBARA O'REILLY MD PA		1			1
GOLDING-GRANADO MEDICAL ASSOCIATES		1			1
FLORIDA HOSPITAL WINTER GARDEN			1	100%	1
CAREWELL 203			1	100%	1
UTMB PATHOLOGY CLINICAL SERVICES LABORATORY			1	100%	1
VAULT HEALTH			1	100%	1
CARESPOT OF NOCATEE			1	100%	1
UNIVERSITY OF MISSOURI HEALTH CARE			1	100%	1
UNIVERSITY OF FLORIDA LAB-OUTPATIENT			1	100%	1
URGENT CARE NEW SMYRNA BEACH			1	100%	1

Data through Sep 21, 2020 verified as of Sep 22, 2020 at 09:25 AM

Data in this report are provisional and subject to change.

Reporting lab	Inconclusive	Negative	Positive	Percent positive	Total
UPSON REGIONAL MEDICAL CENTER			1	100%	1
VAULT MEDICAL SERVICES			1	100%	1
WYOMING PUBLIC HEALTH LAB			1	100%	1
FHCP-ORANGE CITY			1	100%	1
BEAUFORT MEMORIAL			1	100%	1
BEAUMONT HOSPITAL, GROSSE POINTE			1	100%	1
LABCORP LAFAYETTE		1			1
WALGREENS # 7308		1			1
WELLNOW URGENT CARE		1			1
LABCORP - HOLLYWOOD			1	100%	1
FALMOUTH BY THE SEA			1	100%	1
SOFTLAB			1	100%	1
ADVANCED URGENT CARE OF MARATHON			1	100%	1
ADVENT HEALTH PRIMARY CARE AT OWASA			1	100%	1
WEST KENDALL HOSPITAL			1	100%	1
FLORIDA DEPARTMENT OF HEALTH IN MIAMI DADE COUNTY			1	100%	1
FIRST CHOICE MEDICAL PC			1	100%	1
WEST VIRGINIA UNIVERSITY HOSPITALS			1	100%	1
SEA LEVEL LABS			1	100%	1
THE CLINIC PREMISE HEALTH			1	100%	1
KANSAS DEPARTMENT OF HEALTH			1	100%	1
RHEA MEDICAL CENTER		1			1
RIDGEWOOD DIAGNOSTIC LABORATORY			1	100%	1
ST.ELIZABETH HEALTH CENTER	1				1
CRESTWOOD MEDICAL CENTER		1			1
JOHN D. ARCHBOLD MEMORIAL HOSPITAL			1	100%	1
CQUENTIA NGS, LLC			1	100%	1
UMASS MEMORIAL MEDICAL CENTER, INC		1			1
HARLEM HOSPITAL CENTER		1			1
UNIVERSITY LAB			1	100%	1
HEALGEN SCIENTIFIC			1	100%	1
TIMPANOGOS REGIONAL HOSPITAL			1	100%	1
GREENTREE MEDICAL CENTER			1	100%	1
ATHENS LIMESTONE HOSPITAL		1			1
HACKENSACK UNIVERSITY MEDICAL CENTER		1			1
HEARTLAND REGIONAL MEDICAL CENTER		1			1
HIGHLANDS CLINICAL LABORATORY			1	100%	1
WALGREENS #06961		1			1
WEST COAST CLINICAL LABS INC			1	100%	1
JACKSON CLINIC PA,THE			1	100%	1
GENETIC TECHNOLOGICAL INNOVATIONS			1	100%	1
HENRY FORD WEST BLOOMFIELD HOSPITAL			1	100%	1
VA GREATER LOS ANGELES HEALTH CARE SYSTEM			1	100%	1
UT AUSTIN UNIVERSITY HEALTH SERVICES			1	100%	1
ASCENSION ST. MICHAEL'S HOSPITAL LAB			1	100%	1
MEDICAL UNIVERSITY SC HOSPITAL			1	100%	1

Data through Sep 21, 2020 verified as of Sep 22, 2020 at 09:25 AM

Data in this report are provisional and subject to change.

Reporting lab	Inconclusive	Negative	Positive	Percent positive	Total
SKY RIDGE MEDICAL CENTER - MICRO			1	100%	1
MCH PHYSICIANS GROUP			1	100%	1
EDGAR PRICE FAMILY & CHILDREN HEALTHCARE CENTER			1	100%	1
SIMED LABORATORY		1			1
MHS LAB		1			1
SAINT BARNABAS MEDICAL CENTER		1			1
SHAMRA MEDICAL LABORATORY			1	100%	1
BAPTIST HEALTH			1	100%	1
Lourdes Hospital			1	100%	1
DOTHAN PEDIATRIC CLINIC			1	100%	1
NEW YORK PRESBYTERIAN HOSPITAL			1	100%	1
DESERT HOSPITAL/CPHU CLINICAL LABORATORY			1	100%	1
LABCORP RICHMOND			1	100%	1
DSI LABORATORIES-NAPLES-7TH			1	100%	1
BAYFRONT HEALTH DADE CITY			1	100%	1
BAYCARE OUTREACH LAB			1	100%	1
BAYLOR COLLEGE OF MEDICINE			1	100%	1
Mt Sinai Aventura			1	100%	1
ACCESSLAB		1			1
OXY-GENLAB			1	100%	1
PATHOLOGY REFERENCE LAB LLC			1	100%	1
ADVANCED MEDICAL GROUP			1	100%	1
ACCESS HEALTH CARE PHYSICIANS			1	100%	1
PRIMECARE OF DOTHAN-DALEVILLE CLINIC		1			1
PRUITT HEALTH-SANTA ROSA			1	100%	1
ERIC C MARSHAL MD, PC DBA MINUTECLINIC		1			1
PRIMEX CLINICAL LABORATORIES INC			1	100%	1
BEAUMONT REFERENCE LABORATORY			1	100%	1
PATHGROUP LABS, LLC			1	100%	1
NATIONAL JEWISH HEALTH			1	100%	1
QUEST DIAGNOSTICS-WEST HILLS		1			1
ADVANCED DIAGNOSTIC LABORATORY			1	100%	1
RIVIERA BEACH HEALTH CENTER LAB			1	100%	1
AFC PATRIOT URGENT CARE			1	100%	1
APS-SUMMIT CARE PHARMACY, LLC DBA OMNICARE		1			1
NORTHSIDE HOSPITAL DULUTH			1	100%	1
NEW YORK STATE ELR - MONTEFIORE MEDICAL CENTER LABORATORIES - WEILER			1	100%	1
NORTH SHORE MEDICAL CENTER - SALEM HOSPITAL			1	100%	1
NORDX			1	100%	1
CARENOW URGENT CARE - LAKE MARY			1	100%	1
RHODE ISLAND DEPARTMENT OF HEALTH			1	100%	1
SCIENCE CARE			1	100%	1
SANFORD MOBILE LAB PGA TOUR		1			1
CAROLINAS HEALTHCARE SYSTEM LAB			1	100%	1
PROGENESIS INC			1	100%	1
CHIEFLAND MEDICAL CENTER			1	100%	1

Data through Sep 21, 2020 verified as of Sep 22, 2020 at 09:25 AM

Data in this report are provisional and subject to change.

Reporting lab	Inconclusive	Negative	Positive	Percent positive	Total
GRAND VIEW HOSPITAL			1	100%	1
CBC LAB			1	100%	1
CITRUS PARK			1	100%	1
ST CATHERINE HOSPITAL LABORATORY			1	100%	1
SPINE & PAIN CONSULTANT PLLC		1			1
BAYSHORE LABORATORY			1	100%	1
EXPRESSCARE URGENT CARE CENTER			1	100%	1
SPECIALTY DRUG TESTING			1	100%	1
SKIPPACK MEDICAL LAB			1	100%	1
CLIFFORD CHESTER SIMS VA NURSING HOME			1	100%	1
FLORIDA HOSPITAL APOPKA			1	100%	1
SMITH NORTHVIEW HOSPITAL LAB			1	100%	1
HEALTH ALLIANCE			1	100%	1
BOULDER COMMUNITY HOSPITAL			1	100%	1
INTERNATIONAL MEDICAL LABORATORY		1			1
PARADIGM LABORATORIES			1	100%	1
INTERMOUNTAIN MEDICAL CENTER			1	100%	1
CVS PHARMACY, INC DBA CVS/PHARMACY #00988		1			1
CVS/PHARMACY # 07762		1			1
BLOOD SYSTEMS LABORATORIES			1	100%	1
BLUFFTON HEALTH CENTER			1	100%	1
OCEAN MEDICAL CENTER		1			1
INNOVATIVE COVID-DIVERSEY			1	100%	1
PHYSICIANS IMMEDIATE CARE ELGIN			1	100%	1
CGH MEDICAL CENTER			1	100%	1
CEDARS-SINAI MEDICAL CENTER			1	100%	1
PINELLAS PARK HEALTH CENTER - PINELLAS CHD			1	100%	1
CATHOLIC HEALTH SYSTEM DEPT LABORATORY		1			1
INDIAN RIVER CLINICAL LABORATORY, INC.		1			1
INFECTION CONTROL DEPT			1	100%	1
CAREWELL URGENT CARE			1	100%	1
CAH ACQUISITION COMPANY 11 LLC			1	100%	1
HILTON HEAD HOSPITAL/INPATIENT			1	100%	1
CALIFORNIA PUBLIC HEALTH LABORATORY			1	100%	1
HAWAII DEPARTMENT OF HEALTH LAB			1	100%	1
HAVASU REGIONAL MEDICAL CENTER			1	100%	1
HOUSTON HEALTH DEPARTMENT - BUREAU OF LABORATORY SERVICES			1	100%	1
FLORIDA HOSPITAL LAKE MARY		1			1
ECLRS			1	100%	1
HYDE PARK MEDICAL CENTER		1			1
DUKE UNIVERSITY POINT OF CARE TESTING PROGRAM			1	100%	1
HEALTH CENTERS AT BRENTWOOD			1	100%	1
COMPREHENSIVE CHILDCARE			1	100%	1
CFCH - FROSTPROOF			1	100%	1
GEORGETOWN URGENT CARE			1	100%	1
IN & OUT URGENT CARE METAIRIE			1	100%	1

Data through Sep 21, 2020 verified as of Sep 22, 2020 at 09:25 AM

Data in this report are provisional and subject to change.

Reporting lab	Inconclusive	Negative	Positive	Percent positive	Total
HENRICO DOCTOR'S LABORATORY			1	100%	1
HARDIN MEMORIAL HOSPITAL - HEARTLAND PATHOLOGY CONSULTANTS			1	100%	1
CANDLER HOSPITAL			1	100%	1
DELTON HEALTH CARE			1	100%	1
CELEBRATION HOSPITAL			1	100%	1
ENZO LABS INC			1	100%	1
LABCORP KANSAS CITY			1	100%	1
AUSTIN REGIONAL CLINIC MICROBIOLOGY LAB			1	100%	1
MEDICAL CLINIC OF HOUSTON			1	100%	1
MEDCOMP SCIENCES, LLC			1	100%	1
LAKEVIEW REGIONAL HOSPITAL			1	100%	1
AVERA ST. MARY'S HOSPITAL			1	100%	1
LIBERTY HEALTH CENTER			1	100%	1
MARYLAND DEPARTMENT OF HEALTH AND MENTAL HYGIENE-LABORATORIES			1	100%	1
BAPTIST HEALTH EXPRESS CARE AT KEY BISCAYNE			1	100%	1
BAYCARE MEDICAL GROUP			1	100%	1
ALABAMA CLINICS			1	100%	1
ARIZONA STATE LABORATORY			1	100%	1
ADVANCED LABORATORY SERVICES			1	100%	1
BIOMERIEUX			1	100%	1
ESOTERIC LAB			1	100%	1
MINUTE CLINIC DIAGNOSTIC OF VIRGINIA		1			1
ARKANSAS DEPARTMENT OF HEALTH			1	100%	1
MINUTECLINIC DIAGNOSTICS MEDICAL GROUP		1			1
JACKSON MADISON CO. GEN. HOSPITAL			1	100%	1
GEORGE WASHINGTON UNIVERSITY HOSPITAL			1	100%	1
MOSAIC MEDICAL CENTER MARYVILLE			1	100%	1
SPRING HILL REGIONAL HOSPITAL			1	100%	1
SMITH KLINE			1	100%	1
MUNSON MEDICAL CENTER			1	100%	1
ST JOHNS EPISCOPAL HOSPITAL SOUTH SHORE		1			1
CONWAY MEDICAL CENTER			1	100%	1
CAREWELL JW - WORCESTER LNC			1	100%	1
BRANDON REGIONAL EMERGENCY CTR			1	100%	1
MID FLORIDA COMMUNITY SERVICES			1	100%	1
NAVAL MEDICAL CENTER			1	100%	1
RAPID CITY RUGENT CARE			1	100%	1
NEW YORK STATE ELR - ST BARNABAS HOSPITAL		1			1
BELLIN HEALTH LAB			1	100%	1
DEPARTMENT OF HEALTH AND HUMAN SERVICES DIVISION OF BEHAVIORAL HEALTH		1			1
SCIENTIFIC LABORATORY COMPANY		1			1
SHARON REGIONAL MEDICAL CENTER			1	100%	1
SILVERMAN			1	100%	1
NEW YORK STATE ELR - MERCY MEDICAL CENTER		1			1
CURATIVE TEXAS		1			1
CARITHERS PEDIATRIC GROUP			1	100%	1

Data through Sep 21, 2020 verified as of Sep 22, 2020 at 09:25 AM

Data in this report are provisional and subject to change.

Reporting lab	Inconclusive	Negative	Positive	Percent positive	Total
LABORTORY COPRORATION OF AMERICA			1	100%	1
LABCORP HOUSTON			1	100%	1
LAWNWOOD REGIONAL MED CENTER		1			1
LAKEVIEW HEALTH SYSTEMS			1	100%	1
Lab MSMC Hialeah			1	100%	1
IVAN, MAYA			1	100%	1
CHRISTIANA HOSPITAL		1			1
KANA MEDICAL			1	100%	1
JS HEALTHCARE			1	100%	1
FLORIDA KEYS PED AND ADOLES CTR			1	100%	1
STANFORD HEALTH CARE ANATOMIC PATHOLOGY & CLINICAL LAB			1	100%	1
MD ANDERSON			1	100%	1
ST. VINCENT HOSPITAL			1	100%	1
MEDICAL ARTS LABORATORY			1	100%	1
MAYO CLINIC LABS			1	100%	1
CHESAPEAKE REGIONAL MEDICAL CENTER			1	100%	1
LEESBURG FAMILY MEDICINE		1			1
CAROMONT HEALTH			1	100%	1
LOYOLA UNIVERSITY MEDICAL CENTER LABORATORY			1	100%	1
CVS UT2297068CV SALT LAKE CITY		1			1
DE TAR HOSPITAL			1	100%	1
VA OUT PATIENT CENTER			1	100%	1
USF			1	100%	1
UNIVERSITY OF MISSOURI HEALTHCARE			1	100%	1
MAGNOLIA PEDIATRICS			1	100%	1
HANCOCK REGIONAL HOSPITAL		1			1
GWINNETT MEDICAL CENTER			1	100%	1
UNIVERSITY OF BALTIMORE WASHINGTON MEDICAL CENTER			1	100%	1
GSM OCED Subsection			1	100%	1
CRESTVIEW REHABILITATION CENTER			1	100%	1
GAMMA HEALTHCARE, INC		1			1
FLORIDA MEDICAL CLINIC - MULTI SPECIALTY CAMPUS			1	100%	1
GALVESTON COUNTY HEALTH DISTRICT			1	100%	1
CRUC CMCH-COVID-19		1			1
WALGREENS #10125		1			1
CULVER CITY URGENT CARE			1	100%	1
WARD MEMORIAL HOSPITAL		1			1
WALKIN MEDICAL URGENT CARE, NEW CITY			1	100%	1
DHEC - S.C PUBLIC HEALTH LAB			1	100%	1
KENTUCKY CABINET FOR HEALTH AND FAMILY SERVICES			1	100%	1
KETTERING MEDICAL CENTER			1	100%	1
SUMNER REGIONAL MEDICAL CENTER		1			1
ST. MARY MEDICAL CENTER		1			1
SPECTRUM LABORATORY			1	100%	1
SOUTH LAKE FAMILY HEALTH CENTER			1	100%	1
ADVANCED MEDICAL LABORATORIES (AML)			1	100%	1

Data through Sep 21, 2020 verified as of Sep 22, 2020 at 09:25 AM

Data in this report are provisional and subject to change.

Reporting lab	Inconclusive	Negative	Positive	Percent positive	Total
KEY WEST BRANCH MEDICAL CLINIC			1	100%	1
SOUTHWEST REGIONAL PCR LABORATORY			1	100%	1
ELITE CARE			1	100%	1
TMH CANCER CENTER LABORATORY			1	100%	1
JEFFERSON COUNTY HEALTH DEPARTMENT-MONTICELLO		1			1
HOLYOKE MEDICAL CENTER			1	100%	1
INNOVATIVE HEALTH DIAGNOSTIC OF CALIFORNIA			1	100%	1
LONG ISLAND JEWISH FOREST HILLS HOSPITAL		1			1
TENNOVA ER - SANGO			1	100%	1
TENNESSEE VALLEY HCS			1	100%	1
TGH Brandon Healthplex Laboratory			1	100%	1
DUKE HEALTH REGIONAL HOSPITAL			1	100%	1
ST VINCENT'S ST CLAIR HOSPITAL LABORATORY		1			1
VIVEX/UMTB BIOMEDICAL			1	100%	1
MERITER LABORATORIES			1	100%	1
REFERENCE LABORATORY			1	100%	1
MID FLORIDA CLINICAL LABORATORY			1	100%	1
EAST BANK HOSPITAL - UNIVERSITY OF MINNESOTA MEDICAL CENTER			1	100%	1
VAIL VALLEY MEDICAL CENTER			1	100%	1
VA HOSPITAL PATH & LAB			1	100%	1
MERCY MEDICAL CENTER			1	100%	1
MERCY HEALTH LAB			1	100%	1
BMC/JACSONVILLE		1			1
THE CHILDREN'S HOSPITAL OF PHILADELPHIA		1			1
MISSION HOSPITAL			1	100%	1
TWIN			1	100%	1
BABTIST HOSPITAL			1	100%	1
BAYSTATE MEDICAL CENTER			1	100%	1
SUNY UPSTATE MEDICAL UNIVERSITY			1	100%	1
BLUEWATER TOXICOLOGY			1	100%	1
BERKSHIRE MEDICAL CENTER			1	100%	1
QUEST DIAGNOSTICS INC		1			1
US SPECIALTY LABS			1	100%	1
EXPRESS LAB LIVINGSTON			1	100%	1
SV MOBILE HEALTH			1	100%	1
MEDICAL CENTER LABORATORY			1	100%	1
TENNESSEE DOH - KNOXVILLE			1	100%	1
SUMMIT LABORATORY			1	100%	1
FIT4LIFE MEDICAL CENTER			1	100%	1
CLEVELAND CLINIC OHIO LABORATORIES			1	100%	1
CHP COVID-19 (TX)			1	100%	1
State Lab Unspecifd			1	100%	1
THE HEART HOSPITAL BAYLOR PLANO			1	100%	1
UNKN			1	100%	1
UNITED MEMORIAL MEDICAL CENTER			1	100%	1
CAREWELL URGENT CARE FITCHBURG			1	100%	1

Data through Sep 21, 2020 verified as of Sep 22, 2020 at 09:25 AM

Data in this report are provisional and subject to change.

Reporting lab	Inconclusive	Negative	Positive	Percent positive	Total
UPMC NORTHWEST HOSPITAL			1	100%	1
UNITED LABORATORY SERVICE			1	100%	1
TITUSVILLE FAMILY PRACTICE			1	100%	1
TIEHH BIOTERRORISM RESPONSE LAB			1	100%	1
UNITED CLINICAL LABORATORIES			1	100%	1
TRUMAN MEDICAL CENTER - HOSPITAL HILL			1	100%	1
JEFFERSON WASHINGTON TOWNSHIP HOSPITAL		1			1
CORTLAND REGIONAL MEDICAL CENTER		1			1
LABCORP - JACKSONVILLE			1	100%	1
DOCS URGENT CARE			1	100%	1
PEACEHEALTH LABORATORIES			1	100%	1
PEDIATRIC CARE CENTER- JACKSONVILLE BEACH			1	100%	1
DALLAS MEDICAL CENTER			1	100%	1
CVS PHARMACY INC DBA CVS PHARMACY #10227		1			1
IGENEX INC		1			1
LabCorp L#09258090 M#09258105			1	100%	1
EH FARGO HOSPITAL LABORATORY			1	100%	1
OHIO DEPARTMENT OF HEALTH			1	100%	1
MARION COUNTY HEALTH DEPARTMENT			1	100%	1
ERDOX		1			1
OMNICARE PHARMACY OF TEXAS 1, LP		1			1
PARAMOUNT URGENT CARE - WINDERMERE			1	100%	1
PARKWAY REGIONAL MEDICAL CENTER LAB			1	100%	1
LAKE LURE HEALTH CENTER			1	100%	1
LAFAYETTE NURSING AND REHAB			1	100%	1
PORT SAINT JOHN FAMILY PRACTICE			1	100%	1
BAPTIST HEALTH MEDICAL PLAZA AT CORAL SPRINGS		1			1
FLORIDA DEPARTMENT OF HEALTH PALM BEACH COUNTY			1	100%	1
DELAWARE DIAGNOSTICS LABS			1	100%	1
FLORIDA HOSPITAL LAB			1	100%	1
ELMHURST MEMORIAL HOSPITAL			1	100%	1
STARR COUNTY MEMORIAL HOSPITAL			1	100%	1
CVS/PHARMACY #12000		1			1
FLORIDA CANCER SPECIALISTS AND RESEARCH			1	100%	1
FIRST QUALITY LABORATORY			1	100%	1
BAPTIST ER TOWN CTR			1	100%	1
POUDRE VALLEY HOSPITAL			1	100%	1
GIFFORD MEMORIAL HOSPITAL		1			1
DOCTOR'S WALK-IN CLINIC / QUEST DIAGNOSTICS			1	100%	1
DOCTOR'S IN-HOUSE LAB/COMMUNITY HEALTH CENTERS OF PINELLAS - JOHNNIE R			1	100%	1
AFTER HOURS PEDIATRICS			1	100%	1
AZALEA HEALTH			1	100%	1
EAST FL CORE LAB			1	100%	1
ALLIANCE FOR MULTISPECIALTY RESEARCH		1			1
ESOTERIX GENETIC LABORATORIES		1			1
EXCEL URGENT CARE OF NJ			1	100%	1

Data through Sep 21, 2020 verified as of Sep 22, 2020 at 09:25 AM

Data in this report are provisional and subject to change.

Reporting lab	Inconclusive	Negative	Positive	Percent positive	Total
PERDIDO URGENT CARE			1	100%	1
PEDIATRIC HEALTHCARE ALLIANCE			1	100%	1
PINNACLE DIALYSIS		1			1
PHYSICIANS REGIONAL WALK-IN		1			1
BAPTIST HEALTH LEXINGTON			1	100%	1
NOVANT HEALTH PRESBYTERIAN			1	100%	1
Masonic Medical Research Institute			1	100%	1
BAYONET POINT HOSPITAL LAB			1	100%	1
ORANGE COUNTY HEALTH DEPT			1	100%	1
PRISMA HEALTH TUOMEY LABORATORY			1	100%	1
LABCORP - LADY LAKE			1	100%	1
LAWRENCE GENERAL HOSPITAL			1	100%	1
ADVANCED URGENT CARE LLC			1	100%	1
SANTA MONICA CA-UCLA MC			1	100%	1
LARGO MEDICAL CENTER INDIAN ROCKS			1	100%	1
ALABAMA REFERENCE LAB			1	100%	1
LEGACY ER & URGENT CARE - FRISCO WEST			1	100%	1
LABORATORY CORPORATION OF AMER			1	100%	1
QUEST - HOUSTON LAB			1	100%	1
NORTH RIVER FAMILY HEALTH CENTER			1	100%	1
GLOBAL CENTRAL LABS AT PPD		1			1
CHATSWORTH ASSISTED LIVING COMMUNITY AT PGA NATIONAL			1	100%	1
HEALTHLINK DIAGNOSTIC LABORATORIES INC		1			1
HEALTH NETWORK LABORATORIES		1			1
MEDSTAR HEALTH URGENT CARE			1	100%	1
MC DIAGNOSTIC OF CONNECTICUT PC #459		1			1
CLINICAL LABORATORY DEPARTMENT			1	100%	1
MEDONE URGENT CARE			1	100%	1
CLEVELAND TENNESSEE HOSPITAL COMPANY		1			1
HILLVIEW LABORATORY			1	100%	1
BRISTOL REGINAL MEDICAL CENTER			1	100%	1
MEDICAL ASSOCIATES OF CARTER		1			1
BIODORON LABORATORIES			1	100%	1
NORTH CAROLINA STATE LABORATORY OF PUBLIC HEALTH, SPECTRUM LAB NETWORK			1	100%	1
NEW YORK CITY DEPARTMENT OF HEALTH			1	100%	1
MORTON PLANT			1	100%	1
CENTRAL FLORIDA PEDIATRICS			1	100%	1
CENTRA CARE DR. PHILLIPS			1	100%	1
CENTRAL DUPAGE HOSPITAL			1	100%	1
Total	41,092	6,282,680	885,350	12%	7,209,122