

District Rezoning Listening Forum

AUGUST 25, 2021 @ BTMS - 6:30PM

AUGUST 26, 2021 @ ITMS - 6:30PM

Contacts



The following people served on the rezoning committee:

Cathy Mittelstadt - Superintendent Bobby Bossardet - Assistant Superintendent

Martha von Mering - Director of ESE Dave Freeman - Director of Plant Services

Paul Peacock - Chief of Operations Patty Bott - Coordinator of Planning & Intergovernmental Relations

Ryan Deising - Chief of Technology & Innovation Jason Wheeler - Community Information Specialist

Marquez Jackson - Director of Student Services Tammy Yorke - Coordinator of Federal Programs

Don Rowls -Director of Transportation Chris Stefancik - Coordinator of Assessment/Accountability

Actions taken by the Board



The Flagler School Board approved moving 6th grade to the middle schools on 4/20/21 effective the 2022/2023 School year

This decision was based upon the following information:

- Our student population is growing
- The current K-6 and High schools are over capacity, and there is available capacity at the Middle School level

Where we are, K-5



Current (Enrollment)

5-Year Projected(Residing)

			<u> </u>	
School	Student Count	% Capacity	School	Student Count
BTES (K-5)	1,165	75%	BTES (K-5)	1,336
BES (K-5)	985	62%	BES (K-5)	1,606
OKES (K-5)	1,010	78%	OKES (K-5)	1,497
RES (K-5)	878	59%	RES (K-5)	1,073
WES (K-5)	810	77%	WES (K-5)	767
BTMS (6-8)	1,652	112%	BTMS (6-8)	2,269
ITMS (6-8)	1,348	84%	ITMS (6-8)	1,428
FPC (9-12)	2,797	110%	FPC (9-12)	3,977
MHS (9-12)	1,797	80%	MHS (9-12)	2,123

Current Elementary is K-6 but will be moved to K-5 2022/2023.

Enrollment numbers are current enrollment as of 8-16-21 placed in the K-5 model

The Need to Rezone



Current school boundaries are insufficient for our growth

With the proposed plan, Flagler Schools can:

- Minimize student travel time.
- Align school demographics to the county.
- Maximize school facility usage.
- Increase resource allocation efficiency.
- Increase fiscal responsibility.

Proposed Zoning Considerations

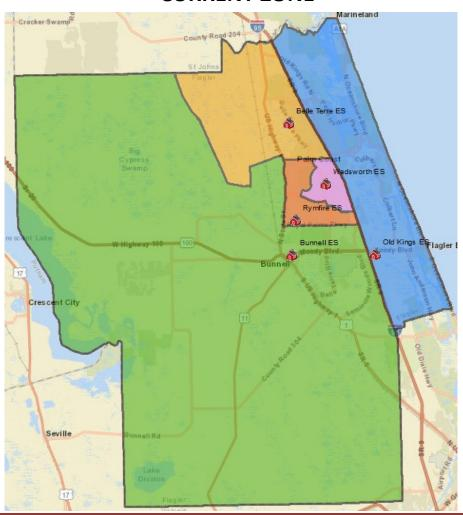


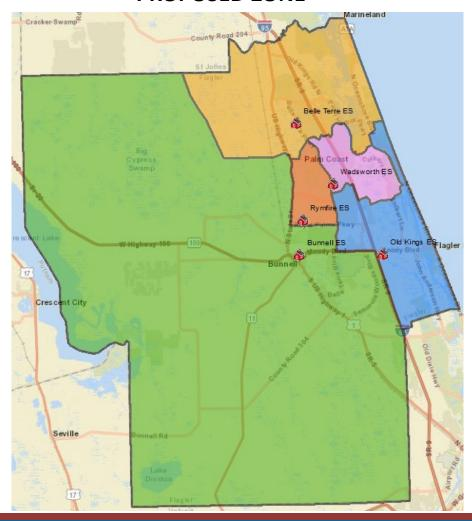
- Main arteries
- Water ways
- Bus routing & student ride time
- Neighborhood outlines
- Student/County demographics

Maps – Proposed Elementary



CURRENT ZONE

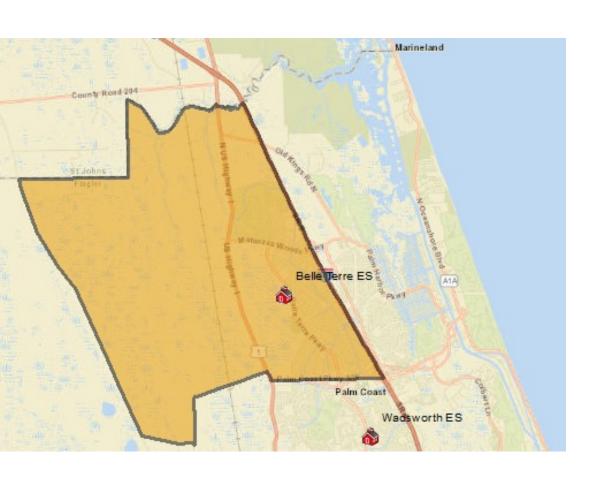




Maps – Belle Terre Elementary



CURRENT ZONE

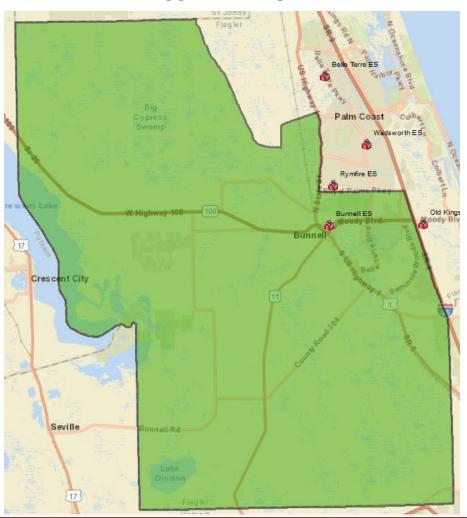


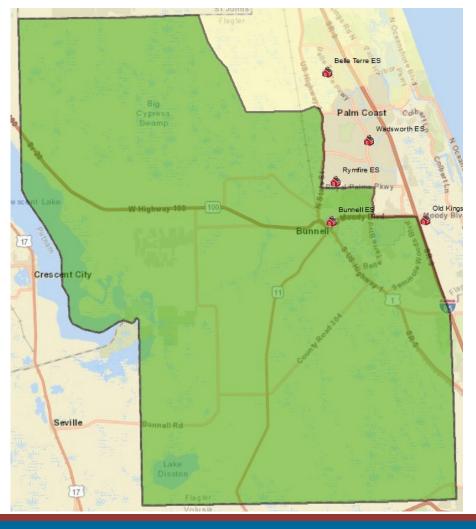


Maps – Bunnell Elementary



CURRENT ZONE





Maps – Old Kings Elementary



CURRENT ZONE

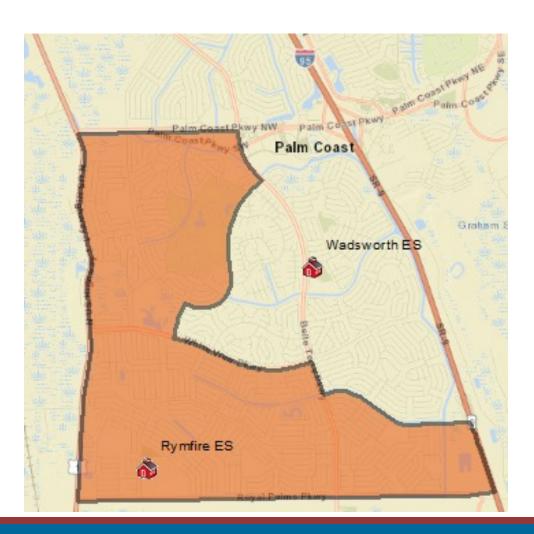


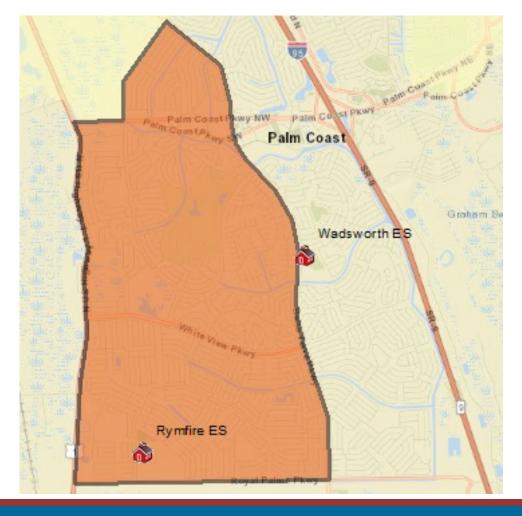


Maps – Rymfire Elementary



CURRENT ZONE

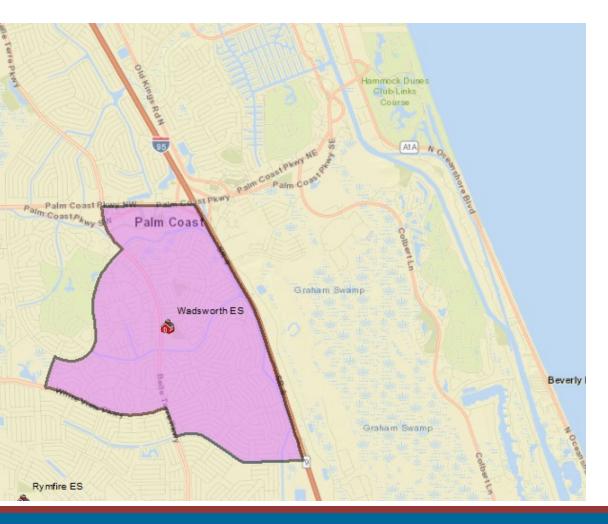


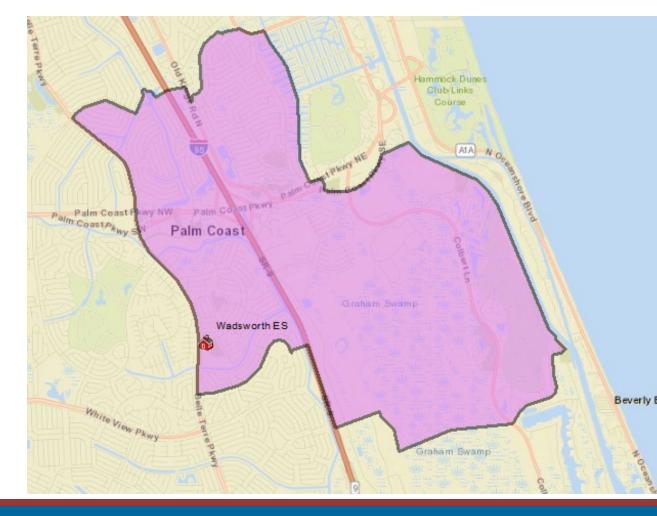


Maps – Wadsworth Elementary



CURRENT ZONE

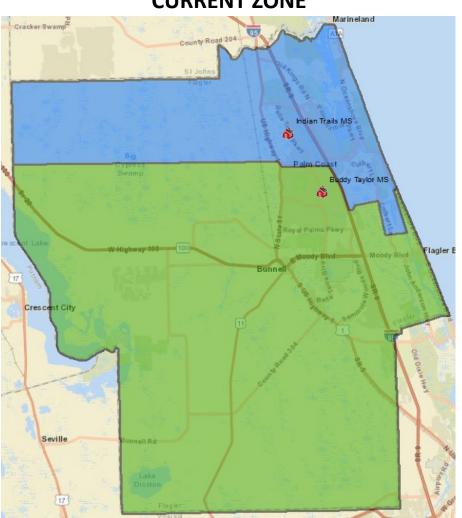


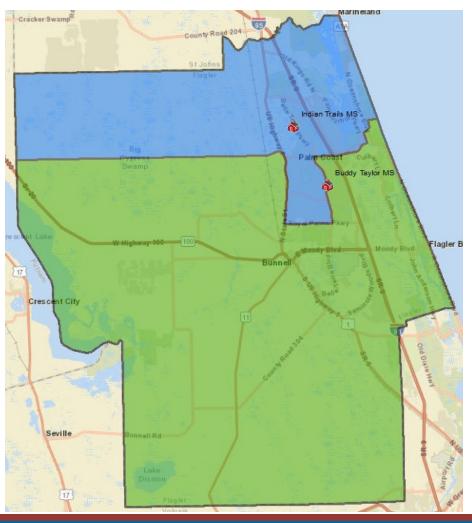


Maps – Middle School



CURRENT ZONE

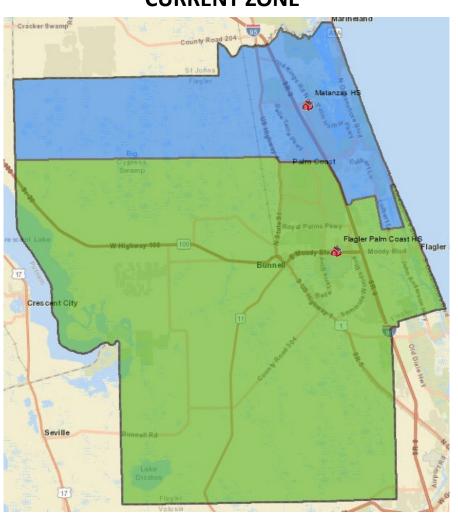


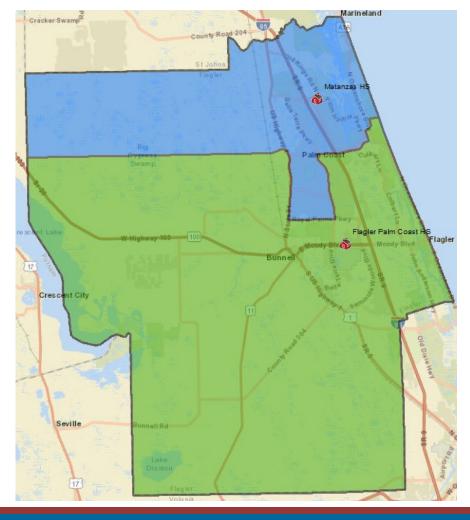


Maps – High School



CURRENT ZONE





Elementary Demographics

SWD – Students with Disabilities FRL – Free & Reduced Lunch ELL – English Language Learner

	Subgroup Percentages				Racial Percentages		
School	SWD	FRL	ELL	В	Н	w	О
BES - 2018/19	19.3	71.1	3.6	19.6	4.8	64.5	11.2
BES - 2022/23	14.6	70.9	2.7	14.0	5.6	70.0	10.4
Difference	-4.7	-0.2	-1.0	-5.6	0.8	5.6	-0.8
BTES - 2018/19	13.7	52.9	3.5	11.2	8.5	59.7	20.6
BTES - 2022/23	12.4	51.2	3.2	9.9	7.9	63.9	18.3
Difference	-1.4	-1.7	-0.2	-1.4	-0.6	4.2	-2.3
OKES - 2018/19	9.2	45.4	4.1	3.7	7.7	78.6	10.1
OKES - 2022/23	12.6	59.2	5.8	15.2	11.5	59.2	14.1
Difference	3.5	13.8	1.8	11.5	3.9	-19.4	4.0
RES - 2018/19	16.6	67.1	9.5	19.7	16.3	46.8	17.3
RES - 2022/23	14.4	62.8	6.5	18.4	13.7	51.1	16.8
Difference	-2.3	-4.3	-3.1	-1.2	-2.6	4.3	-0.5
WES - 2018/19	13.6	63.5	7.9	16.7	17.8	52.6	12.9
WES - 2022/23	11.4	62.3	6.8	12.2	14.0	61.6	12.2
Difference	-2.2	-1.2	-1.1	-4.5	-3.8	9.0	-0.7



Middle & High School Demographics

SWD – Students with Disabilities FRL – Free & Reduced Lunch ELL – English Language Learner

	Subgroup Percentages			Racial Percentages			
School	SWD	FRL	ELL	В	н	w	О
BTMS - 2018/19	18.9	63.6	5.5	18.8	13.1	56.1	12.1
BTMS - 2022/23	17.2	63.2	6.3	15.3	11.2	63.2	10.3
Difference	-1.7	-0.4	0.8	-3.5	-1.8	7.1	-1.8
ITMS - 2018/19	14.9	48.1	4.4	10.1	16.3	61.6	12.0
ITMS - 2022/23	13.9	55.7	4.5	13.6	15.8	57.4	13.3
Difference	-1.0	7.6	0.1	3.5	-0.5	-4.3	1.2
FPC - 2018/19	10.6	50.7	2.6	16.4	12.8	59.9	10.9
FPC - 2022/23	12.6	49.3	2.7	16.0	11.2	62.2	10.6
Difference	2.0	-1.4	0.1	-0.4	-1.6	2.2	-0.3
MHS - 2018/19	13.5	45.0	3.2	11.4	12.3	64.4	11.8
MHS - 2022/23	11.2	46.9	2.9	13.6	13.9	61.0	11.5
Difference	-2.3	1.9	-0.3	2.1	1.6	-3.4	-0.3



School Choice and Other Policies



School Choice is currently available if a school is below 90% capacity.

Next Steps for Staff:

- Update standard operating procedures for School Choice
- Establish grandfather guidelines for current students

Communication of the Proposal



Public Rezoning Listening Forums

- Buddy Taylor Middle School on August 25 at 6:30 p.m.
- Indian Trails Middle School on August 26 at 6:30 p.m.

Websites and Social Media

- Website for address checking based upon zoning proposal
- Information on individual school websites
- Let's Talk app integration
- Automated calls to families

Timeline



August 17, 2021 – School Board information workshop 1:00 pm

August 25, 2021 – District Rezoning Listening Forum @ BTMS - 6:30pm

August 26, 2021 – District Rezoning Listening Forum @ ITMS – 6:30pm

School Board Information workshops:

- September 21, 2021 @ 1:00pm
- October 19, 2021 @ 1:00pm
- November 16, 2021 @ 1:00pm
- December 21, 2021 @ 6:00pm Submit final plan to School Board for adoption
- August 2022 New school boundaries in effect

Public Input For Rezoning Proposal

